PLANNING NOTES (SOFT LANDSCAPE):

1. SOILS: Subgrade / subsoil to be prepared in accordance with BS 8601 and BS 4428 and scarified or ripped to 300mm depth prior to spreading topsoil to alleviate compaction and promote drainage. Imported and as saved topsoil to be in accordance with BS3882: 2015 'Multipurpose Grade' with minimum soil organic matter contents 1% greater than the minima value (or as approved). Imported topsoil (and 'as saved' if requested) is to be laboratory tested to BS3882: 2015 and ameliorated as required to meet the required characteristics as detailed within Table 1 of BS3882: 2015 specification. Grass areas to be a minimum depth of 150mm and Shrub beds 300mm depth. Any weed / grass growth to be sprayed out with appropriate herbicide at least 10 days prior to cultivation. Incorporate proprietary non peat compost to BSI PAS 100 to 50mm depth evenly worked into soil.

LEGEND: SOFT LANDSCAPING

planting with specimen shrubs.

planting with specimen shrubs.

planting as detailed.

planting mix as detailed.

years growth.

facilitate development.

tree survey recommendations.

development.

by 75% with:

Native Shrub Mix

11 No. Corylus avellana (*) 20%

11 No. Ilex aquifolium (*) 3L 20%

11 No. Prunus spinosa (*) 20%

11 No. Sambucus nigra (*) 20%

11 No. Crataegus monogyna (*) 20%

Native Shrub Mix

stem, to be maintained tightly clipped.

spread illustrated at 25 years growth.

GROUND COVER: deciduous shrub ground cover

GROUND COVER: evergreen shrub ground cover

GROUND COVER: ornamental grass ground cover

GROUND COVER: coniferous ground cover planting as

DECIDUOUS NATIVE HEDGE: shrub hedge as detailed.

NATIVE SHRUB / SCRUB PLANTING: native shrub

PLEACHED TREE PLANTING: 2x2m panel on 2m clear

TREE PLANTING: deciduous tree planting. Tree Canopy

TREE PLANTING: mature tree spread illustrated at 50+

EXISTING HEDGE / VEGETATION: dead plants and

bramble to be removed & gapped up with native species.

EXISTING HEDGE / VEGETATION: to be removed to

EXISTING TREES: to be retained in accordance with BS

EXISTING TREES: to be removed in accordance with

EXISTING TREES: to be removed / cut back to facilitate

Existing northern boundary under-storey planting: dead / dying and sparse

plantings to be removed and gapped up

23 No. Crataegus monogyna (*) 20%

23 No. Ilex aquifolium (*) 3L 20%

23 No. Corvlus avellana (*) 20%

23 No. Prunus spinosa (*) 20%

23 No. Sambucus nigra (*) 20%

5837 'Trees in relation to Construction' 2012.

- 2. N.B Proposed services (electric, water, gas etc) in landscape areas should be installed as a minimum below the required topsoil depths and clearly identified in accordance with service / utility requirements.
- 3. BUILDING FOUNDATION DESIGN: All landscape proposals are to be referred to by the structural engineer during foundation design.
- 4. PROPOSED PLANTING: Should planting be required outside of the planting season (October - March) any bare root or rootballed stock specified is to be replaced with containerised stock to an appropriate or similar specification to the approval of the landscape architect prior to ordering.
- 5. EXISTING TREES: Where trees are to be retained they should be subject to a full arboricultural inspection to assess condition and safety. Retained trees shall be protected from damage by erection of 2.3m weldmesh fencing on a scaffold framework in accordance BS 5837:2012 Figure 2. These barriers shall be maintained in position and in good condition until works are complete. Fencing to be located in accordance with Table D.1 at a radius of 12 times the stem diameter (single stem trees) or based on the combined stem diameter for multistem trees (trees with more than one stem arising below 1.5m above ground level) refer to Clause 4.6. Further precautions are to be taken as detailed within BS 5837:2012 6.2.4.
- 6. TREE SURGERY / REMOVAL: Tree surgery and tree removal to be carried out by an Arboricultural Association approved Tree surgeon in accordance with BS 3998:2010. Arisings to be removed to a licensed tip.
- 7. TREE PLANTING: All trees to be in accordance with BS 3936, BS8545 and The National Plant Specification – 'Rootballed Trees' recommendations. Trees to be planted in accordance with BS 4428:1989, double staked (10-12cm - 14-16cm girth trees) or triple staked (16-18cm - 18-20cm girth trees) tied and braced with flexible webbing loops/belts and spacer collars/sleeves (NB not with a timber cross bar) in prepared pits. Semi mature trees to be underground guyed and securely anchored using Platipus Tree System. Tree pits in open field / un-compacted ground conditions or shrub beds to be 1000mm x 1000mm (at least 75mm greater than that of the root system) with pit depth to be based on the planting depth of the tree (distance from root flare to underside of rootball) in accordance with BS 8545:2012. Topsoils and subsoils to be excavated and stored separately for reuse. Tree pit to be backfilled with stored subsoil and topsoil at depths to replicate the existing soil horizons. Topsoil to be mixed enriched with 40L of peat free tree planting compost, incorporating 'Rootgrow' professional mycorrhizal fungi granules (RGPro as supplied by Empathy) and Sierrablen N Mag Pre-planter Fertiliser in accordance with manufacturers recommendations. Root balls to be encircled by Root Rain Metro or similar irrigation pipe. Well water after planting. The base of trees to planted in grass areas are to be covered with 75mm amenity grade bark mulch such as Melcourt 'Amenity' Bark Mulch (or similar approved by the landscape architect) to 1.0 metre diameter and kept weed free.

In confined urban areas i.e car parks & housing estates where trees are to be planted in heavily compacted ground, Small tree pits (Mature canopy 3m) should have a minimum of 4.24m3, Medium tree pits (Mature Canopy 5m) should have a minimum of 11.8m3, Large tree pits (Mature canopy 8m) should have a minimum of 24m3 (or to latest GreenBlue Urban Topsopil Volume Guidelines). Tree pits are to be excavated to achieve the above uncompacted growing volume with pits without cells being approximately 2.5m x 2.5m backfilled with excavated subsoil and topsoil (as described above) mixed with 160L of peat free tree planting compost. Where groups of trees or avenues are planted the pits are to be combined to achieve the required growing volume. Tree pits in poorly draining soils are to be positively drained, connecting into the surface water drainage system to engineers details.

Generally all trees are to be planted as shown ensuring a minimum of 5 metres from buildings and 3 metres from drainage or services. Suitable foundations are to be provided to accommodate proposed tree planting and retained trees in accordance with the NHBC Standards. The NHBC radii are illustrated as a guide only; based on an assumed medium soil type and minimum foundation depths and should not be relied upon for construction purposes. In locations close to footpaths and roadways linear root barriers Greenblue Urban, ReRoot or similar are to be installed in accordance with manufacturers instructions. Where proposed tree locations conflict with services, trees are to be relocated in accordance with the appropriate utilities guidance notes subject to client / local authority approval. Proprietary root barrier Greenblue Urban, ReRoot or similar to be installed in accordance with manufacturers instructions where relocation is not considered appropriate.

8. SHRUB & HERBACEOUS PLANTING: plants to be in accordance with BS 3936 and handled in accordance with CPSE guidelines and planted in accordance with BS 4428. Nursery stock supplier to be approved by the Landscape Architect. All shrubs to have a minimum of three breaks, except Hedera with a minimum of two. Well water plants immediately after planting and prior to spreading of slate chippings. Planting areas to be covered with 50mm depth slate chippings mulch such as Melcourt 'Blue Slate 40mm' (or similar approved by the landscape architect) laid onto geotextile membrane detailed below and kept weed free.

9. NATIVE HEDGE PLANTING: plants to be in accordance with BS 3936 and handled in accordance with the NPS 'Handling & Establishment' guidelines and planted in accordance with BS 4428:1989. Hedge plants to be pit planted in double staggered rows 350mm apart at 450mm centres (or as scheduled) with the growing tip (top 100mm) of the hedge plant removed to encourage spreading growth. Bare root transplants to be root dipped with 'Broadleaf Root Dip' with 'Rootgrow' mycorrhizal fungi granules (RGPro as supplied by Empathy) and Sierrablen N Mag Pre-planter Fertiliser sprinkled evenly into prepared planting pit in accordance with manufacturers recommendations prior to planting. In mixed species hedges; shrub species to be planted randomly throughout the length of hedge. Well water plants immediately after planting and prior to spreading of mulch. Planted areas to be covered with 75mm depth bark mulch and kept weed free. Where necessary plants to be protected from rabbits with rabbit fence and / or individual rabbit mesh guards securely staked. Unless otherwise indicated on the drawing it is assumed that all hedges are to be maintained at a maximum height of 1.5m for the purposes of the NHBC guidelines.

10. NATIVE SHRUB PLANTING: plants to be in accordance with BS 3936 and planted in accordance with BS 4428:1989. Transplants to be pit planted at 1 metre centres (or as scheduled) in random groupings of 3-5 and 7-10 shrub species depending on numbers of plants. Bare root transplants to be root dipped with 'Broadleaf Root Dip' with 'Rootgrow' mycorrhizal fungi granules (RGPro as supplied by Empathy) and Sierrablen N Mag Pre-planter Fertiliser sprinkled evenly into prepared planting pit in accordance with manufacturers recommendations prior to planting. Well water plants immediately after planting and prior to spreading of mulch. Planting areas to be covered with 75mm depth amenity grade bark mulch such as Melcourt 'Ornamental Bark Mulch' (or similar approved by the landscape architect) and kept weed free; on slopes greater than 1:3 a biodegradable geotextile i.e Ecomatt Weed Control Fabric to be laid and securely pegged in place. Plants to be protected from rabbits, with rabbit fence and / or individual mesh tree guards securely fixed to timber stake(s).

11. WEED CONTROL: Geotextile membrane (to be Terram 'WeedGuard' or similar approved) laid on top of prepared topsoil (refer to item 1.0) covering all planted areas with a minimum overlap of 200mm between sheets. Cut a cross and pin back the membrane for each individual plant location and dig out the soil below the cut large enough to accept the root ball. Well water plants immediately after planting and prior to spreading of mulch. Shrub areas to be covered with slate chippings as above and kept weed free.

12. WEED CONTROL ON STEEP SLOPES: proposed planting areas steeper than 1:3 (33%) gradient are to be designed appropriately by a suitably qualified engineer to ensure slope stability. Where appropriate bark mulch and geotextile membranes are to be replaced with proprietary mulch matting such as Greenfix 2.4m wide mulch rolls or similar.

13. GRAVEL: Gravel areas to be ornamental gravel, from local source 10-20mm, laid on geotextile membrane to a depth of 50-75mm.

14. MAINTENANCE: To be carried out at approximately monthly intervals to include the

- a. Eradicate weeds by hand or appropriate chemical means.
- b. Cut out dead or / and damaged stock or branches, prune as required.
- c. Ensure all shrubs and trees are firmed in, securely staked and tied. d. Collect litter, sweep and tidy site.

to be used to determine soil saturation to full depth of root ball.

- e. Apply suitable non-residual pesticides, fungicides, fertilisers and water as required. f. Carry out grass mowing to turf when attained 100mm, cut to 35mm (50mm for
- g. All hedges to plot frontages be maintained at a max height of 1.0m. Hedges and shrub planting within visibility splays to be maintained in accordance with current highways design guidelines.

15. WATERING: all plant material to be watered in dry periods until established during April through to September with a fine rose until the water penetrates the topsoil to at least 5cm depth and achieves field capacity. Frequency of watering regime to de determined by weather conditions, soil conditions and underlying geology, all plant beds to be watered to ensure soil is consistently moist to promote successful establishment. As a guide only it is suggested that during hot, dry periods, plants are to be watered every six to ten days. For individual trees it is suggested that 18 watering visits per year are carried out commencing late March (prior to budburst) and utilising a minimum of 50 litres of water per tree. Soil probe

PLANNING NOTES (PRUNING):

1. PRUNING: to be carried out in accordance with BS 7370 Part 4, ensuring site operatives are fully trained. Recommendations are based on general pruning required to maintain plant health and vigor. Broad pruning principles are classified as follows within the plant schedule, refer to RHS Pruning Groups and species information for further details (https://www.rhs.org.uk/advice/profile?pid=954).

2. PRUNING CODES: the following codes have been applied to individual species within the plant

- PG 1 Light Pruning PG 2 Early-Flowering Shrubs
- PG 8 Early Flowering Evergreen Shrubs PG 9 Late Flowering Evergreen Shrubs PG 10Evergreen Shrubs

PG 11 Vigorous Climbers

PG 13Wall Trained Shrubs

- PG 3 Basal Shooting Shrubs PG 4 Summer Flowering Shrubs
- PG 5 Winter / Early Spring Flowering Shrubs PG 6 Summer / Autumn Flowering Shrubs
- PG 7 Pruning for Stems and Foliage
- PG C1 Clematis Pruning Group PG C2 Clematis Pruning Group PG N Pruning Generally Not Required PG F Fruit Tree Pruning (specific to species)

Existing eastern boundary under-storey

planting: dead / dying and/sparse

plantings to be removed and gapped up

12 No. Crataegus monogyna (*) 20%

12 No. Corvius avellana (*) 20%

12 No. llex aquifolium (*) 3L 20%

12 No. Prunus spinosa (*) 20% 12 No. Sambucus nigra (*) 20%

by 35% with:

No. Leucothoe 'Şcarletta' 3L

-3 Nø. Liriodendron tulipifera 14-16cm

31 No. Leanothus 'Blue Mound' 3L

-46 No. Vinca major 'Variegata' 2L ─30 No. Weigela florida 'Foliis Purpureis 3L

−27 No. Viburnum davidii 5-7.5L

21 No. Corylus avellana (*) 20%

21 No. Prunus spinosa (*) 20% 21 No. Sambucus nigra (*) 20%

21 No. Crataegus monogyna (*) 20% 21 No. Ilex aquifolium (*) 3L 20%

Native Shrub Mix

PG BC Bamboo Cultivation PG HB Herbaceous (specific to species) PG GR Grasses (specific to species) (Roses) Specific Requirements for Roses

PG 12Moderately Vigorous Climbers

Plant Schedule

Total :4 -

Tree Planting (Standard)

Species Name Specification Carpinus betulus 'Frans Fontaine' 3x :Extra Heavy Standard :Clear Stem 175-200 :5 brks :RB :PG 1 14-16cm 400-450cm Counted Liriodendron tulipifera 3x :Extra Heavy Standard :Clear Stem 175-200 :5 brks :RB :PG 1 14-16cm 400-450cm Counted

Tree Planting (Fruit / Orchard)

Species Name | Specification Malus 'Evereste' | 4x :Pleached 2m square panel 4/6 tiers neatly clipped : Semi-Mature :Clear Stem min 200 :RB :PG 1 | 20-25cm | 400-450cm | Counted Total :3 -

Native Hedgerows

Species Name Girth Diameter Height | Pot Size Density 0.3Ctr Double Staggered at 0.35m offset 18.81m Crataegus monogyna (*) 1+2 :Transplant :BR :PG 80-100cm Total :126 -Total:18.81m

Native Shrub Planting

No.	Species Name	Specification	Diameter	Height	Pot Size	Density	Area
67 -	Corylus avellana (*)	Branches: 1+2:3 brks:BR:PG7		60-80cm		1Ctr	66.21m ²
67 -	Crataegus monogyna (*)	1+1 :Transplant :B :PG 1		60-80cm		1Ctr	66.21m²
67 -	llex aquifolium (*)	Leader With Laterals :PG 1		60-80cm	3L	1Ctr	66.21m²
67 -	Prunus spinosa (*)	1+1 :Branched :2 brks :B :PG 1		60-80cm		1Ctr	66.21m²
67 -	Sambucus nigra (*)	1+0 :Branched :2 brks :B :PG 1		40-60cm		1Ctr	66.21m²

Total :1522 -

Ornamental	Planting						
No.	Species Name	Specification	Diameter	Height	Pot Size	Density	Area
108 -	Brachyglottis 'Sunshine'	Branched :4 brks :C :PG 8		30-40cm	3L	3/m²	35.01m ²
48 -	Carex elata 'Aurea'	Full Pot :PG GR			2L	4/m²	11.96m²
44 -	Carex pendula	Full Pot :PG GR			2L	3/m²	14.3m²
56 -	Ceanothus 'Blue Mound'	Branched :5 brks :C :PG 8	30-40cm		3L	3/m²	18.33m²
62 -	Cotoneaster salicifolius 'Gnom'	Branched: 3 brks: PG 8 / PG 13	30-40cm		2L	3/m²	20.32m ²
82 -	Euonymus fortunei 'Emerald 'n' Gold'	Bushy:7 brks:C:PG8	20-30cm	20-30cm	3L	3/m²	27.06m ²
85 -	Festuca glauca 'Elijah Blue'	Full Pot :PG GR			2L	7/m²	12.06m²
39 -	Hebe 'Frozen Flame'	Bushy :5 brks :C :PG 9		30-40cm	3L	3/m²	12.86m²
94 -	Hypericum x moserianum	Bushy:7 brks:C:PG8		30-40cm	3L	4/m²	23.27m²
22 -	Juniperus squamata 'Blue Carpet'	Branched :C :PG N	30-40		3L	3/m²	7.29m²
159 -	Leucothoe 'Scarletta'	Bushy:3 brks:C:PG1		30-40cm	3L	3/m²	51.66m²
31 -	Lonicera nitida 'Baggesen's Gold' (*)	Bushy :5 brks :C :PG 2	30-40cm		5L	3/m²	10.25m²
57 -	Lonicera nitida 'Lemon Beauty'	Bushy:3 brks:C:PG2	30-40cm		2L	3/m²	18.58m²
96 -	Mahonia japonica	Leader With Laterals :C :PG 8		30-40cm	3L	3/m²	31.55m²
13 -	Pittosporum tenuifolium 'Tom Thumb'	Bushy:3 brks:C:PG1		15-20cm	3L	3/m²	4.18m²
12 -	Potentilla fruticosa 'Red Ace'	Bushy :4 brks :C :PG 10	20-30cm		3L	3/m²	3.97m ²
85 -	Skimmia japonica 'Rubella'	Bushy :4 brks :C :PG 8		30-40cm	5L	3/m²	27.82m²
137 -	Viburnum davidii	Bushy :4 brks :C :PG 1		30-40cm	5-7.5L	3/m²	45.3m²
38 -	Viburnum opulus 'Compactum'	Bushy :4 brks :C :PG 8		30-40cm	3L	3/m²	12.59m²
168 -	Vinca major 'Variegata'	Several shoots :3 brks :C :PG 6	30-40cm		2L	5/m²	33.36m²
86 -	Weigela florida 'Foliis Purpureis'	Branched :4 brks :C :PG 2		40-60cm	3L	3/m²	28.21m²
						•	=

reproduced without written permission from Bea Landscape Design Ltd. No liability will be accepted for amendments made by others. This drawing is to be read in conjunction with the landscape specification and other relevant drawings. Contains Ordnance Survey Data © Crown Copyright and Database Right 2024. © Crown Copyright. All rights reserved 100018739.

This drawing and the design it depicts are copyright and may not be copied or

Refer any query to office of origination. rev date: amendments: P01 07/05/24 First issue

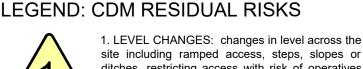
P03 07/11/24 To co-ord with revised layout & inclusion

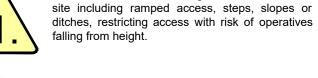
of pleached fruit trees to site frontage DP

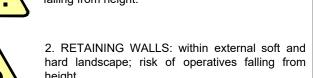
P02 20/06/24 Based on TVIA conclusions

P04 14/01/25 To co-ord with revised layout

cdm 2015; designers residual risk information

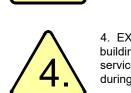









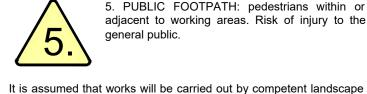
park, road and pavement within or adjacent to working areas, risk of collision with operatives, risk of harm to pedestrians.



4. EXISTING SERVICES: proximity of adjacent buildings and associated buried / overhead live services i.e electricity or gas. Risk to operatives during excavations or moving plant.



5. PUBLIC FOOTPATH: pedestrians within or adjacent to working areas. Risk of injury to the general public.



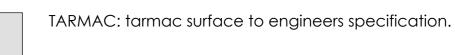
subcontractor working, where appropriate to a risk assessment and method statement approved by the Principal Contractor.




SURFACE TREATMENTS - HGV SPECIFICATION:



Total :449.93m²




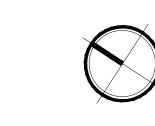


BOUNDARY TREATMENTS:

KNEE RAIL: 450mm high timber knee rail as detailed.

EXISTING BOUNDARY TREATMENT: to be retained







landscape design Ita

LIDL UK GmbH

project: Ickenham Road Ruislip

Detailed Landscape Proposals

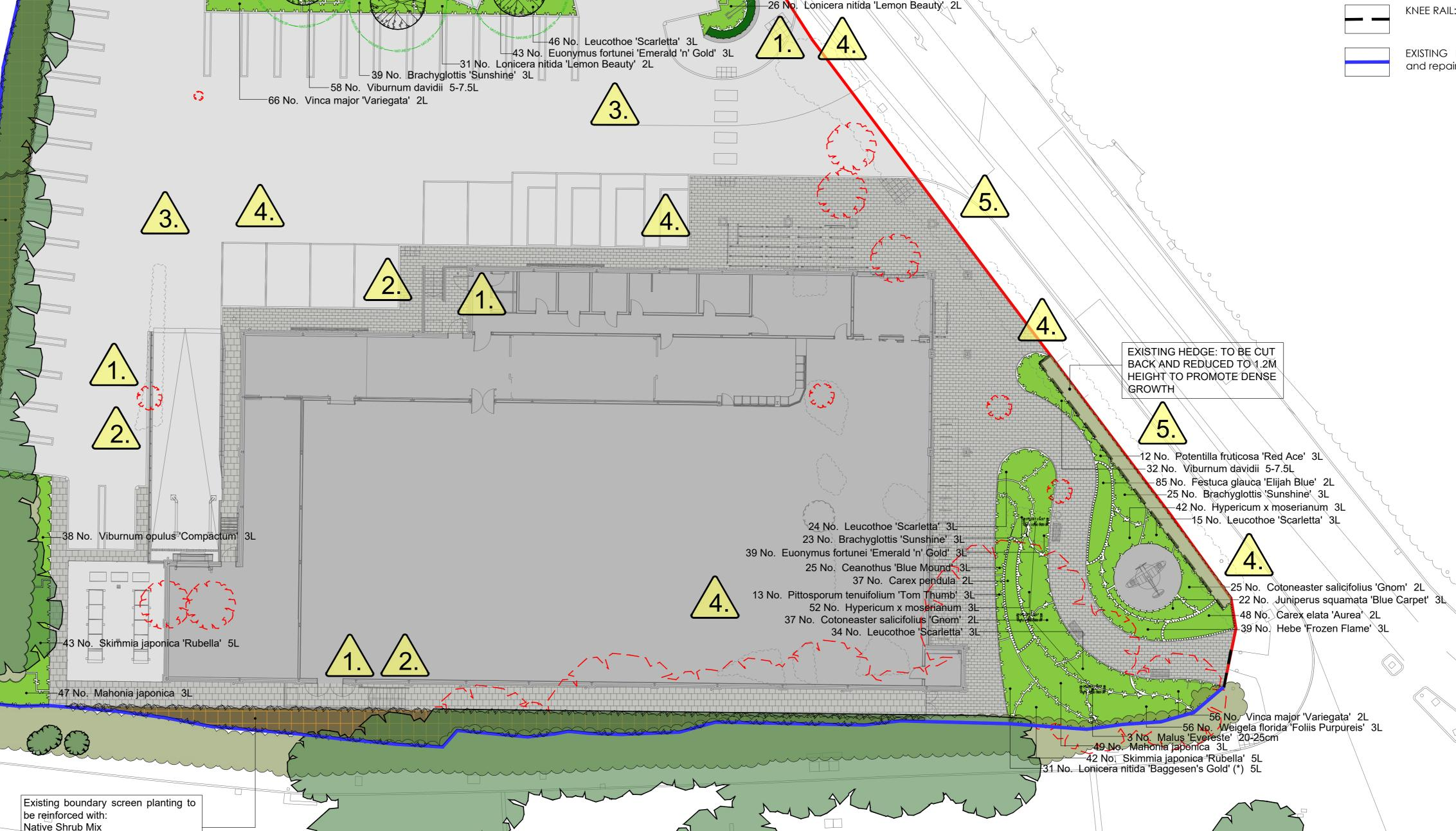
status: **PLANNING**

DP BEA-24-038-001 checked: scale@A0: revision: 1:200 TGW P04

Wolverhampton, WV3 9QB T: 01902 424 950 / 01902 425 001 E: info@bealandscape.co.uk

Bea Landscape Design Ltd

132A 'The Westlands', Compton Road,



[−]7 No. Carex pendula 2L

/2.\

20\No. Vibuknum davidii 5-7.5L

26 No. Crataegus monogyna (*)

🔼 No. Brachyglottis 'Sunshine' 3l

No. Carpinus betulus 'Frans Fontaine' 14-16cm