24 January 2020 lehillingdon240119.docx

Knight Frank 55 Baker Street London W1U 8AN

FAO: Sarah Hiscutt, Partner



Robinsons Surveyors Limited 86-90 Paul Street London EC2A 4NE

T: 020 7193 7800

www.robinsons-surveyors.com

Dear Sirs,

Former Master Brewer Hotel, Hillingdon - Daylight/Sunlight Assessment

We refer to the above site and our daylight & sunlight report dated 3 October 2019 (the 'Report').

We have received and note the comments within the Lambert Smith Hampton letter dated 23 December 2019 (the 'Letter'). We have responded to these comments, below. Where necessary, we have made reference to our report dated 3 December 2018, which accompanied the previous planning application (the 'Previous Application').

Window Transmittance and Surface Reflectance

The Letter references analysis using values attributable to materials defined in our Report. The Letter correctly highlights that other materials might be used, particularly when analysing neighbouring properties (as internal finishes will be unknown). However, when considering their own development, it is appropriate for the applicant to consider the use of a variety of materials provided they use corresponding transmission/reflectivity values. Furthermore, the BRE Guide specifically references using alternative finishes to improve light and therefore we trust this approach is accepted.

Daylight

As referenced in the Letter, para. 4.11 of the Report clearly details the reasoning for our approach. This approach has been accepted by the London Borough of Hillingdon and other London Boroughs on many previous occasions and this method was accepted in the Previous Application. The approach focuses on rooms that are considered too small to be considered habitable and suitable for daylight and sunlight analysis. Many London Boroughs reference this size as c 13 - 15 sq m, we have used 13 sq m¹.

In terms of our focus on ADF as opposed to DD, this is a conventional approach when considering internal daylight. This is because ADF analysis provides a qualitative result. NSC/DD does not provide a qualitative result however - it only shows where sky can be seen in a room (which can be an incredibly small amount - such as the volume of sky visible through a keyhole). It is for this reason, amongst others, that ADF is most suitable for use. This approach has been accepted by the London Borough of Hillingdon and other London Boroughs on previous occasions. This method was the accepted in the Previous Application also.

Experts in the Fields of Rights of Light, Daylight & Sunlight and Associated Services.

Robinsons Surveyors Limited. Registered in England No. 10257162. Registered office: 86-90 Paul Street, London EC2A 4NE

¹ 13 sq m was also used in the September 2019 Graphite Square Appeal APP/N5660/W/18/3211223

<u>robinsons</u>

Robinsons Surveyors Limited

Despite this, we have undertaken DD analysis to accompany the results provided in the Report, a copy is enclosed at Appendix A. As can be seen, 310 rooms fall short of the BRE Guide strict aspiration 80% (of room area). Out of these 224 are bedrooms - again, the BRE Guide states that daylight is less important to bedrooms. In dense urban environments, such as Hillingdon, the BRE Guide recommends the use of alternative targets. Alternative DD targets were provided in the Whitechapel Estate case². Using this target, it can be seen that just 21 living rooms and 65 bedrooms fall short. The majority of the shortfalls are at lower down the elevations (2nd and 3rd floor) to the central part of Building 4 where it faces the massing of Buildings 2 & 3. Whilst the BRE Guide states that daylight is less important to bedrooms, all rooms (including the bedrooms) can be seen to receive generally very good levels of daylight from a qualitative perspective, as evidence by the ADF analysis detailed within the Report.

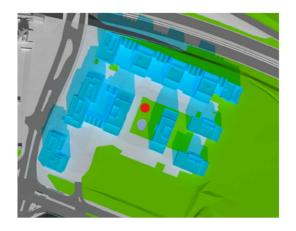
Sunlight

In accordance with the reporting format accepted in the Previous Application we have commented on window failures generally and have gone into more detail in terms of 'room' failures - with comment on the number of shortfalls etc. Our focus on room, rather than window shortfalls is because room results account for dual aspect nature of some rooms - providing a more realistic representation of the actual position. It is possible therefore that any difference between the Lambert Smith Hampton results and our own is down to this or because the model used differs from our own. It will be important to request this model so we can verify whether there are any shortfalls against our own.

The BRE Guide states that windows that face outside 90 degrees of due south need not be considered in terms of APSH - as they cannot expect to have a view of the sun. The reasons for the APSH shortfalls (despite being uniform) are provided within our Report. The shortfalls tend to be a result of windows being located further down the elevation, facing other massing and therefore having a low expectation of sun path visibility. A further issue contributing to the shortfalls is that many windows face 'close to' (but not beyond) 90 degrees from due South. This greatly compromises the likelihood of such windows having visibility of the sky where the sun path crosses thereby limiting APSH results.

Overshadowing

As can be seen from the image, below, the 12 noon image on the 12 March shows 'sun on ground' to the centre of the amenity area (red dot). This sun on ground continues for in excess of 2 hours, as can be seen from the comments and images in our Report.



² Acceptable DD levels were quoted as '50% of the room area' in the Whitechapel Estate Appeal Decision (see APP/E5900/W/17/3171437). This has since been echoed in the Granite Square Case.



We have also enclosed, at Appendix B, a 2 hour sun on ground test which shows that the scheme is fully compliant with the requirements of the BRE Guide (with 91% of the area achieving 2 hours of sun).

We trust that this letter is sufficient for your purposes. Should you have any queries in the meantime, please do not hesitate to contact us.

Yours faithfully

Rob Do Surveyors Limited

Robinsons Surveyors Limited Encl.



Appendix A



Floor Ref.	Room Ref.	Room Attribute	Property Type	Room Use.		Room Area	Lit Area Proposed
			Build	ling 1			
First	R1	FloorPlan-DWG	Residential	LD	Area m2	25.94	25.91
					% of room		100%
	R2	FloorPlan-DWG	Residential	Bedroom	Area m2	11.29	11.22
					% of room		99%
	R3	FloorPlan-DWG	Residential	Bedroom	Area m2	11.47	11.13
					% of room		97%
	R4	FloorPlan-DWG	Residential	LD	Area m2	17.27	17.21
					% of room		100%
	R5	FloorPlan-DWG	Residential	Bedroom	Area m2	11.59	11.22
					% of room		97%
	R6	FloorPlan-DWG	Residential	Bedroom	Area m2	11.63	11.46
					% of room		99%
	R7	FloorPlan-DWG	Residential	LD	Area m2	19.30	19.27
					% of room		100%
	R8	FloorPlan-DWG	Residential	LD	Area m2	19.30	19.20
					% of room		99%
	R9	FloorPlan-DWG	Residential	Bedroom	Area m2	11.62	8.59
					% of room		74%
	R10	FloorPlan-DWG	Residential	Bedroom	Area m2	11.60	7.18
					% of room		62%
	R11	FloorPlan-DWG	Residential	LD	Area m2	13.02	12.92
					% of room		99%
	R12	FloorPlan-DWG	Residential	Bedroom	Area m2	12.76	11.25
					% of room		88%
	R13	FloorPlan-DWG	Residential	Bedroom	Area m2	10.36	9.52
					% of room		92%
	R14	FloorPlan-DWG	Residential	Bedroom	Area m2	10.85	10.23
					% of room		94%
	R15	FloorPlan-DWG	Residential	LD	Area m2	18.59	17.92
	54.6		5		% of room		96%
	R16	FloorPlan-DWG	Residential	LD	Area m2	33.19	33.17
	547		5		% of room		100%
	R17	FloorPlan-DWG	Residential	Bedroom	Area m2	14.03	13.46
	D 40		Dest-lawst	Detine	% of room	0.00	96%
	R18	FloorPlan-DWG	Residential	Bedroom	Area m2	9.90	9.58
	D 40		Dest-lawst	Detine	% of room	11.02	97%
	R19	FloorPlan-DWG	Residential	Bedroom	Area m2	11.82	11.79
	020		Decidential		% of room	21.00	100%
	R20	FloorPlan-DWG	Residential	LD	Area m2 % of room	21.00	20.89
	D21	ElearDian DWC	Posidontial		% of room	21.00	99% 20.90
	R21	FloorPlan-DWG	Residential	LD	Area m2 % of room	21.00	20.90 99%
	R22	FloorPlan-DWG	Residential	Bedroom	% of room Area m2	11.82	99% 11.63
	πZZ		RESIDEIILIDI	Deuroom	% of room	11.02	98%
Second	R1	FloorPlan-DWG	Residential	LD	% of room Area m2	25.94	25.91
Jecond	ΝT		NESIUEIIIIdi	LD	% of room	23.34	100%
	R2	FloorPlan-DWG	Residential	Bedroom	Area m2	11.29	11.22
	INZ.		Nesidential	Bearbonn	% of room	11.23	99%
	R3	FloorPlan-DWG	Residential	Bedroom	Area m2	11.47	11.12
	113		Residential	bearboin	% of room	±1.77	97%
	R4	FloorPlan-DWG	Residential	LD	Area m2	17.27	17.19
	114		Nesidential	LD	% of room	11.21	100%
	R5	FloorPlan-DWG	Residential	Bedroom	Area m2	11.59	11.22
	1.5		Residential	Dearbonn	% of room	11.33	97%



Floor Ref.	Room Ref.	Room Attribute	Property Type	Room Use.		Room Area	Lit Area Proposed
	R6	FloorPlan-DWG	Residential	Bedroom	Area m2	11.63	11.45
					% of room		98%
	R7	FloorPlan-DWG	Residential	LD	Area m2	19.30	19.27
					% of room		100%
	R8	FloorPlan-DWG	Residential	LD	Area m2	19.30	19.18
					% of room		99%
	R9	FloorPlan-DWG	Residential	Bedroom	Area m2	11.62	8.78
					% of room		76%
	R10	FloorPlan-DWG	Residential	Bedroom	Area m2	11.60	7.59
					% of room		65%
	R11	FloorPlan-DWG	Residential	LD	Area m2	13.02	12.92
					% of room		99%
	R12	FloorPlan-DWG	Residential	Bedroom	Area m2	12.76	11.27
					% of room		88%
	R13	FloorPlan-DWG	Residential	Bedroom	Area m2	10.36	9.58
					% of room		92%
	R14	FloorPlan-DWG	Residential	Bedroom	Area m2	10.85	10.26
	545				% of room	10 50	95%
	R15	FloorPlan-DWG	Residential	LD	Area m2	18.59	17.91
	D1C		Decidential		% of room	22.10	96%
	R16	FloorPlan-DWG	Residential	LD	Area m2	33.19	33.18
	D17	FloorPlan DWC	Residential	Padraam	% of room	14.02	100%
	R17	FloorPlan-DWG	Residential	Bedroom	Area m2 % of room	14.03	13.46 96%
	R18	FloorPlan-DWG	Residential	Bedroom	Area m2	9.90	9.58
	K10	FIOUFIAII-DWG	Residential	Beuroom	% of room	9.90	97%
	R19	FloorPlan-DWG	Residential	Bedroom	Area m2	11.82	11.79
	R19		Residential	Bedroom	% of room	11.02	100%
	R20	FloorPlan-DWG	Residential	LD	Area m2	21.00	20.89
					% of room		99%
	R21	FloorPlan-DWG	Residential	LD	Area m2	21.00	20.90
					% of room		100%
	R22	FloorPlan-DWG	Residential	Bedroom	Area m2	11.82	11.63
					% of room		98%
Third	R1	FloorPlan-DWG	Residential	LD	Area m2	25.94	25.91
					% of room		100%
	R2	FloorPlan-DWG	Residential	Bedroom	Area m2	11.29	11.22
					% of room		99%
	R3	FloorPlan-DWG	Residential	Bedroom	Area m2	11.47	11.13
					% of room		97%
	R4	FloorPlan-DWG	Residential	LD	Area m2	17.27	17.21
	8-	5 1 5 1 - ···-	- • • • •	. .	% of room		100%
	R5	FloorPlan-DWG	Residential	Bedroom	Area m2	11.59	11.22
	D.C.		Desid 11	Ded	% of room	11.00	97%
	R6	FloorPlan-DWG	Residential	Bedroom	Area m2	11.63	11.47
	57		Desidential	15	% of room	10.20	99%
	R7	FloorPlan-DWG	Residential	LD	Area m2 % of room	19.30	19.27 100%
	R8	FloorPlan-DWG	Residential	LD	% of room Area m2	19.30	19.21
	NO		Nesidential		% of room	19.50	100%
	R9	FloorPlan-DWG	Residential	Bedroom	Area m2	11.62	9.21
	1.5		Residentia	Dearoom	% of room	11.02	79%
	R10	FloorPlan-DWG	Residential	Bedroom	Area m2	11.60	8.25
				_ 50.0011	% of room		71%
	R11	FloorPlan-DWG	Residential	LD	Area m2	13.02	12.92
						-	
					% of room		99%



Floor Ref.	Room Ref.	Room Attribute	Property Type	Room Use.		Room Area	Lit Area Proposed
					% of room		89%
	R13	FloorPlan-DWG	Residential	Bedroom	Area m2	10.36	9.69
					% of room		94%
	R14	FloorPlan-DWG	Residential	Bedroom	Area m2	10.85	10.40
					% of room		96%
	R15	FloorPlan-DWG	Residential	LD	Area m2	18.59	17.92
					% of room		96%
	R16	FloorPlan-DWG	Residential	LD	Area m2	33.19	33.18
					% of room		100%
	R17	FloorPlan-DWG	Residential	Bedroom	Area m2	14.03	13.46
					% of room		96%
	R18	FloorPlan-DWG	Residential	Bedroom	Area m2	9.90	9.58
					% of room		97%
	R19	FloorPlan-DWG	Residential	Bedroom	Area m2	11.82	11.79
					% of room		100%
	R20	FloorPlan-DWG	Residential	LD	Area m2	21.00	20.89
					% of room		99%
	R21	FloorPlan-DWG	Residential	LD	Area m2	21.00	20.90
					% of room		100%
	R22	FloorPlan-DWG	Residential	Bedroom	Area m2	11.82	11.63
					% of room		98%
Fourth	R1	FloorPlan-DWG	Residential	LD	Area m2	25.94	25.91
					% of room		100%
	R2	FloorPlan-DWG	Residential	Bedroom	Area m2	11.29	11.22
					% of room		99%
	R3	FloorPlan-DWG	Residential	Bedroom	Area m2	11.47	11.12
					% of room		97%
	R4	FloorPlan-DWG	Residential	LD	Area m2	17.27	17.19
					% of room		100%
	R5	FloorPlan-DWG	Residential	Bedroom	Area m2	11.59	11.22
					% of room		97%
	R6	FloorPlan-DWG	Residential	Bedroom	Area m2	11.63	11.46
					% of room		99%
	R7	FloorPlan-DWG	Residential	LD	Area m2	19.30	19.27
					% of room		100%
	R8	FloorPlan-DWG	Residential	LD	Area m2	19.30	19.18
					% of room		99%
	R9	FloorPlan-DWG	Residential	Bedroom	Area m2	11.62	10.18
					% of room		88%
	R10	FloorPlan-DWG	Residential	Bedroom	Area m2	11.60	9.58
					% of room		83%
	R11	FloorPlan-DWG	Residential	LD	Area m2	13.02	12.92
					% of room		99%
	R12	FloorPlan-DWG	Residential	Bedroom	Area m2	12.76	11.45
					% of room		90%
	R13	FloorPlan-DWG	Residential	Bedroom	Area m2	10.36	9.76
			_	_ ·	% of room		94%
	R14	FloorPlan-DWG	Residential	Bedroom	Area m2	10.85	10.41
	.	5 1 5 1 5 11 5	- • • • •		% of room	10.55	96%
	R15	FloorPlan-DWG	Residential	LD	Area m2	18.59	17.91
		el el	- • • • •		% of room		96%
	R16	FloorPlan-DWG	Residential	LD	Area m2	33.19	33.18
			_	_ ·	% of room		100%
	R17	FloorPlan-DWG	Residential	Bedroom	Area m2	14.03	13.46
	D 4 0				% of room	0.00	96%
	R18	FloorPlan-DWG	Residential	Bedroom	Area m2	9.90	9.58
I					% of room		97%



Floor Ref.	Room Ref.	Room Attribute	Property Type	Room Use.		Room Area	Lit Area Proposed
	R19	FloorPlan-DWG	Residential	Bedroom	Area m2	11.82	11.79
					% of room		100%
	R20	FloorPlan-DWG	Residential	LD	Area m2	21.00	20.89
					% of room	22.00	99%
	R21	FloorPlan-DWG	Residential	LD	Area m2	21.00	20.90
			Residentia	20	% of room	21.00	100%
	R22	FloorPlan-DWG	Residential	Bedroom	Area m2	11.82	11.63
	NZZ		Residential	Bedroom	% of room	11.02	98%
Fifth	R1	FloorPlan-DWG	Residential	LD	Area m2	25.94	25.91
· · · ·	NI		Residentia	LD	% of room	23.34	100%
	R2	FloorPlan-DWG	Residential	Bedroom	Area m2	11.29	11.22
	NZ		Residential	Bedroom	% of room	11.29	99%
	R3	FloorPlan-DWG	Posidontial	Badroom		11 47	11.13
	К3	FIOOPPian-DWG	Residential	Bedroom	Area m2	11.47	
					% of room	17.07	97%
	R4	FloorPlan-DWG	Residential	LD	Area m2	17.27	17.21
					% of room		100%
	R5	FloorPlan-DWG	Residential	Bedroom	Area m2	11.59	11.22
					% of room		97%
	R6	FloorPlan-DWG	Residential	Bedroom	Area m2	11.63	11.47
					% of room		99%
	R7	FloorPlan-DWG	Residential	LD	Area m2	19.30	19.27
					% of room		100%
	R8	FloorPlan-DWG	Residential	LD	Area m2	19.30	19.25
					% of room		100%
	R9	FloorPlan-DWG	Residential	Bedroom	Area m2	11.62	11.34
					% of room		98%
	R10	FloorPlan-DWG	Residential	Bedroom	Area m2	11.60	11.14
					% of room		96%
	R11	FloorPlan-DWG	Residential	LD	Area m2	13.02	12.95
				10	% of room	10:01	100%
	R12	FloorPlan-DWG	Residential	Bedroom	Area m2	12.76	11.94
	NIZ		Residential	bedroom	% of room	12.70	94%
	R13	FloorPlan-DWG	Desidential	Dedreem		10.20	9.78
	K15	FIDUIPIAII-DWG	Residential	Bedroom	Area m2	10.36	
	D14		Desidential	De due eus	% of room	10.05	94%
	R14	FloorPlan-DWG	Residential	Bedroom	Area m2	10.85	10.42
					% of room		96%
	R15	FloorPlan-DWG	Residential	LD	Area m2	18.59	17.92
					% of room		96%
	R16	FloorPlan-DWG	Residential	LD	Area m2	33.19	33.18
					% of room		100%
	R17	FloorPlan-DWG	Residential	Bedroom	Area m2	14.03	13.46
					% of room		96%
	R18	FloorPlan-DWG	Residential	Bedroom	Area m2	9.90	9.58
					% of room		97%
	R19	FloorPlan-DWG	Residential	Bedroom	Area m2	11.82	11.79
					% of room		100%
	R20	FloorPlan-DWG	Residential	LD	Area m2	21.00	20.89
					% of room		99%
	R21	FloorPlan-DWG	Residential	LD	Area m2	21.00	20.90
	-				% of room		100%
	R22	FloorPlan-DWG	Residential	Bedroom	Area m2	11.82	11.63
			Residentia	Bearboin	% of room	11.02	98%
Sixth	R1	FloorPlan-DWG	Residential	LD	Area m2	25.94	25.91
JIALII	ΝT		NESIGEIILIDI	LD		23.34	
	63		Decidential	Dodroom	% of room	11 20	100%
	R2	FloorPlan-DWG	Residential	Bedroom	Area m2	11.29	11.22
		PI 61		. .	% of room		99%
	R3	FloorPlan-DWG	Residential	Bedroom	Area m2	11.47	11.12



						Area	Proposed
					% of room		97%
	R4	FloorPlan-DWG	Residential	LD	Area m2	17.27	17.19
					% of room		100%
	R5	FloorPlan-DWG	Residential	Bedroom	Area m2	11.59	11.22
					% of room		97%
	R6	FloorPlan-DWG	Residential	Bedroom	Area m2	11.63	11.46
					% of room		99%
	R7	FloorPlan-DWG	Residential	LD	Area m2	19.30	19.27
					% of room		100%
	R8	FloorPlan-DWG	Residential	LD	Area m2	19.30	19.24
					% of room		100%
	R9	FloorPlan-DWG	Residential	Bedroom	Area m2	11.62	11.44
					% of room		98%
	R10	FloorPlan-DWG	Residential	Bedroom	Area m2	11.60	11.21
					% of room		97%
	R11	FloorPlan-DWG	Residential	LD	Area m2	13.02	12.96
					% of room		100%
	R12	FloorPlan-DWG	Residential	Bedroom	Area m2	12.76	11.84
		-			% of room		93%
	R13	FloorPlan-DWG	Residential	Bedroom	Area m2	10.36	9.79
					% of room		94%
	R14	FloorPlan-DWG	Residential	Bedroom	Area m2	10.85	10.43
					% of room		96%
	R15	FloorPlan-DWG	Residential	LD	Area m2	18.59	17.91
					% of room		96%
	R16	FloorPlan-DWG	Residential	LD	Area m2	33.19	33.18
					% of room		100%
	R17	FloorPlan-DWG	Residential	Bedroom	Area m2	14.03	13.46
	,			Dearbonn	% of room	1.00	96%
	R18	FloorPlan-DWG	Residential	Bedroom	Area m2	9.90	9.58
	1110		Residential	Dearboin	% of room	5.50	97%
	R19	FloorPlan-DWG	Residential	Bedroom	Area m2	11.82	11.79
	1115		Residential	Bearboin	% of room	11.02	100%
	R20	FloorPlan-DWG	Residential	LD	Area m2	21.00	20.89
	1120		Residential	20	% of room	21.00	99%
	R21	FloorPlan-DWG	Residential	LD	Area m2	21.00	20.90
	1121		Residential	20	% of room	21.00	100%
	R22	FloorPlan-DWG	Residential	Bedroom	Area m2	11.82	11.63
	1122		Residential	Dearboin	% of room	11.02	98%
Seventh	R1	FloorPlan-DWG	Residential	Bedroom	Area m2	8.25	8.20
				Dearbonn	% of room	0.20	99%
	R2	FloorPlan-DWG	Residential	Bedroom	Area m2	10.20	10.16
				20010011	% of room	20.20	100%
	R3	FloorPlan-DWG	Residential	LD	Area m2	16.91	16.88
				20	% of room		100%
	R4	FloorPlan-DWG	Residential	Bedroom	Area m2	10.80	10.20
			Residentia	Dearboin	% of room	10.00	94%
	R5	FloorPlan-DWG	Residential	Bedroom	Area m2	10.32	9.88
			Residentia	Dearbonn	% of room	10.02	96%
	R6	FloorPlan-DWG	Residential	Bedroom	Area m2	10.31	9.90
	NO		Nesidential	Bearbonn	% of room	10.31	96%
	R7	FloorPlan-DWG	Residential	LD	Area m2	20.07	20.06
	ñ/		Residential	LD	% of room	20.07	100%
	DO	Electrolan DWC	Posidontial			15.26	
	R8	FloorPlan-DWG	Residential	LD	Area m2 % of room	15.36	15.03
	D 2		Desidential	Deductor	% of room	12.00	98%
	R9	FloorPlan-DWG	Residential	Bedroom	Area m2 % of room	12.68	12.31 97%



Room Lit Area Floor Ref. Room Ref. Room Attribute Property Type Room Use. Area Proposed R10 FloorPlan-DWG Residential Bedroom 10.20 9.49 Area m2 % of room 93% R11 FloorPlan-DWG Residential LD Area m2 21.32 21.04 % of room 99% R12 FloorPlan-DWG Residential LD Area m2 21.32 21.06 % of room 99% R13 FloorPlan-DWG Residential Bedroom Area m2 10.20 9.44 % of room 93% R14 FloorPlan-DWG Residential Bedroom Area m2 11.52 11.17 % of room 97% R15 FloorPlan-DWG Residential Bedroom Area m2 7.70 6.64 % of room 86% R16 FloorPlan-DWG Residential LD Area m2 16.80 16.28 % of room 97% R17 FloorPlan-DWG Residential LD Area m2 19.31 19.00 % of room 98% **Building 2** FloorPlan-DWG R1 LD 25.95 First Residential Area m2 26.00 % of room 100% R2 FloorPlan-DWG Residential Bedroom Area m2 9.68 9.52 % of room 98% R3 FloorPlan-DWG Residential Bedroom Area m2 12.01 11.66 % of room 97% FloorPlan-DWG Residential Bedroom R4 Area m2 11.85 12.01 % of room 99% FloorPlan-DWG Residential R5 Bedroom Area m2 11.86 12.01 % of room 99% FloorPlan-DWG 11.63 R6 Residential Bedroom Area m2 12.01 % of room 97% R7 FloorPlan-DWG Residential Bedroom 9.50 Area m2 9.68 % of room 98% R8 FloorPlan-DWG Residential LKD 32.59 Area m2 32.62 % of room 100% Second R1 FloorPlan-DWG Residential LKD Area m2 32.62 32.60 % of room 100% R2 FloorPlan-DWG Residential LKD Area m2 24.48 23.91 % of room 98% R3 FloorPlan-DWG Residential Bedroom Area m2 12.18 10.93 % of room 90% FloorPlan-DWG Residential Bedroom 10.85 R4 Area m2 11.49 % of room 94% FloorPlan-DWG Residential LD R5 Area m2 17.55 13.04 % of room 74% FloorPlan-DWG Residential LD R6 Area m2 17.55 11.93 % of room 68% R7 FloorPlan-DWG Residential Bedroom Area m2 8.96 11.49 % of room 78% R8 FloorPlan-DWG Residential Bedroom Area m2 12.18 9.67 % of room 79% R9 FloorPlan-DWG Residential LD Area m2 18.74 9.00 % of room 48% R10 FloorPlan-DWG Residential LD Area m2 26.47 26.43 % of room 100% FloorPlan-DWG R11 Residential Bedroom Area m2 9.68 9.51 % of room 98%



Floor Ref.	Room Ref.	Room Attribute	Property Type	Room Use.		Room Area	Lit Area Proposed
	R12	FloorPlan-DWG	Residential	Bedroom	Area m2	12.01	11.64
					% of room		97%
	R13	FloorPlan-DWG	Residential	Bedroom	Area m2	12.01	11.86
					% of room		99%
	R14	FloorPlan-DWG	Residential	Bedroom	Area m2	12.01	11.86
					% of room		99%
	R15	FloorPlan-DWG	Residential	Bedroom	Area m2	12.01	11.66
					% of room		97%
	R16	FloorPlan-DWG	Residential	Bedroom	Area m2	9.68	9.51
					% of room		98%
Third	R1	FloorPlan-DWG	Residential	LKD	Area m2	32.62	32.60
					% of room		100%
	R2	FloorPlan-DWG	Residential	LKD	Area m2	24.48	23.99
					% of room		98%
	R3	FloorPlan-DWG	Residential	Bedroom	Area m2	12.18	11.95
					% of room		98%
	R4	FloorPlan-DWG	Residential	Bedroom	Area m2	11.49	11.32
					% of room		98%
	R5	FloorPlan-DWG	Residential	LKD	Area m2	17.55	14.80
					% of room		84%
	R6	FloorPlan-DWG	Residential	LKD	Area m2	17.55	13.92
					% of room		79%
	R7	FloorPlan-DWG	Residential	Bedroom	Area m2	11.49	10.05
					% of room		87%
	R8	FloorPlan-DWG	Residential	Bedroom	Area m2	12.18	11.34
					% of room		93%
	R9	FloorPlan-DWG	Residential	LKD	Area m2	18.74	11.55
					% of room		62%
	R10	FloorPlan-DWG	Residential	LKD	Area m2	26.47	26.43
					% of room		100%
	R11	FloorPlan-DWG	Residential	Bedroom	Area m2	9.68	9.52
					% of room		98%
	R12	FloorPlan-DWG	Residential	Bedroom	Area m2	12.01	11.64
					% of room		97%
	R13	FloorPlan-DWG	Residential	Bedroom	Area m2	12.01	11.86
					% of room		99%
	R14	FloorPlan-DWG	Residential	Bedroom	Area m2	12.01	11.86
					% of room		99%
	R15	FloorPlan-DWG	Residential	Bedroom	Area m2	12.01	11.67
					% of room		97%
	R16	FloorPlan-DWG	Residential	Bedroom	Area m2	9.68	9.52
					% of room		98%
Fourth	R1	FloorPlan-DWG	Residential	LKD	Area m2	32.62	32.60
					% of room		100%
	R2	FloorPlan-DWG	Residential	LKD	Area m2	24.48	24.27
					% of room		99%
	R3	FloorPlan-DWG	Residential	Bedroom	Area m2	12.18	12.00
					% of room		99%
	R4	FloorPlan-DWG	Residential	Bedroom	Area m2	11.49	11.36
					% of room		99%
	R5	FloorPlan-DWG	Residential	LD	Area m2	17.55	16.88
					% of room		96%
	R6	FloorPlan-DWG	Residential	LD	Area m2	17.55	16.44
					% of room		94%
	R7	FloorPlan-DWG	Residential	Bedroom	Area m2	11.49	11.27
					% of room		98%
	R8	FloorPlan-DWG	Residential	Bedroom	Area m2	12.18	11.89



Floor Ref.	Room Ref.	Room Attribute	Property Type	Room Use.		Room Area	Lit Area Proposed
					% of room		98%
	R9	FloorPlan-DWG	Residential	LD	Area m2	18.74	15.07
					% of room		80%
	R10	FloorPlan-DWG	Residential	LD	Area m2	26.47	26.43
					% of room		100%
	R11	FloorPlan-DWG	Residential	Bedroom	Area m2	9.68	9.51
					% of room		98%
	R12	FloorPlan-DWG	Residential	Bedroom	Area m2	12.01	11.65
					% of room		97%
	R13	FloorPlan-DWG	Residential	Bedroom	Area m2	12.01	11.86
					% of room		99%
	R14	FloorPlan-DWG	Residential	Bedroom	Area m2	12.01	11.86
					% of room		99%
	R15	FloorPlan-DWG	Residential	Bedroom	Area m2	12.01	11.66
					% of room		97%
	R16	FloorPlan-DWG	Residential	Bedroom	Area m2	9.68	9.52
					% of room		98%
Fifth	R1	FloorPlan-DWG	Residential	LKD	Area m2	32.62	32.60
					% of room		100%
	R2	FloorPlan-DWG	Residential	LKD	Area m2	24.48	24.39
					% of room		100%
	R3	FloorPlan-DWG	Residential	Bedroom	Area m2	12.18	12.00
					% of room		99%
	R4	FloorPlan-DWG	Residential	Bedroom	Area m2	11.49	11.36
					% of room		99%
	R5	FloorPlan-DWG	Residential	LD	Area m2	17.55	17.40
					% of room		99%
	R6	FloorPlan-DWG	Residential	LD	Area m2	17.55	17.38
					% of room		99%
	R7	FloorPlan-DWG	Residential	Bedroom	Area m2	11.49	11.30
					% of room		98%
	R8	FloorPlan-DWG	Residential	Bedroom	Area m2	12.18	11.91
					% of room		98%
	R9	FloorPlan-DWG	Residential	LD	Area m2	18.74	18.22
					% of room		97%
	R10	FloorPlan-DWG	Residential	LD	Area m2	26.47	26.43
					% of room		100%
	R11	FloorPlan-DWG	Residential	Bedroom	Area m2	9.68	9.51
					% of room		98%
	R12	FloorPlan-DWG	Residential	Bedroom	Area m2	12.01	11.64
					% of room		97%
	R13	FloorPlan-DWG	Residential	Bedroom	Area m2	12.01	11.86
					% of room		99%
	R14	FloorPlan-DWG	Residential	Bedroom	Area m2	12.01	11.86
					% of room		99%
	R15	FloorPlan-DWG	Residential	Bedroom	Area m2	12.01	11.67
					% of room		97%
	R16	FloorPlan-DWG	Residential	Bedroom	Area m2	9.68	9.52
					% of room		98%
Sixth	R1	FloorPlan-DWG	Residential	LKD	Area m2	32.62	32.60
					% of room		100%
	R2	FloorPlan-DWG	Residential	LKD	Area m2	24.48	24.39
					% of room		100%
	R3	FloorPlan-DWG	Residential	Bedroom	Area m2	12.18	12.00
					% of room		99%
	R4	FloorPlan-DWG	Residential	Bedroom	Area m2	11.49	11.36
		-			% of room		99%

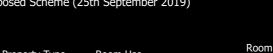
Project Name: Hillingdon Gateway

Project No.: Release 05 Report Title: Daylight Distribution Analysis - Proposed Scheme (25th September 2019) Date of Analysis: 30/09/2019

Floor Ref.	Room Ref.	Room Attribute	Property Type	Room Use.		Room Area	Lit Area Proposed
	R5	FloorPlan-DWG	Residential	LD	Area m2	17.55	17.41
					% of room		99%
	R6	FloorPlan-DWG	Residential	LD	Area m2	17.55	17.40
					% of room		99%
	R7	FloorPlan-DWG	Residential	Bedroom	Area m2	11.49	11.35
					% of room		99%
	R8	FloorPlan-DWG	Residential	Bedroom	Area m2	12.18	11.97
					% of room		98%
	R9	FloorPlan-DWG	Residential	LD	Area m2	18.74	18.32
					% of room		98%
	R10	FloorPlan-DWG	Residential	LD	Area m2	26.47	26.45
					% of room		100%
	R11	FloorPlan-DWG	Residential	Bedroom	Area m2	9.68	9.51
					% of room		98%
	R12	FloorPlan-DWG	Residential	Bedroom	Area m2	12.01	11.64
					% of room		97%
	R13	FloorPlan-DWG	Residential	Bedroom	Area m2	12.01	11.87
					% of room		99%
	R14	FloorPlan-DWG	Residential	Bedroom	Area m2	12.01	11.86
					% of room		99%
	R15	FloorPlan-DWG	Residential	Bedroom	Area m2	12.01	11.67
					% of room		97%
	R16	FloorPlan-DWG	Residential	Bedroom	Area m2	9.68	9.52
					% of room		98%
Seventh	R1	FloorPlan-DWG	Residential	LKD	Area m2	25.10	25.01
					% of room		100%
	R2	FloorPlan-DWG	Residential	Bedroom	Area m2	9.45	9.25
					% of room		98%
	R3	FloorPlan-DWG	Residential	LKD	Area m2	26.64	26.52
					% of room		100%
	R4	FloorPlan-DWG	Residential	Bedroom	Area m2	11.75	11.29
					% of room		96%
	R5	FloorPlan-DWG	Residential	Bedroom	Area m2	11.55	11.23
					% of room		97%
	R6	FloorPlan-DWG	Residential	LD	Area m2	18.74	18.26
					% of room		97%
	R7	FloorPlan-DWG	Residential	Bedroom	Area m2	11.64	11.42
					% of room		98%
	R8	FloorPlan-DWG	Residential	Bedroom	Area m2	12.18	11.86
					% of room		97%
	R9	FloorPlan-DWG	Residential	LD	Area m2	19.95	19.41
	_				% of room		97%
	R10	FloorPlan-DWG	Residential	LD	Area m2	26.47	26.38
					% of room		100%

robinsons Robinsons Surveyors Limited

	K10	FIOUL PIGHT-DWG	Residential	LD	Area IIIZ	20.47	20.56	
					% of room		100%	
	R11	FloorPlan-DWG	Residential	Bedroom	Area m2	9.68	9.61	
					% of room		99%	
	R12	FloorPlan-DWG	Residential	Bedroom	Area m2	12.01	11.84	
					% of room		99%	
	R13	FloorPlan-DWG	Residential	Bedroom	Area m2	12.01	11.85	
					% of room		99%	
	R14	FloorPlan-DWG	Residential	Bedroom	Area m2	11.11	10.90	
					% of room		98%	
			Build	ding 3				
First	R1	FloorPlan-DWG	Residential	LD	Area m2	16.62	5.21	
					% of room		31%	





Floor Ref.	Room Ref.	Room Attribute	Property Type	Room Use.		Room Area	Lit Area Proposed
	R2	FloorPlan-DWG	Residential	Bedroom	Area m2	12.60	5.71
					% of room		45%
	R3	FloorPlan-DWG	Residential	Bedroom	Area m2	11.90	5.85
					% of room		49%
	R4	FloorPlan-DWG	Residential	LD	Area m2	17.40	9.42
					% of room		54%
	R5	FloorPlan-DWG	Residential	Bedroom	Area m2	11.05	9.90
					% of room		90%
	R6	FloorPlan-DWG	Residential	Bedroom	Area m2	11.90	9.15
					% of room		77%
	R7	FloorPlan-DWG	Residential	Bedroom	Area m2	12.60	11.39
					% of room		90%
	R8	FloorPlan-DWG	Residential	LKD	Area m2	26.28	25.32
					% of room		96%
	R9	FloorPlan-DWG	Residential	LKD	Area m2	32.62	32.51
					% of room		100%
	R10	FloorPlan-DWG	Residential	Bedroom	Area m2	9.68	9.50
					% of room		98%
	R11	FloorPlan-DWG	Residential	Bedroom	Area m2	12.01	11.66
					% of room		97%
	R12	FloorPlan-DWG	Residential	Bedroom	Area m2	12.01	11.86
					% of room		99%
	R13	FloorPlan-DWG	Residential	Bedroom	Area m2	12.01	11.85
					% of room		99%
	R14	FloorPlan-DWG	Residential	Bedroom	Area m2	12.01	11.55
					% of room		96%
	R15	FloorPlan-DWG	Residential	Bedroom	Area m2	9.68	9.45
					% of room		98%
	R16	FloorPlan-DWG	Residential	LD	Area m2	26.47	26.23
					% of room		99%
Second	R1	FloorPlan-DWG	Residential	LD	Area m2	16.62	12.89
					% of room		78%
	R2	FloorPlan-DWG	Residential	Bedroom	Area m2	12.60	7.08
					% of room		56%
	R3	FloorPlan-DWG	Residential	Bedroom	Area m2	11.90	7.06
					% of room		59%
	R4	FloorPlan-DWG	Residential	LD	Area m2	17.39	8.23
					% of room		47%
	R5	FloorPlan-DWG	Residential	Bedroom	Area m2	7.20	4.36
					% of room	-	61%
	R6	FloorPlan-DWG	Residential	Bedroom	Area m2	10.38	9.36
					% of room		90%
	R7	FloorPlan-DWG	Residential	Bedroom	Area m2	11.90	10.86
					% of room		91%
	R8	FloorPlan-DWG	Residential	Bedroom	Area m2	12.60	11.85
					% of room		94%
	R9	FloorPlan-DWG	Residential	LKD	Area m2	26.28	25.98
					% of room		99%
	R10	FloorPlan-DWG	Residential	LKD	Area m2	32.62	32.51
			nesidentia	LAD	% of room	52.52	100%
	R11	FloorPlan-DWG	Residential	Bedroom	Area m2	9.68	9.50
	1/11		Nesidential	Bearboin	% of room	5.00	9.50
	D10	ElearDian DWC	Posidontial	Podroom		12.01	
	R12	FloorPlan-DWG	Residential	Bedroom	Area m2	12.01	11.66
	010		Decidential	Dodroom	% of room	12.01	97%
	R13	FloorPlan-DWG	Residential	Bedroom	Area m2	12.01	11.85
					% of room	10.01	99%
	R14	FloorPlan-DWG	Residential	Bedroom	Area m2	12.01	11.84



Room Lit Area Floor Ref. Room Ref. Room Attribute Property Type Room Use. Area Proposed % of room 99% FloorPlan-DWG R15 Residential Bedroom Area m2 12.01 11.55 % of room 96% R16 FloorPlan-DWG Residential Bedroom Area m2 9.45 9.68 % of room 98% 26.22 R17 FloorPlan-DWG Residential LD 26.47 Area m2 % of room 99% Third R1 FloorPlan-DWG Residential LD Area m2 16.62 14.06 % of room 85% R2 FloorPlan-DWG Residential Bedroom Area m2 12.60 9.04 % of room 72% R3 FloorPlan-DWG Residential Bedroom Area m2 11.90 8.97 % of room 75% R4 FloorPlan-DWG Residential LD Area m2 17.39 10.11 % of room 58% FloorPlan-DWG Residential R5 Bedroom Area m2 7.20 5.76 % of room 80% FloorPlan-DWG R6 Residential Bedroom Area m2 10.38 10.26 % of room 99% R7 FloorPlan-DWG Residential Bedroom Area m2 11.90 11.58 % of room 97% FloorPlan-DWG Residential Bedroom **R8** Area m2 12.60 12.34 % of room 98% R9 FloorPlan-DWG Residential LKD Area m2 26.28 26.14 % of room 99% FloorPlan-DWG R10 Residential IKD Area m2 32.51 32.62 % of room 100% R11 FloorPlan-DWG Residential Bedroom Area m2 9.50 9.68 % of room 98% R12 FloorPlan-DWG Residential Bedroom Area m2 12.01 11.66 % of room 97% FloorPlan-DWG Residential R13 Bedroom Area m2 12.01 11.85 % of room 99% FloorPlan-DWG Residential Bedroom R14 Area m2 12.01 11.84 % of room 99% R15 FloorPlan-DWG Residential Bedroom Area m2 12.01 11.55 % of room 96% R16 FloorPlan-DWG Residential Bedroom Area m2 9.68 9.45 % of room 98% R17 FloorPlan-DWG Residential LD Area m2 26.47 26.22 % of room 99% Fourth FloorPlan-DWG Residential LD R1 Area m2 16.62 14.78 % of room 89% R2 FloorPlan-DWG Residential Bedroom Area m2 12.60 11.30 % of room 90% FloorPlan-DWG Residential Bedroom R3 Area m2 11.90 10.94 % of room 92% R4 FloorPlan-DWG Residential LD Area m2 14.30 17.39 % of room 82% R5 FloorPlan-DWG Residential Bedroom Area m2 6.75 7.20 % of room 94% R6 FloorPlan-DWG Residential Bedroom Area m2 10.38 10.30 % of room 99% R7 FloorPlan-DWG Residential Bedroom Area m2 11.90 11.79 % of room 99% R8 FloorPlan-DWG Residential Bedroom Area m2 12.60 12.44 % of room 99%



Floor Ref.	Room Ref.	Room Attribute	Property Type	Room Use.		Room Area	Lit Area Proposed
	R9	FloorPlan-DWG	Residential	LKD	Area m2	26.28	26.14
	13	11001Flail-DWO	Residential	LKD	% of room	20.28	99%
	R10	FloorPlan-DWG	Residential	LKD	Area m2	32.62	32.51
	N10	Hoom an Dwo	Residential	LKD	% of room	52.02	100%
	R11	FloorPlan-DWG	Residential	Bedroom	Area m2	9.68	9.50
	NII	11001Flail-DWO	Residential	Bedroom	% of room	9.08	98%
	R12	FloorPlan-DWG	Residential	Bedroom	Area m2	12.01	11.66
	K12	FIOU FIAII-DWG	Residential	Beuroom	% of room	12.01	97%
	R13	FloorPlan-DWG	Residential	Bedroom	Area m2	12.01	11.85
	K15	11001Flail-DWO	Residential	Bedroom	% of room	12.01	99%
	R14	FloorPlan-DWG	Residential	Bedroom	Area m2	12.01	11.84
	114		Residential	Bedroom	% of room	12.01	99%
	R15	FloorPlan-DWG	Posidontial	Podroom		12.01	11.56
	K15	FIOOI Plan-DWG	Residential	Bedroom	Area m2	12.01	
	D1 C		Desidential	D a dua a us	% of room	0.00	96%
	R16	FloorPlan-DWG	Residential	Bedroom	Area m2	9.68	9.45
	D47		Desidential		% of room	26.47	98%
	R17	FloorPlan-DWG	Residential	LD	Area m2	26.47	26.22
F :01	54		D		% of room	46.62	99%
Fifth	R1	FloorPlan-DWG	Residential	LD	Area m2	16.62	16.36
	5.0				% of room	10.00	98%
	R2	FloorPlan-DWG	Residential	Bedroom	Area m2	12.60	12.45
					% of room		99%
	R3	FloorPlan-DWG	Residential	Bedroom	Area m2	11.90	11.78
					% of room		99%
	R4	FloorPlan-DWG	Residential	LD	Area m2	17.39	17.10
					% of room		98%
	R5	FloorPlan-DWG	Residential	Bedroom	Area m2	7.20	7.04
					% of room		98%
	R6	FloorPlan-DWG	Residential	Bedroom	Area m2	10.38	10.30
					% of room		99%
	R7	FloorPlan-DWG	Residential	Bedroom	Area m2	11.90	11.79
					% of room		99%
	R8	FloorPlan-DWG	Residential	Bedroom	Area m2	12.60	12.44
					% of room		99%
	R9	FloorPlan-DWG	Residential	LKD	Area m2	26.28	26.14
					% of room		99%
	R10	FloorPlan-DWG	Residential	LKD	Area m2	32.62	32.52
					% of room		100%
	R11	FloorPlan-DWG	Residential	Bedroom	Area m2	9.68	9.50
					% of room		98%
	R12	FloorPlan-DWG	Residential	Bedroom	Area m2	12.01	11.66
					% of room		97%
	R13	FloorPlan-DWG	Residential	Bedroom	Area m2	12.01	11.85
	-	-			% of room		99%
	R14	FloorPlan-DWG	Residential	Bedroom	Area m2	12.01	11.84
					% of room		99%
	R15	FloorPlan-DWG	Residential	Bedroom	Area m2	12.01	11.59
					% of room		97%
	R16	FloorPlan-DWG	Residential	Bedroom	Area m2	9.68	9.46
			Residential	Dearboin	% of room	5.00	98%
	R17	FloorPlan-DWG	Residential	LD	Area m2	26.47	26.24
	111/		nesidential		% of room	20.77	99%
Sixth	R1	FloorPlan-DWG	Residential	LD	Area m2	16.62	16.43
JIXUI	VT.		NESILEIILIDI	LD	% of room	10.02	
	د م	ElearDian DWC	Posidontial	Podroom		12 60	99%
	R2	FloorPlan-DWG	Residential	Bedroom	Area m2	12.60	12.45
	53		Desit ii i	D. 1	% of room	44.00	99%
	R3	FloorPlan-DWG	Residential	Bedroom	Area m2	11.90	11.78



Floor Ref.	Room Ref.	Room Attribute	Property Type	Room Use.		Room Area	Lit Area Proposed
					% of room		99%
	R4	FloorPlan-DWG	Residential	LD	Area m2	17.39	17.21
					% of room		99%
	R5	FloorPlan-DWG	Residential	Bedroom	Area m2	7.20	7.04
					% of room		98%
	R6	FloorPlan-DWG	Residential	Bedroom	Area m2	10.38	10.30
					% of room		99%
	R7	FloorPlan-DWG	Residential	Bedroom	Area m2	11.90	11.79
					% of room		99%
	R8	FloorPlan-DWG	Residential	Bedroom	Area m2	12.60	12.44
					% of room		99%
	R9	FloorPlan-DWG	Residential	LKD	Area m2	26.28	26.14
					% of room		99%
	R10	FloorPlan-DWG	Residential	LKD	Area m2	32.62	32.52
					% of room		100%
	R11	FloorPlan-DWG	Residential	Bedroom	Area m2	9.68	9.50
					% of room		98%
	R12	FloorPlan-DWG	Residential	Bedroom	Area m2	12.01	11.66
					% of room		97%
	R13	FloorPlan-DWG	Residential	Bedroom	Area m2	12.01	11.85
					% of room		99%
	R14	FloorPlan-DWG	Residential	Bedroom	Area m2	12.01	11.84
					% of room		99%
	R15	FloorPlan-DWG	Residential	Bedroom	Area m2	12.01	11.65
					% of room		97%
	R16	FloorPlan-DWG	Residential	Bedroom	Area m2	9.68	9.50
					% of room		98%
	R17	FloorPlan-DWG	Residential	LD	Area m2	26.47	26.30
					% of room		99%
Seventh	R1	FloorPlan-DWG	Residential	LD	Area m2	19.95	19.46
					% of room		98%
	R2	FloorPlan-DWG	Residential	Bedroom	Area m2	12.18	11.88
					% of room		98%
	R3	FloorPlan-DWG	Residential	Bedroom	Area m2	12.18	11.88
					% of room		98%
	R4	FloorPlan-DWG	Residential	LD	Area m2	19.95	19.28
					% of room		97%
	R5	FloorPlan-DWG	Residential	Bedroom	Area m2	10.77	10.55
					% of room		98%
	R6	FloorPlan-DWG	Residential	Bedroom	Area m2	11.75	11.29
					% of room		96%
	R7	FloorPlan-DWG	Residential	LKD	Area m2	26.64	26.53
					% of room		100%
	R8	FloorPlan-DWG	Residential	Bedroom	Area m2	9.45	8.44
					% of room		89%
	R9	FloorPlan-DWG	Residential	LKD	Area m2	25.10	24.97
					% of room		99%
	R10	FloorPlan-DWG	Residential	Bedroom	Area m2	11.11	10.88
					% of room		98%
	R11	FloorPlan-DWG	Residential	Bedroom	Area m2	12.01	11.84
					% of room		99%
	R12	FloorPlan-DWG	Residential	Bedroom	Area m2	12.01	11.84
					% of room		99%
	R13	FloorPlan-DWG	Residential	Bedroom	Area m2	9.68	9.62
					% of room		99%
	R14	FloorPlan-DWG	Residential	LD	Area m2	26.47	26.35
	1114						



Briding 4 FloorPlan-DWG Residential Bedroom Area m2 K of room 1.39 5.70 R2 FloorPlan-DWG Residential Bedroom Area m2 K of room 10.22 7.73 R3 Residential Bedroom Area m2 K of room 8.34 5.37 R4 FloorPlan-DWG Residential LD Area m2 K of room 22.17 23.11 R5 FloorPlan-DWG Residential LD Area m2 K of room 20.51 17.74 R6 FloorPlan-DWG Residential LD Area m2 K of room 20.51 17.74 R7 FloorPlan-DWG Residential Bedroom Area m2 K of room 17.44 17.44 R8 FloorPlan-DWG Residential Bedroom Area m2 K of room 17.40 17.45 R8 FloorPlan-DWG Residential Bedroom Area m2 K of room 17.40 17.26 R8 FloorPlan-DWG Residential Bedroom Area m2 K of room 17.40 17.26 R9 <	Floor Ref.	Room Ref.	Room Attribute	Property Type	Room Use.		Room Area	Lit Area Proposed
% of room Second				Build	ding 4			
% of room Second	Ground	R1	FloorPlan-DWG	Residential	Bedroom	Area m2	11.39	5.70
R3 Residential Bedroom Area m2 % of room 5.34 % of room 5.37 (64%) R4 FloorPlan-DWG Residential LD Area m2 % of room 22.17 21.91 R5 FloorPlan-DWG Residential LD Area m2 % of room 20.51 17.70 R6 FloorPlan-DWG Residential LD Area m2 % of room 20.52 17.82 R7 FloorPlan-DWG Residential LD Area m2 % of room 20.52 17.87 First R1 FloorPlan-DWG Residential Bedroom Area m2 % of room 24.90 6.54 R2 FloorPlan-DWG Residential Bedroom Area m2 % of room 3.90 6.54 R4 FloorPlan-DWG Residential Bedroom Area m2 % of room 10.81 7.77 R4 FloorPlan-DWG Residential Bedroom Area m2 % of room 12.37 94.3 R4 FloorPlan-DWG Residential Bedroom Area m2 % of room 12.31 10.37						% of room		50%
R3 Residential Bedroom Area m2 % of room 8.34 5.37 R4 FloorPlan-DWG Residential LD Area m2 % of room 22.17 21.91 R5 FloorPlan-DWG Residential LD Area m2 % of room 20.51 17.67 R6 FloorPlan-DWG Residential LD Area m2 % of room 20.51 17.82 R7 FloorPlan-DWG Residential LD Area m2 % of room 20.52 17.87 First R1 FloorPlan-DWG Residential Bedroom Area m2 % of room 20.51 17.82 R0 FloorPlan-DWG Residential Bedroom Area m2 % of room 20.52 17.87 R1 FloorPlan-DWG Residential Bedroom Area m2 % of room 20.52 17.87 R3 FloorPlan-DWG Residential Bedroom Area m2 % of room 10.81 7.77 R4 FloorPlan-DWG Residential Bedroom Area m2 % of room 12.37 9.43 R5 FloorPlan-DWG Residential Bedroom Area m2 7.74 12.37 10.31 R6 FloorPlan-DWG Residential Bedroom Area m2 7.74 10.31 12.25		R2	FloorPlan-DWG	Residential	Bedroom	Area m2	10.22	7.63
R4 FloorPlan-DWG Residential LD Area m2 % of room 22.17 21.91 R5 FloorPlan-DWG Residential LD Area m2 % of room 20.51 17.707 R6 FloorPlan-DWG Residential LD Area m2 % of room 20.51 17.82 R7 FloorPlan-DWG Residential LD Area m2 % of room 20.52 17.87 First R1 FloorPlan-DWG Residential LD Area m2 % of room 20.82 17.87 First R1 FloorPlan-DWG Residential Bedroom Area m2 % of room 8.90 6.54 R3 FloorPlan-DWG Residential Bedroom Area m2 % of room 10.81 7.77 R4 FloorPlan-DWG Residential Bedroom Area m2 % of room 12.37 9.43 R4 FloorPlan-DWG Residential Bedroom Area m2 % of room 12.37 9.43 R5 FloorPlan-DWG Residential Bedroom Area m2 % of room 12.37 9.43 R6 FloorPlan-DWG Residential Bedroom Area m2 % of room 10.38 9.97 % 0 froom Area m2 17.40 12.26 10.37 10.38 <td< td=""><td></td><td></td><td></td><td></td><td></td><td>% of room</td><td></td><td>75%</td></td<>						% of room		75%
R4 FloorPlan-DWG Residential LD Area m2 22.17 21.91 R5 FloorPlan-DWG Residential LD Ko froom 83% R6 FloorPlan-DWG Residential LD Area m2 20.51 17.07 K6 FloorPlan-DWG Residential LD Area m2 20.51 17.82 K7 FloorPlan-DWG Residential LD Area m2 20.51 17.82 K7 FloorPlan-DWG Residential LD Area m2 20.51 17.82 K8 FloorPlan-DWG Residential Bedroom Area m2 20.51 17.82 K8 FloorPlan-DWG Residential Bedroom Area m2 8.90 74% K8 FloorPlan-DWG Residential Bedroom Area m2 10.81 7.77 K6 FloorPlan-DWG Residential Bedroom Area m2 10.32 9.43 K6 FloorPlan-DWG Residential Bedroom Area m2 10.32 9.65 K6 FloorPlan-DWG Residential Bedroom<		R3		Residential	Bedroom	Area m2	8.34	5.37
$ \begin{array}{c c c c c c c c c c c c c c c c c c c $						% of room		64%
$ \begin{array}{c c c c c c c c c c c c c c c c c c c $		R4	FloorPlan-DWG	Residential	LD	Area m2	22.17	
$ \begin{array}{c c c c c c c c c c c c c c c c c c c $								
R6 FloorPlan-DWG Residential LD Area m2 % of room 20.51 17.82 87% R7 FloorPlan-DWG Residential LD Area m2 % of room 20.52 17.87 First R1 FloorPlan-DWG Residential LD Area m2 % of room 8.90 6.54 R2 FloorPlan-DWG Residential Bedroom Area m2 % of room 8.90 6.54 R3 FloorPlan-DWG Residential Bedroom Area m2 % of room 12.37 9.43 R4 FloorPlan-DWG Residential Bedroom Area m2 Area m2 12.37 9.43 R5 FloorPlan-DWG Residential Bedroom Area m2 Area m2 12.37 9.43 R6 FloorPlan-DWG Residential Bedroom Area m2 12.37 9.43 R6 FloorPlan-DWG Residential Bedroom Area m2 13.03 9.67 R6 FloorPlan-DWG Residential Bedroom Area m2 13.10 10.21 W6<		R5	FloorPlan-DWG	Residential	LD		20.51	
R7 FloorPlan-DWG Residential LD Ara anz Ara anz * of room 20.52 17.87 First R1 FloorPlan-DWG Residential LD Area anz * of room 2.08 19.35 R2 FloorPlan-DWG Residential Bedroom Area anz * of room 8.90 6.54 R3 FloorPlan-DWG Residential Bedroom Area anz * of room 10.81 7.77 R4 FloorPlan-DWG Residential Bedroom Area anz * of room 10.81 7.77 R4 FloorPlan-DWG Residential Bedroom Area anz * of room 10.81 7.77 R5 FloorPlan-DWG Residential Bedroom Area anz * of room 7.44 6.31 R6 FloorPlan-DWG Residential Bedroom Area anz * of room 9.97 R6 FloorPlan-DWG Residential Bedroom Area anz * of room 9.97 S7 FloorPlan-DWG Residential Bedroom Area anz * of room 9.93 R7 FloorPlan-DWG Residential Bedroom Area anz * of room 9.93 R8 FloorPlan-DWG Residential Bedroom Area anz * of room 2.6.75 R10 FloorPlan-DWG<								
R7 FloorPlan-DWG Residential LD Area m2 % of room 20.52 17.87 87/ First R1 FloorPlan-DWG Residential LD Area m2 % of room 22.08 19.35 R2 FloorPlan-DWG Residential Bedroom Area m2 % of room 20.01 74% R3 FloorPlan-DWG Residential Bedroom Area m2 % of room 10.81 7.774 R4 FloorPlan-DWG Residential Bedroom Area m2 % of room 12.37 9.43 R5 FloorPlan-DWG Residential Bedroom Area m2 % of room 17.40 12.26 % of room 70% Residential Bedroom Area m2 % of room 10.38 9.97 R6 FloorPlan-DWG Residential Bedroom Area m2 % of room 10.38 9.97 R7 FloorPlan-DWG Residential Bedroom Area m2 % of room 11.16 10.21 % of room 96% Residential Bedroom Area m2 % of room 11.16 10.21 % of room 92% R1 FloorPlan-DWG Residentia		R6	FloorPlan-DWG	Residential	LD		20.51	
First R1 FloorPlan-DWG Residential LD Area m2 % of room 22.08 19.35 R2 FloorPlan-DWG Residential Bedroom Area m2 % of room 9.90 6.54 R3 FloorPlan-DWG Residential Bedroom Area m2 % of room 10.81 7.77 % of room 72% % of room 72% % of room 72% R4 FloorPlan-DWG Residential Bedroom Area m2 % of room 12.37 9.43 % of room 76% Residential LD Area m2 17.40 12.26 % of room 774 6.31 % of room 70% 88 R6 FloorPlan-DWG Residential Bedroom Area m2 10.38 9.97 % of room 7.44 6.31 % of room 96% 82% R7 FloorPlan-DWG Residential Bedroom Area m2 10.38 9.97 % of room 26.75 25.60 % of room 92% R10 FloorPlan-DWG Residential Bedroom Area m2 8.82 6.68 % of room 92% 810 Area m2 8.82 6.68 % of room 92% 84% <td></td> <td>57</td> <td></td> <td>Desidential</td> <td>15</td> <td></td> <td>20.52</td> <td></td>		57		Desidential	15		20.52	
FirstR1FloorPlan-DWGResidentialLDArea m2 % of room22.0819.35 88%R2FloorPlan-DWGResidentialBedroomArea m2 % of room8.906.54 74%R3FloorPlan-DWGResidentialBedroomArea m2 % of room10.817.77 72%R4FloorPlan-DWGResidentialBedroomArea m2 % of room12.379.43 9.43R5FloorPlan-DWGResidentialLDArea m2 % of room12.379.43 70%R6FloorPlan-DWGResidentialLDArea m2 % of room7.746.31 82%R7FloorPlan-DWGResidentialBedroomArea m2 % of room7.746.31 82%R8FloorPlan-DWGResidentialBedroomArea m2 % of room10.389.97 997R8FloorPlan-DWGResidentialBedroomArea m2 % of room10.389.97 99%R10FloorPlan-DWGResidentialBedroomArea m2 % of room11.1610.21 % of room92%R10FloorPlan-DWGResidentialBedroomArea m2 % of room11.1610.21 % of room92%R11FloorPlan-DWGResidentialBedroomArea m2 % of room8.826.60 % % of room73%R11FloorPlan-DWGResidentialBedroomArea m2 % of room8.826.60 % % of room73%R12FloorPlan-DWGResidentialBedroomArea m2 %		K7	FloorPlan-DWG	Residential	LD		20.52	
R2FloorPlan-DWGResidentialBedroom \mathcal{K} of room \mathcal{K} of room8.906.54 6.54 74%R3FloorPlan-DWGResidentialBedroom \mathcal{A} rea m2 \mathcal{K} of room10.817.77 7.78R4FloorPlan-DWGResidentialBedroom \mathcal{A} rea m2 \mathcal{K} of room12.379.43R5FloorPlan-DWGResidentialLD \mathcal{A} rea m2 \mathcal{K} of room17.4012.26R6FloorPlan-DWGResidentialBedroom \mathcal{A} rea m2 \mathcal{K} of room7.746.31R6FloorPlan-DWGResidentialBedroom \mathcal{A} rea m2 \mathcal{K} of room96%R7FloorPlan-DWGResidentialBedroom \mathcal{A} rea m2 \mathcal{K} of room96%R7FloorPlan-DWGResidentialBedroom \mathcal{A} rea m2 \mathcal{K} of room96%R10FloorPlan-DWGResidentialBedroom \mathcal{A} rea m2 \mathcal{K} of room96%R11FloorPlan-DWGResidentialBedroom \mathcal{A} rea m2 \mathcal{K} of room96%R11FloorPlan-DWGResidentialBedroom \mathcal{A} rea m2 \mathcal{K} of room96%R12FloorPlan-DWGResidentialBedroom \mathcal{A} rea m2 \mathcal{K} of room96%R11FloorPlan-DWGResidentialBedroom \mathcal{A} rea m2 \mathcal{K} of room96%R12FloorPlan-DWGResidentialBedroom \mathcal{A} rea m2 \mathcal{K} of room96%R13FloorPlan-DWGResidentialBedroom \mathcal{A} rea m2 \mathcal{K}	First	D1		Decidential			22.09	
R2FloorPlan-DWGResidentialBedroomArea m2 % of room8.906.54 (74%)R3FloorPlan-DWGResidentialBedroomArea m2 % of room10.817.77 (72%)R4FloorPlan-DWGResidentialBedroomArea m2 % of room12.379.43 (76%)R5FloorPlan-DWGResidentialLDArea m2 % of room7.746.31 (87)R6FloorPlan-DWGResidentialBedroomArea m2 % of room7.746.31 (87)R6FloorPlan-DWGResidentialBedroomArea m2 % of room7.746.31 (87)R7FloorPlan-DWGResidentialBedroomArea m2 % of room10.389.97 (80)R6FloorPlan-DWGResidentialBedroomArea m2 % of room11.1610.21 (80)R7FloorPlan-DWGResidentialBedroomArea m2 % of room11.1610.21 (80)R10FloorPlan-DWGResidentialBedroomArea m2 % of room96%11.6R11FloorPlan-DWGResidentialBedroomArea m2 % of room11.278.82R12FloorPlan-DWGResidentialBedroomArea m2 % of room73%R13FloorPlan-DWGResidentialBedroomArea m2 % of room8.817.74R14FloorPlan-DWGResidentialBedroomArea m2 % of room8.827.72 (80)R13FloorPlan-DWGResidentialBedroom<	FIISL	KI	FIOOI Plati-DWG	Residential	LD		22.08	
% of room74% Area m2 % of room74% 777R4FloorPlan-DWGResidentialBedroomArea m2 % of room10.817.77R4FloorPlan-DWGResidentialBedroomArea m2 % of room12.379.43R5FloorPlan-DWGResidentialLDArea m2 % of room17.4012.26R6FloorPlan-DWGResidentialBedroomArea m2 % of room7.746.31R7FloorPlan-DWGResidentialBedroomArea m2 % of room10.389.97 % of roomR8FloorPlan-DWGResidentialBedroomArea m2 % of room10.389.97 % of roomR8FloorPlan-DWGResidentialBedroomArea m2 % of room11.1610.21 % of roomR9FloorPlan-DWGResidentialBedroomArea m2 % of room26.7525.60 % of roomR10FloorPlan-DWGResidentialLKDArea m2 % of room8.826.60R11FloorPlan-DWGResidentialBedroomArea m2 % of room11.278.69 % of roomR13FloorPlan-DWGResidentialBedroomArea m2 % of room11.278.69 % of roomR14FloorPlan-DWGResidentialBedroomArea m2 % of room8.817.14R14FloorPlan-DWGResidentialBedroomArea m2 % of room8.827.19R14FloorPlan-DWGResidentialBedroomArea m2 % of room8.82 <t< td=""><td></td><td>D۵</td><td>EloorPlan_DWG</td><td>Peridential</td><td>Bedroom</td><td></td><td>8 00</td><td></td></t<>		D۵	EloorPlan_DWG	Peridential	Bedroom		8 00	
R3FloorPlan-DWGResidentialBedroom % of roomArea m2 % of room10.817.77 72%R4FloorPlan-DWGResidentialBedroomArea m2 % of room12.379.43 9.43R5FloorPlan-DWGResidentialLDArea m2 % of room17.4012.26 % of roomR6FloorPlan-DWGResidentialBedroomArea m2 % of room7.746.31 8.27%R7FloorPlan-DWGResidentialBedroomArea m2 % of room10.389.97 9.67%R8FloorPlan-DWGResidentialBedroomArea m2 % of room12.3110.37 9.67%R8FloorPlan-DWGResidentialBedroomArea m2 % of room12.3110.37 9.67%R9FloorPlan-DWGResidentialBedroomArea m2 % of room11.1610.21 9.67%R10FloorPlan-DWGResidentialLKDArea m2 % of room26.7525.60 9.66%R11FloorPlan-DWGResidentialBedroomArea m2 % of room8.826.60 9.67%R12FloorPlan-DWGResidentialBedroomArea m2 % of room8.827.56R13FloorPlan-DWGResidentialBedroomArea m2 % of room8.817.14 9.669R14FloorPlan-DWGResidentialBedroomArea m2 % of room8.827.72 9.67%R14FloorPlan-DWGResidentialBedroomArea m2 % of room8.827.19 9.670m <t< td=""><td></td><td>NZ</td><td>FIOU FIAII-DWG</td><td>Residential</td><td>Beuroom</td><td></td><td>8.90</td><td></td></t<>		NZ	FIOU FIAII-DWG	Residential	Beuroom		8.90	
$ \begin{array}{c c c c c c c c c c c c c c c c c c c $		R3	FloorPlan-DWG	Residential	Bedroom		10.81	
R4 FloorPlan-DWG Residential Bedroom Area m2 % of room 12.37 9.43 76% R5 FloorPlan-DWG Residential LD Area m2 % of room 17.40 12.26 R6 FloorPlan-DWG Residential Bedroom Area m2 % of room 7.74 6.31 R7 FloorPlan-DWG Residential Bedroom Area m2 % of room 10.38 9.97 R8 FloorPlan-DWG Residential Bedroom Area m2 % of room 10.38 9.97 R9 FloorPlan-DWG Residential Bedroom Area m2 % of room 12.31 10.37 R10 FloorPlan-DWG Residential Bedroom Area m2 % of room 26.75 25.60 % of room 96% Area m2 8.82 6.60 75% R11 FloorPlan-DWG Residential Bedroom Area m2 % of room 8.82 6.88 R12 FloorPlan-DWG Residential Bedroom Area m2 % of room 8.81 7.14 R13 FloorPlan-DWG Residential Bedroom Area m2 % of room 8.81 7.14 <td></td> <td>115</td> <td>Hoom an Dwo</td> <td>Residential</td> <td>Bedroom</td> <td></td> <td>10.01</td> <td></td>		115	Hoom an Dwo	Residential	Bedroom		10.01	
R5 FloorPlan-DWG Residential LD Area m2 % of room 17.40 12.26 R6 FloorPlan-DWG Residential Bedroom Area m2 % of room 7.74 6.31 R7 FloorPlan-DWG Residential Bedroom Area m2 % of room 7.74 6.31 R8 FloorPlan-DWG Residential Bedroom Area m2 % of room 10.38 9.97 R8 FloorPlan-DWG Residential Bedroom Area m2 % of room 10.38 9.97 R9 FloorPlan-DWG Residential Bedroom Area m2 % of room 10.37 96% R10 FloorPlan-DWG Residential Bedroom Area m2 % of room 26.75 25.60 R11 FloorPlan-DWG Residential Bedroom Area m2 % of room 8.82 6.88 R11 FloorPlan-DWG Residential Bedroom Area m2 % of room 8.82 6.88 R11 FloorPlan-DWG Residential Bedroom Area m2 % of room 8.82 6.88 R13 FloorPlan-DWG Residential Bedroom Area m2 % of room		R4	FloorPlan-DWG	Residential	Bedroom		12 37	
R5 FloorPlan-DWG Residential LD Area m2 % of room 17.40 12.26 R6 FloorPlan-DWG Residential Bedroom Area m2 % of room 7.74 6.31 R7 FloorPlan-DWG Residential Bedroom Area m2 % of room 10.38 9.97 R8 FloorPlan-DWG Residential Bedroom Area m2 % of room 10.38 9.97 R8 FloorPlan-DWG Residential Bedroom Area m2 % of room 10.38 9.97 R10 FloorPlan-DWG Residential Bedroom Area m2 % of room 10.37 84% R10 FloorPlan-DWG Residential LKD Area m2 % of room 26.75 25.60 R11 FloorPlan-DWG Residential Bedroom Area m2 % of room 8.82 6.88 R12 FloorPlan-DWG Residential Bedroom Area m2 % of room 8.82 7.74 R13 FloorPlan-DWG Residential Bedroom Area m2 % of room 8.81 7.14 R14 FloorPlan-DWG Residential Bedroom Area m2 % of room		114		Residential	Bedroom		12.57	
$ \begin{array}{c c c c c c c c c c c c c c c c c c c $		R5	FloorPlan-DWG	Residential	ID		17.40	
R6 FloorPlan-DWG Residential Bedroom Area m2 7.74 6.31 R7 FloorPlan-DWG Residential Bedroom Area m2 10.38 9.97 R8 FloorPlan-DWG Residential Bedroom Area m2 12.31 10.37 R8 FloorPlan-DWG Residential Bedroom Area m2 12.31 10.37 R9 FloorPlan-DWG Residential Bedroom Area m2 11.16 10.21 R10 FloorPlan-DWG Residential Bedroom Area m2 26.75 25.60 % of room 92% 96% 96% 96% 96% 96% R11 FloorPlan-DWG Residential Bedroom Area m2 8.82 6.88 R11 FloorPlan-DWG Residential Bedroom Area m2 8.82 6.88 R12 FloorPlan-DWG Residential Bedroom Area m2 8.81 7.14 R13 FloorPlan-DWG Residential Bedroom Area m2 8.81 7.14 % of room 779% 77%							27110	
R7FloorPlan-DWGResidentialBedroomArea m2 % of room10.389.97 % of roomR8FloorPlan-DWGResidentialBedroomArea m2 % of room10.3110.37R9FloorPlan-DWGResidentialBedroomArea m2 % of room11.1610.21R0FloorPlan-DWGResidentialBedroomArea m2 % of room11.1610.21R10FloorPlan-DWGResidentialLKDArea m2 % of room66.7525.60R11FloorPlan-DWGResidentialBedroomArea m2 % of room8.826.60R11FloorPlan-DWGResidentialBedroomArea m2 % of room8.826.60R12FloorPlan-DWGResidentialBedroomArea m2 % of room8.826.88R13FloorPlan-DWGResidentialBedroomArea m2 % of room11.278.69R14FloorPlan-DWGResidentialBedroomArea m2 % of room8.827.74R14FloorPlan-DWGResidentialBedroomArea m2 % of room8.847.14R15FloorPlan-DWGResidentialBedroomArea m2 % of room8.827.72% of room8.827.72 % of room8.827.727.72% of room8.827.72 % of room8.827.72% of room8.848.61 % of room8.827.72% of room8.827.72 % of room8.827.73R16<		R6	FloorPlan-DWG	Residential	Bedroom		7.74	
R8 FloorPlan-DWG Residential Bedroom Area m2 % of room 12.31 10.37 R9 FloorPlan-DWG Residential Bedroom Area m2 % of room 11.16 10.21 R10 FloorPlan-DWG Residential LKD Area m2 % of room 26.75 25.60 R11 FloorPlan-DWG Residential Bedroom Area m2 % of room 8.82 6.60 R11 FloorPlan-DWG Residential Bedroom Area m2 % of room 8.82 6.60 R12 FloorPlan-DWG Residential Bedroom Area m2 % of room 8.82 6.88 R13 FloorPlan-DWG Residential Bedroom Area m2 % of room 8.81 7.14 R14 FloorPlan-DWG Residential Bedroom Area m2 % of room 8.81 7.14 R15 FloorPlan-DWG Residential Bedroom Area m2 % of room 8.82 7.72 R16 FloorPlan-DWG Residential Bedroom Area m2 % of room 8.82 7.19 R17 FloorPlan-DWG Residential Bedroom Area m2 % of room								
R8 FloorPlan-DWG Residential Bedroom Area m2 % of room 12.31 10.37 R9 FloorPlan-DWG Residential Bedroom Area m2 % of room 11.16 10.21 R10 FloorPlan-DWG Residential LKD Area m2 % of room 26.75 25.60 R11 FloorPlan-DWG Residential Bedroom Area m2 % of room 8.82 6.60 R11 FloorPlan-DWG Residential Bedroom Area m2 % of room 8.82 6.60 R11 FloorPlan-DWG Residential Bedroom Area m2 % of room 8.82 6.60 R12 FloorPlan-DWG Residential Bedroom Area m2 % of room 8.82 6.88 R13 FloorPlan-DWG Residential Bedroom Area m2 % of room 8.81 7.14 R14 FloorPlan-DWG Residential Bedroom Area m2 % of room 8.82 7.72 R14 FloorPlan-DWG Residential Bedroom Area m2 % of room 8.82 7.14 R15 FloorPlan-DWG Residential Bedroom Area m2 % of room		R7	FloorPlan-DWG	Residential	Bedroom	Area m2	10.38	9.97
R9FloorPlan-DWGResidentialBedroomArea m2 (% of room)11.1610.21 (% of room)R10FloorPlan-DWGResidentialLKDArea m2 (% of room)26.7525.60R11FloorPlan-DWGResidentialBedroomArea m2 (% of room)8.826.60R11FloorPlan-DWGResidentialBedroomArea m2 (% of room)8.826.88R12FloorPlan-DWGResidentialBedroomArea m2 (% of room)8.826.88R13FloorPlan-DWGResidentialBedroomArea m2 (% of room)8.817.14R14FloorPlan-DWGResidentialBedroomArea m2 (% of room)8.817.14R14FloorPlan-DWGResidentialBedroomArea m2 (% of room)8.827.72R14FloorPlan-DWGResidentialBedroomArea m2 (% of room)8.827.72R15FloorPlan-DWGResidentialBedroomArea m2 (% of room)8.827.72R16FloorPlan-DWGResidentialBedroomArea m2 (% of room)8.827.19R17FloorPlan-DWGResidentialBedroomArea m2 (% of room)8.828.01 (% of room)8.82R18FloorPlan-DWGResidentialBedroomArea m2 (% of room)8.828.07 (% of room)92%R18FloorPlan-DWGResidentialBedroomArea m2 (% of room)8.828.07 (% of room)92%R19						% of room		96%
R9FloorPlan-DWGResidentialBedroomArea m2 % of room11.1610.21 92%R10FloorPlan-DWGResidentialLKDArea m2 % of room26.7525.60 96%R11FloorPlan-DWGResidentialBedroomArea m2 % of room8.826.60 75%R12FloorPlan-DWGResidentialBedroomArea m2 % of room8.826.88 75%R12FloorPlan-DWGResidentialBedroomArea m2 % of room8.826.88 75%R13FloorPlan-DWGResidentialBedroomArea m2 % of room8.817.14 8.69 77%R14FloorPlan-DWGResidentialBedroomArea m2 % of room8.827.72 8.81R15FloorPlan-DWGResidentialBedroomArea m2 % of room8.827.72 8.82R16FloorPlan-DWGResidentialBedroomArea m2 % of room8.827.14 8.82R16FloorPlan-DWGResidentialBedroomArea m2 % of room8.827.19 8.82R17FloorPlan-DWGResidentialBedroomArea m2 % of room8.828.07 92%R18FloorPlan-DWGResidentialBedroomArea m2 % of room8.828.07 92%R19FloorPlan-DWGResidentialBedroomArea m2 % of room8.828.07 92%R19FloorPlan-DWGResidentialBedroomArea m2 % of room8.828.07 92%R19Floo		R8	FloorPlan-DWG	Residential	Bedroom	Area m2	12.31	10.37
$ \begin{array}{cccccccccccccccccccccccccccccccccccc$						% of room		84%
R10FloorPlan-DWGResidentialLKDArea m2 % of room26.7525.60R11FloorPlan-DWGResidentialBedroomArea m2 % of room8.826.60% of room75%75%75%75%R12FloorPlan-DWGResidentialBedroomArea m2 % of room8.826.88R13FloorPlan-DWGResidentialBedroomArea m2 % of room8.826.88R13FloorPlan-DWGResidentialBedroomArea m2 % of room8.817.14R14FloorPlan-DWGResidentialBedroomArea m2 % of room8.827.72R14FloorPlan-DWGResidentialBedroomArea m2 % of room8.827.72R15FloorPlan-DWGResidentialBedroomArea m2 % of room8.827.72% of room8.827.72% of room8.827.14% of room8.827.72% of room8.847.14% of room8.827.72% of room8.827.72% of room8.827.19% of room8.827.19R16FloorPlan-DWGResidentialBedroomArea m2 % of room8.827.19R17FloorPlan-DWGResidentialBedroomArea m2 % of room8.828.07% of room8.827.19% of room% of room8.827.19% of room8.827.19% of room% of room92%R18		R9	FloorPlan-DWG	Residential	Bedroom	Area m2	11.16	10.21
R11FloorPlan-DWGResidentialBedroomArea m2 Area m2 % of room8.826.60 (5000)R12FloorPlan-DWGResidentialBedroomArea m2 % of room8.826.88 (5000)R13FloorPlan-DWGResidentialBedroomArea m2 % of room8.826.88 (5000)R13FloorPlan-DWGResidentialBedroomArea m2 % of room8.827.87 (5000)R14FloorPlan-DWGResidentialBedroomArea m2 % of room8.827.72 (5000)R14FloorPlan-DWGResidentialBedroomArea m2 % of room8.827.72 (5000)R15FloorPlan-DWGResidentialBedroomArea m2 % of room8.827.72 (5000)R16FloorPlan-DWGResidentialBedroomArea m2 % of room8.827.14 (5000)R17FloorPlan-DWGResidentialBedroomArea m2 % of room8.827.19 (5000)R18FloorPlan-DWGResidentialBedroomArea m2 % of room8.828.01 (5000)R18FloorPlan-DWGResidentialBedroomArea m2 % of room8.828.01 (5000)R19FloorPlan-DWGResidentialBedroomArea m2 % of room92%R20FloorPlan-DWGResidentialBedroomArea m2 % of room11.287.49 (% of roomR19FloorPlan-DWGResidentialBedroomArea m2 % of room10.383.56 <td></td> <td></td> <td></td> <td></td> <td></td> <td>% of room</td> <td></td> <td>92%</td>						% of room		92%
R11FloorPlan-DWGResidentialBedroomArea m2 % of room8.826.60R12FloorPlan-DWGResidentialBedroomArea m2 % of room8.826.88R13FloorPlan-DWGResidentialBedroomArea m2 % of room11.278.69R14FloorPlan-DWGResidentialBedroomArea m2 % of room8.817.14R15FloorPlan-DWGResidentialBedroomArea m2 % of room8.827.72R16FloorPlan-DWGResidentialBedroomArea m2 % of room8.827.72R17FloorPlan-DWGResidentialBedroomArea m2 % of room8.827.14R17FloorPlan-DWGResidentialBedroomArea m2 % of room8.827.19R17FloorPlan-DWGResidentialBedroomArea m2 % of room8.828.01R17FloorPlan-DWGResidentialBedroomArea m2 % of room8.828.01R18FloorPlan-DWGResidentialBedroomArea m2 % of room8.828.07R19FloorPlan-DWGResidentialBedroomArea m2 % of room8.828.07R19FloorPlan-DWGResidentialBedroomArea m2 % of room66%R20FloorPlan-DWGResidentialBedroomArea m2 % of room11.287.49R19FloorPlan-DWGResidentialBedroomArea m2 % of room10.383.56		R10	FloorPlan-DWG	Residential	LKD	Area m2	26.75	25.60
R12FloorPlan-DWGResidentialBedroomArea m28.826.88% of room78%78%78%78%78%R13FloorPlan-DWGResidentialBedroomArea m211.278.69% of room77%8.69% of room77%R14FloorPlan-DWGResidentialBedroomArea m28.817.14% of room70%88%81%81%81%R15FloorPlan-DWGResidentialBedroomArea m28.827.72% of room88%8167.1488%80188%R16FloorPlan-DWGResidentialBedroomArea m28.827.19% of room71%71%88%80180771%R17FloorPlan-DWGResidentialBedroomArea m28.828.07% of room88%81692%81880792%R18FloorPlan-DWGResidentialBedroomArea m28.828.07% of room92%819FloorPlan-DWGResidentialBedroomArea m28.827.49% of room66%82066%66%66%66%66%R20FloorPlan-DWGResidentialBedroomArea m210.383.56						% of room		96%
R12FloorPlan-DWGResidentialBedroomArea m2 % of room8.826.88 78%R13FloorPlan-DWGResidentialBedroomArea m2 % of room11.278.69 % of roomR14FloorPlan-DWGResidentialBedroomArea m2 % of room8.817.14 % of roomR15FloorPlan-DWGResidentialBedroomArea m2 % of room8.827.72 % of roomR15FloorPlan-DWGResidentialBedroomArea m2 % of room8.827.72 % of roomR16FloorPlan-DWGResidentialBedroomArea m2 % of room8.827.19 % of roomR17FloorPlan-DWGResidentialBedroomArea m2 % of room8.827.19 % of roomR18FloorPlan-DWGResidentialBedroomArea m2 % of room8.828.01 % of roomR19FloorPlan-DWGResidentialBedroomArea m2 % of room11.287.49 % of roomR20FloorPlan-DWGResidentialBedroomArea m2 % of room10.383.56		R11	FloorPlan-DWG	Residential	Bedroom		8.82	
R13FloorPlan-DWGResidentialBedroomArea m2 (of room)11.278.69 (of room)R14FloorPlan-DWGResidentialBedroomArea m2 (of room)8.817.14 (sof room)R15FloorPlan-DWGResidentialBedroomArea m2 (sof room)8.827.72 (sof room)R15FloorPlan-DWGResidentialBedroomArea m2 (sof room)8.827.72 (sof room)R16FloorPlan-DWGResidentialBedroomArea m2 (sof room)8.827.19 (sof room)R17FloorPlan-DWGResidentialBedroomArea m2 (sof room)8.827.19 (sof room)R17FloorPlan-DWGResidentialBedroomArea m2 (sof room)8.828.01 (sof room)R18FloorPlan-DWGResidentialBedroomArea m2 (sof room)8.828.07 (sof room)R19FloorPlan-DWGResidentialBedroomArea m2 (sof room)11.287.49 (sof room)R19FloorPlan-DWGResidentialBedroomArea m2 (sof room)11.287.49 (sof room)R20FloorPlan-DWGResidentialBedroomArea m2 (sof room)10.383.56								
R13FloorPlan-DWGResidentialBedroomArea m2 % of room11.278.69 77%R14FloorPlan-DWGResidentialBedroomArea m2 % of room8.817.14 81%R15FloorPlan-DWGResidentialBedroomArea m2 % of room8.827.72 88%R16FloorPlan-DWGResidentialBedroomArea m2 % of room8.827.72 88%R16FloorPlan-DWGResidentialBedroomArea m2 % of room8.827.19 88%R17FloorPlan-DWGResidentialBedroomArea m2 % of room8.827.19 82%R17FloorPlan-DWGResidentialBedroomArea m2 % of room8.828.01 92%R18FloorPlan-DWGResidentialBedroomArea m2 % of room8.828.07 92%R19FloorPlan-DWGResidentialBedroomArea m2 % of room8.827.49 % of roomR20FloorPlan-DWGResidentialBedroomArea m2 Area m210.383.56		R12	FloorPlan-DWG	Residential	Bedroom		8.82	
R14FloorPlan-DWGResidentialBedroomArea m2 % of room8.817.14 8.11R15FloorPlan-DWGResidentialBedroomArea m2 % of room8.827.72 88%R16FloorPlan-DWGResidentialBedroomArea m2 % of room8.827.72 88%R16FloorPlan-DWGResidentialBedroomArea m2 % of room11.288.01 71%R17FloorPlan-DWGResidentialBedroomArea m2 % of room8.827.19 82%R18FloorPlan-DWGResidentialBedroomArea m2 % of room8.828.07 92%R19FloorPlan-DWGResidentialBedroomArea m2 % of room8.827.49 66%R20FloorPlan-DWGResidentialBedroomArea m2 % of room11.287.49 66%R20FloorPlan-DWGResidentialBedroomArea m2 % of room10.383.56								
R14FloorPlan-DWGResidentialBedroomArea m2 % of room8.817.14 81%R15FloorPlan-DWGResidentialBedroomArea m2 % of room8.827.72 88%R16FloorPlan-DWGResidentialBedroomArea m2 % of room11.288.01 81%R17FloorPlan-DWGResidentialBedroomArea m2 % of room8.827.19 82%R17FloorPlan-DWGResidentialBedroomArea m2 % of room8.827.19 82%R18FloorPlan-DWGResidentialBedroomArea m2 % of room8.828.07 92%R19FloorPlan-DWGResidentialBedroomArea m2 % of room11.287.49 66%R20FloorPlan-DWGResidentialBedroomArea m2 Area m210.383.56		R13	FloorPlan-DWG	Residential	Bedroom		11.27	
R15FloorPlan-DWGResidentialBedroomArea m2 Area m2 % of room8.827.72 8.82R16FloorPlan-DWGResidentialBedroomArea m2 % of room11.288.01 71%R17FloorPlan-DWGResidentialBedroomArea m2 % of room8.827.19 82%R18FloorPlan-DWGResidentialBedroomArea m2 % of room8.828.07 92%R18FloorPlan-DWGResidentialBedroomArea m2 % of room8.828.07 92%R19FloorPlan-DWGResidentialBedroomArea m2 % of room11.287.49 66%R20FloorPlan-DWGResidentialBedroomArea m2 Area m210.383.56		D4.4		Desid 11	Ded		0.01	
R15FloorPlan-DWGResidentialBedroomArea m2 % of room8.827.72 88%R16FloorPlan-DWGResidentialBedroomArea m2 % of room11.288.01 71%R17FloorPlan-DWGResidentialBedroomArea m2 % of room8.827.19 82%R18FloorPlan-DWGResidentialBedroomArea m2 % of room8.828.07 92%R18FloorPlan-DWGResidentialBedroomArea m2 % of room8.828.07 92%R19FloorPlan-DWGResidentialBedroomArea m2 % of room11.287.49 66%R20FloorPlan-DWGResidentialBedroomArea m2 % of room10.383.56		K14	FIOOTPlan-DWG	Residential	Bedroom		8.81	
R16FloorPlan-DWGResidentialBedroomArea m2 (% of room)11.288.01 (% of room)R17FloorPlan-DWGResidentialBedroomArea m2 % of room)8.827.19 (% of room)R18FloorPlan-DWGResidentialBedroomArea m2 % of room)8.828.07 (% of room)R18FloorPlan-DWGResidentialBedroomArea m2 % of room)8.828.07 (% of room)R19FloorPlan-DWGResidentialBedroomArea m2 % of room)11.287.49 (% of room)R20FloorPlan-DWGResidentialBedroomArea m2 % of room)10.383.56		D1 F		Docidential	Dedre		0 01	
R16FloorPlan-DWGResidentialBedroomArea m2 % of room11.288.01 71%R17FloorPlan-DWGResidentialBedroomArea m2 % of room8.827.19 82%R18FloorPlan-DWGResidentialBedroomArea m2 % of room8.828.07 92%R19FloorPlan-DWGResidentialBedroomArea m2 % of room8.827.49 92%R19FloorPlan-DWGResidentialBedroomArea m2 % of room11.287.49 66%R20FloorPlan-DWGResidentialBedroomArea m2 % of room10.383.56		К12	FIOOPPIAN-DWG	Residential	Bearoom		8.82	
R17FloorPlan-DWGResidentialBedroomArea m2 Area m28.827.19 82%R18FloorPlan-DWGResidentialBedroomArea m2 % of room8.828.07 92%R19FloorPlan-DWGResidentialBedroomArea m2 % of room92% 66%R20FloorPlan-DWGResidentialBedroomArea m2 % of room11.287.49 66%R20FloorPlan-DWGResidentialBedroomArea m2 % of room10.383.56		D1 <i>6</i>	Electron DWC	Peridontial	Bodroom		11 70	
R17FloorPlan-DWGResidentialBedroomArea m2 % of room8.827.19 82%R18FloorPlan-DWGResidentialBedroomArea m2 % of room8.828.07 92%R19FloorPlan-DWGResidentialBedroomArea m2 % of room11.287.49 66%R20FloorPlan-DWGResidentialBedroomArea m2 % of room10.383.56		N10		NESIUEIILIdi	Beuroom		11.20	
R18FloorPlan-DWGResidentialBedroomArea m2 Area m28.828.07 92%R19FloorPlan-DWGResidentialBedroomArea m2 Area m211.287.49 66%R20FloorPlan-DWGResidentialBedroomArea m2 Area m210.383.56		R17	FloorPlan-DW/G	Residential	Bedroom		8 82	
R18FloorPlan-DWGResidentialBedroomArea m28.828.07R19FloorPlan-DWGResidentialBedroomArea m211.287.49% of room66%66%66%66%R20FloorPlan-DWGResidentialBedroomArea m210.383.56		111/		Residentia	Dearoon		0.02	
R19FloorPlan-DWGResidentialBedroomArea m2 % of room11.287.49 66%R20FloorPlan-DWGResidentialBedroomArea m210.383.56		R18	FloorPlan-DWG	Residential	Bedroom		8.82	
R19FloorPlan-DWGResidentialBedroomArea m211.287.49% of room% of room66%R20FloorPlan-DWGResidentialBedroomArea m210.383.56					_ 50.0011			
% of room66%R20FloorPlan-DWGResidentialBedroomArea m210.383.56		R19	FloorPlan-DWG	Residential	Bedroom		11.28	
R20 FloorPlan-DWG Residential Bedroom Area m2 10.38 3.56								
		R20	FloorPlan-DWG	Residential	Bedroom		10.38	



Floor Ref.	Room Ref.	Room Attribute	Property Type	Room Use.		Room Area	Lit Area Proposed
	R21	FloorPlan-DWG	Residential	Bedroom	Area m2	7.74	2.34
					% of room		30%
	R22	FloorPlan-DWG	Residential	LD	Area m2	17.40	4.02
					% of room		23%
	R23	FloorPlan-DWG	Residential	LD	Area m2	18.74	5.41
					% of room		29%
	R24	FloorPlan-DWG	Residential	Bedroom	Area m2	12.18	4.83
					% of room		40%
	R25	FloorPlan-DWG	Residential	Bedroom	Area m2	12.37	3.38
					% of room		27%
	R26	FloorPlan-DWG	Residential	Bedroom	Area m2	10.82	3.56
					% of room		33%
	R27	FloorPlan-DWG	Residential	Bedroom	Area m2	8.89	2.44
					% of room		27%
	R28	FloorPlan-DWG	Residential	LD	Area m2	22.08	3.77
					% of room		17%
Second	R1	FloorPlan-DWG	Residential	LKD	Area m2	28.23	27.38
					% of room		97%
	R2	FloorPlan-DWG	Residential	LKD	Area m2	26.75	25.75
					% of room		96%
	R3	FloorPlan-DWG	Residential	Bedroom	Area m2	11.16	10.69
					% of room		96%
	R4	FloorPlan-DWG	Residential	Bedroom	Area m2	12.31	11.95
					% of room		97%
	R5	FloorPlan-DWG	Residential	Bedroom	Area m2	10.38	10.28
					% of room		99%
	R6	FloorPlan-DWG	Residential	Bedroom	Area m2	7.74	7.46
					% of room		96%
	R7	FloorPlan-DWG	Residential	LD	Area m2	17.40	14.94
					% of room		86%
	R8	FloorPlan-DWG	Residential	LD	Area m2	17.40	14.91
					% of room		86%
	R9	FloorPlan-DWG	Residential	Bedroom	Area m2	7.74	7.45
					% of room		96%
	R10	FloorPlan-DWG	Residential	Bedroom	Area m2	10.38	10.28
					% of room		99%
	R11	FloorPlan-DWG	Residential	Bedroom	Area m2	12.31	11.90
					% of room		97%
	R12	FloorPlan-DWG	Residential	Bedroom	Area m2	11.16	10.71
					% of room		96%
	R13	FloorPlan-DWG	Residential	LKD	Area m2	26.81	25.72
					% of room		96%
	R14	FloorPlan-DWG	Residential	LKD	Area m2	28.23	26.05
					% of room		92%
	R15	FloorPlan-DWG	Residential	Bedroom	Area m2	8.89	2.91
					% of room		33%
	R16	FloorPlan-DWG	Residential	Bedroom	Area m2	10.81	3.66
					% of room		34%
	R17	FloorPlan-DWG	Residential	Bedroom	Area m2	12.37	4.35
					% of room		35%
	R18	FloorPlan-DWG	Residential	Bedroom	Area m2	13.03	4.62
					% of room		35%
	R19	FloorPlan-DWG	Residential	Bedroom	Area m2	9.17	3.17
					% of room		35%
	R20	FloorPlan-DWG	Residential	LD	Area m2	23.01	7.84
					% of room		34%
	R21	FloorPlan-DWG	Residential	LD	Area m2	23.01	8.62



% of room 3.7% 3.65 R22 FloorPlan-DWG Residential Bedroom Area m2 3.17 3.65 R23 FloorPlan-DWG Residential Bedroom Area m2 13.03 5.01 % of room 3.85 S.01 % of room 4.05 R24 FloorPlan-DWG Residential Bedroom Area m2 12.37 4.91 R25 FloorPlan-DWG Residential Bedroom Area m2 8.93 6.2 R26 FloorPlan-DWG Residential Bedroom Area m2 8.89 3.62 R2 FloorPlan-DWG Residential LKD Area m2 28.23 27.42 R3 FloorPlan-DWG Residential Bedroom Area m2 26.75 26.04 % of room 97% Sof room 97% 97% 97% 97% R3 FloorPlan-DWG Residential Bedroom Area m2 12.11 12.26 % of room 98% Area m2	Floor Ref.	Room Ref.	Room Attribute	Property Type	Room Use.		Room Area	Lit Area Proposed
R22 FloorPlan-DWG Residential Bedroom Are an2 9.17 3.65 R23 FloorPlan-DWG Residential Bedroom Area m2 13.03 5.01 R24 FloorPlan-DWG Residential Bedroom Area m2 12.37 4.91 R26 FloorPlan-DWG Residential Bedroom Area m2 10.81 4.51 % of room R26 FloorPlan-DWG Residential Bedroom Area m2 28.23 27.42 Third R1 FloorPlan-DWG Residential LKD Area m2 67.50 97% R2 FloorPlan-DWG Residential LKD Area m2 11.16 10.69 R3 FloorPlan-DWG Residential Bedroom Area m2 11.16 10.5% R4 FloorPlan-DWG Residential Bedroom Area m2 12.31 12.26 R5 FloorPlan-DWG Residential Bedroom Area m2 13.03 10.29 R6 FloorPlan-DWG Residential Bedroom Area m2 12.31 12.31 <tr< td=""><td></td><td></td><td></td><td></td><td></td><td>% of room</td><td></td><td></td></tr<>						% of room		
% of room 40% R23 FloorPlan-DWG Residential Bedroom Area m2 13.03 5.011 % of room 38% Storp 12.37 4.911 % of room 40% 40% 40% R25 FloorPlan-DWG Residential Bedroom Area m2 10.81 451 R26 FloorPlan-DWG Residential Bedroom Area m2 8.89 3.62 R26 FloorPlan-DWG Residential Ederoom Area m2 8.89 3.62 R2 FloorPlan-DWG Residential Edoroom Area m2 28.23 27.42 R3 FloorPlan-DWG Residential Bedroom Area m2 11.16 10.69 R4 FloorPlan-DWG Residential Bedroom Area m2 11.16 10.26 R6 FloorPlan-DWG Residential Bedroom Area m2 17.40 17.12 R6 FloorPlan-DWG Residential Bedroom Area m2 17.40 <td< td=""><td></td><td>R22</td><td>FloorPlan-DWG</td><td>Residential</td><td>Bedroom</td><td></td><td>9.17</td><td></td></td<>		R22	FloorPlan-DWG	Residential	Bedroom		9.17	
R23 FloorPlan-DWG Residential Bedroom Area m2 13.03 5.01 R24 FloorPlan-DWG Residential Bedroom Area m2 12.37 4.91 R25 FloorPlan-DWG Residential Bedroom Area m2 12.37 4.91 R26 FloorPlan-DWG Residential Bedroom Area m2 10.81 42% R26 FloorPlan-DWG Residential Bedroom Area m2 28.23 27.42 % of room 28.7 26.64 % of room 97% 97% R3 FloorPlan-DWG Residential Bedroom Area m2 26.75 26.04 % of room 97% % of room 97% 97% 97% 97% R3 FloorPlan-DWG Residential Bedroom Area m2 10.38 10.29 % of room 97% % of room 97% 97% 97% 97% R4 FloorPlan-DWG Residential Bedroom Area m2 10.31 10.29 % of room 98% 96 foorom 98% <td></td> <td></td> <td></td> <td></td> <td>Dearbonn</td> <td></td> <td>0.127</td> <td></td>					Dearbonn		0.127	
R24 FloorPlan-DWG Residential Bedroom Area m2 % of room 12.37 4.91 R25 FloorPlan-DWG Residential Bedroom Area m2 % of room 10.81 4.25 R26 FloorPlan-DWG Residential Bedroom Area m2 % of room 8.89 3.62 Third R1 FloorPlan-DWG Residential LKD Area m2 % of room 28.23 97% R2 FloorPlan-DWG Residential LKD Area m2 % of room 26.75 26.04 R3 FloorPlan-DWG Residential Bedroom Area m2 % of room 10.81 12.26 R4 FloorPlan-DWG Residential Bedroom Area m2 % of room 12.31 12.26 R4 FloorPlan-DWG Residential Bedroom Area m2 % of room 10.38 10.29 R5 FloorPlan-DWG Residential Bedroom Area m2 % of room 17.40 17.12 R6 FloorPlan-DWG Residential Bedroom Area m2 % of room 19% 10.29 R6 FloorPlan-DWG Residential Bedroom Area m2 % of room 17.40 17.13 R1 FloorPlan-DWG Residential Bedroom Area m2 % of room		R23	FloorPlan-DWG	Residential	Bedroom		13.03	
R24 FloorPlan-DWG Residential Bedroom Area m2 12.37 4.91 R25 FloorPlan-DWG Residential Bedroom Area m2 10.81 42% R26 FloorPlan-DWG Residential Bedroom Area m2 8.89 3.62 Third R1 FloorPlan-DWG Residential LKD Area m2 28.23 27.42 R3 FloorPlan-DWG Residential LKD Area m2 26.75 26.04 % of room 97% 97% 97% 97% 97% 97% R3 FloorPlan-DWG Residential Bedroom Area m2 11.16 10.69 % of room 96% 97% 97% 97% 97% 97% R4 FloorPlan-DWG Residential Bedroom Area m2 10.38 10.29 % of room 96% 86 FloorPlan-DWG Residential LD Area m2 17.40 17.12 % of room 98% 97 FloorPlan-DWG Residential Bedroom Area m2 17.40 17.13 <								
R25 FloorPlan-DWG Residential Bedroom Area m2 % of room 40% R26 FloorPlan-DWG Residential Bedroom Area m2 % of room 8.89 3.62 Third R1 FloorPlan-DWG Residential LKD Area m2 % of room 28.23 27.42 R2 FloorPlan-DWG Residential LKD Area m2 % of room 26.75 26.04 R3 FloorPlan-DWG Residential Bedroom Area m2 % of room 26.75 26.04 R4 FloorPlan-DWG Residential Bedroom Area m2 12.31 12.26 % of room 10.0% Residential Bedroom Area m2 10.38 10.29 % of room 10.38 10.29 % of room 99% 99% R5 FloorPlan-DWG Residential Bedroom Area m2 7.74 7.55 % of room 99% % of room 99% 98% 99% 98% 99% 98% 98% 99% R6 FloorPlan-DWG Residential Bedroom Area m2 7.74 7.55 % of room 98% 86 FloorPlan-DWG Residential D Area m2 7.74 7.55		R24	FloorPlan-DWG	Residential	Bedroom		12.37	
R25 FloorPlan-DWG Residential Bedroom Area m2 % of room 10.81 4.51 42% Third R1 FloorPlan-DWG Residential Bedroom Area m2 % of room 8.89 3.62 Third R1 FloorPlan-DWG Residential LKD Area m2 % of room 28.23 27.42 R2 FloorPlan-DWG Residential LKD Area m2 % of room 29.7% R3 FloorPlan-DWG Residential Bedroom Area m2 % of room 20.75 26.04 R4 FloorPlan-DWG Residential Bedroom Area m2 % of room 10.08 99% R5 FloorPlan-DWG Residential Bedroom Area m2 % of room 10.38 10.29 R6 FloorPlan-DWG Residential Bedroom Area m2 7.74 7.56 9% R7 FloorPlan-DWG Residential LD Area m2 17.40 17.13 R8 FloorPlan-DWG Residential Bedroom Area m2 17.40 35%					Dearbonn		12107	
$ \begin{array}{c c c c c c c c c c c c c c c c c c c $		R25	FloorPlan-DWG	Residential	Bedroom		10.81	
R26 FloorPlan-DWG Residential Bedroom Area m2 % of room 8.89 3.62 41% Third R1 FloorPlan-DWG Residential LKD Area m2 % of room 28.23 27.42 % of room R2 FloorPlan-DWG Residential LKD Area m2 % of room 26.75 26.04 R3 FloorPlan-DWG Residential Bedroom Area m2 % of room 23.1 12.26 R4 FloorPlan-DWG Residential Bedroom Area m2 % of room 100% R5 FloorPlan-DWG Residential Bedroom Area m2 % of room 10.05% R6 FloorPlan-DWG Residential Bedroom Area m2 % of room 17.40 7.56 R7 FloorPlan-DWG Residential LD Area m2 % of room 17.40 7.55 R8 FloorPlan-DWG Residential Bedroom Area m2 % of room 10.28 10.29 R11 FloorPlan-DWG Residential Bedroom Area m2 Area m2 12.31 12.26 <td< td=""><td></td><td></td><td></td><td></td><td></td><td></td><td></td><td></td></td<>								
Third R1 FloorPlan-DWG Residential LKD Area m2 28.23 27.42 R2 FloorPlan-DWG Residential LKD Area m2 26.75 26.04 R3 FloorPlan-DWG Residential Bedroom Area m2 11.16 11.069 R4 FloorPlan-DWG Residential Bedroom Area m2 12.31 12.26 R4 FloorPlan-DWG Residential Bedroom Area m2 10.38 10.29 R5 FloorPlan-DWG Residential Bedroom Area m2 17.40 7.74 7.56 % of room 99% R6 FloorPlan-DWG Residential LD Area m2 17.40 17.12 % of room 98% So froom 98% 10.38 10.29 % of room 98% R10 FloorPlan-DWG Residential Bedroom Area m2 17.40 17.13 R10 FloorPlan-DWG Residential Bedroom Area m2 10.38 10.29 <td></td> <td>R26</td> <td>FloorPlan-DWG</td> <td>Residential</td> <td>Bedroom</td> <td></td> <td>8 89</td> <td></td>		R26	FloorPlan-DWG	Residential	Bedroom		8 89	
ThirdR1FloorPlan-DWGResidentialLKDArea m2 % of room28.2.327.42 97%R2FloorPlan-DWGResidentialLKDArea m2 % of room26.7526.04 97%R3FloorPlan-DWGResidentialBedroomArea m2 % of room11.1610.69 96%R4FloorPlan-DWGResidentialBedroomArea m2 % of room12.3112.26 96%R5FloorPlan-DWGResidentialBedroomArea m2 % of room10.00%R6FloorPlan-DWGResidentialBedroomArea m2 % of room7.747.36 98%R7FloorPlan-DWGResidentialLDArea m2 % of room17.4017.12 98%R8FloorPlan-DWGResidentialLDArea m2 % of room17.4017.12 98%R9FloorPlan-DWGResidentialBedroomArea m2 % of room10.3810.29 96%R10FloorPlan-DWGResidentialBedroomArea m2 % of room10.3810.29 96%R11FloorPlan-DWGResidentialBedroomArea m2 % of room11.1610.72 % of room96%R12FloorPlan-DWGResidentialEdroomArea m2 % of room26.8126.81 96%R14FloorPlan-DWGResidentialEdroomArea m2 % of room28.2326.60 % of roomR13FloorPlan-DWGResidentialEdroomArea m2 % of room28.2326.60 % of roomR14					Dearbonn		0.00	
$ \begin{array}{c c c c c c c c c c c c c c c c c c c $	Third	R1	FloorPlan-DWG	Residential	IKD		28.23	
R2FloorPlan-DWGResidentialLKDArea m2 % of room % of room26.7526.04 % of room \$66%R3FloorPlan-DWGResidentialBedroomArea m2 % of room11.1610.69 \$66%R4FloorPlan-DWGResidentialBedroomArea m2 % of room12.3112.26 \$100%R5FloorPlan-DWGResidentialBedroomArea m2 % of room10.3810.29 \$99%R6FloorPlan-DWGResidentialBedroomArea m2 % of room7.747.56 \$98%R7FloorPlan-DWGResidentialLDArea m2 % of room17.4017.12 \$98%R8FloorPlan-DWGResidentialLDArea m2 % of room17.4017.13 \$98%R9FloorPlan-DWGResidentialBedroomArea m2 % of room10.3810.29 \$98%R10FloorPlan-DWGResidentialBedroomArea m2 % of room11.1610.72 \$96%R11FloorPlan-DWGResidentialBedroomArea m2 % of room11.1610.72 \$96%R12FloorPlan-DWGResidentialBedroomArea m2 % of room12.3112.26 \$96%R12FloorPlan-DWGResidentialLKDArea m2 \$6 room10.3810.29 \$96%R14FloorPlan-DWGResidentialEdroomArea m2 \$6 room12.3112.26 \$6 roomR15FloorPlan-DWGResidentialEdroomArea m2 \$6 room12.3112.26 \$6 room					2112		20.20	
\Re of room 97% Area m2 97% Area m2 97% Area m2 97% Area m2R3FloorPlan-DWGResidentialBedroomArea m2 X of room 11.16 96% 10.09 96%R4FloorPlan-DWGResidentialBedroomArea m2 X of room 12.31 99% 12.26 80R5FloorPlan-DWGResidentialBedroomArea m2 X of room 10.38 99%R6FloorPlan-DWGResidentialBedroomArea m2 X of room 7.74 98%R7FloorPlan-DWGResidentialLDArea m2 X of room 17.40 98%R8FloorPlan-DWGResidentialLDArea m2 X of room 17.40 98%R9FloorPlan-DWGResidentialBedroomArea m2 X of room 7.74 98%R10FloorPlan-DWGResidentialBedroomArea m2 X of room 17.40 98%R11FloorPlan-DWGResidentialBedroomArea m2 X of room 10.38 99%R12FloorPlan-DWGResidentialBedroomArea m2 X of room 12.31 99%R13FloorPlan-DWGResidentialBedroomArea m2 X of room 12.31 99%R14FloorPlan-DWGResidentialLKDArea m2 X of room 28.23 96%R15FloorPlan-DWGResidentialBedroomArea m2 X of room 28.23 96%R14FloorPlan-DWGResidentialBedroomArea m2 X of room 28.33 96%R15 <t< td=""><td></td><td>R2</td><td>FloorPlan-DWG</td><td>Residential</td><td>IKD</td><td></td><td>26 75</td><td></td></t<>		R2	FloorPlan-DWG	Residential	IKD		26 75	
R3FloorPlan-DWGResidentialBedroomArea m2 $\%$ of room11.1610.69 96%R4FloorPlan-DWGResidentialBedroomArea m2 $\%$ of room12.3112.26 100%R5FloorPlan-DWGResidentialBedroomArea m2 $\%$ of room10.3810.29 99%R6FloorPlan-DWGResidentialBedroomArea m2 $\%$ of room7.747.55 98%R7FloorPlan-DWGResidentialLDArea m2 $\%$ of room17.4017.12 98%R8FloorPlan-DWGResidentialLDArea m2 $\%$ of room17.4017.13 98%R9FloorPlan-DWGResidentialBedroomArea m2 $\%$ of room10.3810.29 98%R10FloorPlan-DWGResidentialBedroomArea m2 $\%$ of room17.4017.13 98%R10FloorPlan-DWGResidentialBedroomArea m2 $\%$ of room10.3810.29 98%R11FloorPlan-DWGResidentialBedroomArea m2 $\%$ of room10.0%R12FloorPlan-DWGResidentialBedroomArea m2 $\%$ of room10.0%R13FloorPlan-DWGResidentialLKDArea m2 $\%$ of room26.8126.81 26.81R14FloorPlan-DWGResidentialBedroomArea m2 $\%$ of room10.814.48 $\%$ of roomR15FloorPlan-DWGResidentialBedroomArea m2 $\%$ of room10.814.48 $\%$ of roomR14FloorPlan					2112		2000	
$ \begin{array}{c c c c c c c c c c c c c c c c c c c $		R3	FloorPlan-DWG	Residential	Bedroom		11.16	
R4 FloorPlan-DWG Residential Bedroom Area m2 % of room 12.31 12.26 R5 FloorPlan-DWG Residential Bedroom Area m2 % of room 10.38 10.29 R6 FloorPlan-DWG Residential Bedroom Area m2 % of room 7.74 7.56 R7 FloorPlan-DWG Residential LD Area m2 % of room 17.40 17.12 88 FloorPlan-DWG Residential LD Area m2 % of room 17.40 17.13 89 FloorPlan-DWG Residential Bedroom Area m2 % of room 17.40 17.13 80 FloorPlan-DWG Residential Bedroom Area m2 % of room 17.40 17.13 810 FloorPlan-DWG Residential Bedroom Area m2 % of room 10.38 10.29 811 FloorPlan-DWG Residential Bedroom Area m2 % of room 12.31 12.26 811 FloorPlan-DWG Residential Bedroom Area m2 % of room 10.0% 12.26 813 FloorPlan-DWG Residential LD Area m2 % of room <td></td> <td></td> <td></td> <td></td> <td>Dearbonn</td> <td></td> <td>11.10</td> <td></td>					Dearbonn		11.10	
$\begin{array}{c c c c c c c c c c c c c c c c c c c $		R4	FloorPlan-DWG	Residential	Bedroom		12.31	
R5 FloorPlan-DWG Residential Bedroom Area m2 % of room 10.38 10.29 R6 FloorPlan-DWG Residential Bedroom Area m2 % of room 7.74 7.56 R7 FloorPlan-DWG Residential LD Area m2 % of room 17.40 17.12 R8 FloorPlan-DWG Residential LD Area m2 % of room 17.40 17.13 R9 FloorPlan-DWG Residential Bedroom Area m2 % of room 17.40 17.13 R10 FloorPlan-DWG Residential Bedroom Area m2 % of room 10.38 10.29 R11 FloorPlan-DWG Residential Bedroom Area m2 % of room 10.38 10.29 R11 FloorPlan-DWG Residential Bedroom Area m2 % of room 10.38 10.29 R11 FloorPlan-DWG Residential Bedroom Area m2 % of room 11.16 10.72 R12 FloorPlan-DWG Residential Bedroom Area m2 % of room 28.23 26.60 R13 FloorPlan-DWG Residential Bedroom Area m2 % of r				Residential	Dearboin		12.51	
$ \begin{array}{c c c c c c c c c c c c c c c c c c c $		R5	FloorPlan-DWG	Residential	Bedroom		10 38	
R6 FloorPlan-DWG Residential Bedroom Area m2 % of room 7.74 7.56 R7 FloorPlan-DWG Residential LD Area m2 % of room 17.40 17.12 R8 FloorPlan-DWG Residential LD Area m2 % of room 17.40 17.13 R9 FloorPlan-DWG Residential Bedroom Area m2 % of room 17.40 17.13 R10 FloorPlan-DWG Residential Bedroom Area m2 % of room 10.38 10.29 R11 FloorPlan-DWG Residential Bedroom Area m2 % of room 12.31 12.26 % 0 froom 11.16 10.72 % of room 99% 100% R11 FloorPlan-DWG Residential Bedroom Area m2 % of room 10.0% R12 FloorPlan-DWG Residential LKD Area m2 % of room 98% R13 FloorPlan-DWG Residential Bedroom Area m2 % of room 94% R15 FloorPlan-DWG Residential Bedroom Area m2 % of room 1.81 4.48 % of room 40%		No		Residential	Dearboin		10.50	
$ \begin{array}{c c c c c c c c c c c c c c c c c c c $		R6	EloorPlan-DWG	Residential	Bedroom		7 74	
$ \begin{array}{cccccccccccccccccccccccccccccccccccc$					Dearbonn			
$\begin{array}{c c c c c c c c c c c c c c c c c c c $		R7	EloorPlan-DWG	Residential	ID		17 40	
R8 FloorPlan-DWG Residential LD Area m2 17.40 17.13 R9 FloorPlan-DWG Residential Bedroom Area m2 7.74 7.55 R10 FloorPlan-DWG Residential Bedroom Area m2 10.38 10.29 R10 FloorPlan-DWG Residential Bedroom Area m2 10.38 10.29 R11 FloorPlan-DWG Residential Bedroom Area m2 12.31 12.26 % of room More and Area m2 11.16 10.72 100% R12 FloorPlan-DWG Residential Bedroom Area m2 26.81 26.18 R13 FloorPlan-DWG Residential LKD Area m2 28.23 26.60 % of room 98% 98% 94% 94% 94% 94% R14 FloorPlan-DWG Residential Bedroom Area m2 8.89 3.57 % of room 410% 448 % of room 40% 448 448 R15 FloorPlan-DWG Residential Bedroom							27110	
R9FloorPlan-DWGResidentialBedroomArea m2 M of room7.747.55 M of om 98%R10FloorPlan-DWGResidentialBedroomArea m2 M of room10.3810.29 99%R11FloorPlan-DWGResidentialBedroomArea m2 M of room12.3112.26 100%R11FloorPlan-DWGResidentialBedroomArea m2 M of room11.16100%R12FloorPlan-DWGResidentialLKDArea m2 M of room26.8126.18 98%R13FloorPlan-DWGResidentialLKDArea m2 M of room28.60 98%28.60R14FloorPlan-DWGResidentialBedroomArea m2 M of room28.60 94%28.60R15FloorPlan-DWGResidentialBedroomArea m2 M of room3.57 M of room40%R15FloorPlan-DWGResidentialBedroomArea m2 M of room4.48R17FloorPlan-DWGResidentialBedroomArea m2 M of room4.48R17FloorPlan-DWGResidentialBedroomArea m2 M of room4.2%R18FloorPlan-DWGResidentialBedroomArea m2 M of room5.7%R20FloorPlan-DWGResidentialBedroomArea m2 M of room5.62R21FloorPlan-DWGResidentialLDArea m2 M of room6.62R21FloorPlan-DWGResidentialLDArea m2 M of room6.57R21FloorPlan-DWG		R8	FloorPlan-DWG	Residential	ID		17.40	
R9 FloorPlan-DWG Residential Bedroom Area m2 % of room 7.74 7.55 R10 FloorPlan-DWG Residential Bedroom Area m2 % of room 10.38 10.29 R11 FloorPlan-DWG Residential Bedroom Area m2 % of room 12.31 12.26 R12 FloorPlan-DWG Residential Bedroom Area m2 % of room 100% R13 FloorPlan-DWG Residential LKD Area m2 % of room 26.81 26.18 R14 FloorPlan-DWG Residential LKD Area m2 % of room 98% R14 FloorPlan-DWG Residential Bedroom Area m2 % of room 98% R15 FloorPlan-DWG Residential Bedroom Area m2 % of room 10.81 4.48 R16 FloorPlan-DWG Residential Bedroom Area m2 % of room 10.81 4.48 R17 FloorPlan-DWG Residential Bedroom Area m2 % of room 11.90 6.42 R18 FloorPlan-DWG Residential Bedroom Area m2 % of room 11.90 5.16 <							27110	
$ \begin{array}{c c c c c c c c c c c c c c c c c c c $		R9	FloorPlan-DWG	Residential	Bedroom		7.74	
R10 FloorPlan-DWG Residential Bedroom Area m2 10.38 10.29 R11 FloorPlan-DWG Residential Bedroom Area m2 12.31 12.26 R11 FloorPlan-DWG Residential Bedroom Area m2 11.16 10.72 R12 FloorPlan-DWG Residential Bedroom Area m2 11.16 10.72 R13 FloorPlan-DWG Residential LKD Area m2 26.81 26.18 R14 FloorPlan-DWG Residential LKD Area m2 28.23 26.60 R15 FloorPlan-DWG Residential Bedroom Area m2 8.89 3.57 % of room 94% 40% 40% 40% 40% R15 FloorPlan-DWG Residential Bedroom Area m2 10.81 4.48 % of room 40% 40% 40% 40% 44% 44% R16 FloorPlan-DWG Residential Bedroom Area m2 10.81 4.48 % of room 41% 44% 51.64 54%								
$\begin{array}{c c c c c c c c c c c c c c c c c c c $		R10	FloorPlan-DWG	Residential	Bedroom		10.38	
R11FloorPlan-DWGResidentialBedroomArea m2 % of room12.3112.26R12FloorPlan-DWGResidentialBedroomArea m2 % of room11.1610.72R13FloorPlan-DWGResidentialLKDArea m2 % of room26.8126.18R14FloorPlan-DWGResidentialLKDArea m2 % of room28.2326.60R15FloorPlan-DWGResidentialBedroomArea m2 % of room8.893.57R16FloorPlan-DWGResidentialBedroomArea m2 % of room8.893.57R16FloorPlan-DWGResidentialBedroomArea m2 % of room10.814.48R17FloorPlan-DWGResidentialBedroomArea m2 % of room12.375.16R18FloorPlan-DWGResidentialBedroomArea m2 % of room11.906.42R18FloorPlan-DWGResidentialBedroomArea m2 % of room12.607.20R19FloorPlan-DWGResidentialBedroomArea m2 % of room12.607.20R20FloorPlan-DWGResidentialBedroomArea m2 % of room16.626.45% of room11%14%14%14%14%R21FloorPlan-DWGResidentialBedroomArea m2 % of room16.626.45% of room16.626.45% of room14%14%R21FloorPlan-DWGResidentialLDArea m2 % of roo								
$ \begin{array}{c c c c c c c c c c c c c c c c c c c $		R11	FloorPlan-DWG	Residential	Bedroom		12.31	
R12 FloorPlan-DWG Residential Bedroom Area m2 11.16 10.72 R13 FloorPlan-DWG Residential LKD Area m2 26.81 26.18 R14 FloorPlan-DWG Residential LKD Area m2 28.23 26.60 R15 FloorPlan-DWG Residential LKD Area m2 8.89 3.57 R16 FloorPlan-DWG Residential Bedroom Area m2 10.81 4.48 R16 FloorPlan-DWG Residential Bedroom Area m2 10.81 4.48 R17 FloorPlan-DWG Residential Bedroom Area m2 10.81 4.48 R17 FloorPlan-DWG Residential Bedroom Area m2 12.37 5.16 K17 FloorPlan-DWG Residential Bedroom Area m2 11.90 6.42 K18 FloorPlan-DWG Residential Bedroom Area m2 11.90 6.42 K19 FloorPlan-DWG Residential LD Area m2 16.62 6.75 K0 forom								
R13FloorPlan-DWGResidentialLKDArea m2 % of room26.8126.18R14FloorPlan-DWGResidentialLKDArea m2 % of room28.2326.60R15FloorPlan-DWGResidentialBedroomArea m2 % of room8.893.57R16FloorPlan-DWGResidentialBedroomArea m2 % of room10.814.48R16FloorPlan-DWGResidentialBedroomArea m2 % of room10.814.48R17FloorPlan-DWGResidentialBedroomArea m2 % of room12.375.16R18FloorPlan-DWGResidentialBedroomArea m2 % of room11.906.42R18FloorPlan-DWGResidentialBedroomArea m2 % of room12.607.20R19FloorPlan-DWGResidentialBedroomArea m2 % of room16.626.75R20FloorPlan-DWGResidentialLDArea m2 % of room16.626.75R21FloorPlan-DWGResidentialLDArea m2 % of room16.626.45% of room39%39%39%39%		R12	FloorPlan-DWG	Residential	Bedroom		11.16	
R13FloorPlan-DWGResidentialLKDArea m2 % of room26.8126.18R14FloorPlan-DWGResidentialLKDArea m2 % of room28.2326.60% of room94%94%94%R15FloorPlan-DWGResidentialBedroomArea m2 % of room8.893.57% of room40%40%40%40%R16FloorPlan-DWGResidentialBedroomArea m2 % of room10.814.48% of room10.814.4840%41%42%R17FloorPlan-DWGResidentialBedroomArea m2 % of room12.375.16R18FloorPlan-DWGResidentialBedroomArea m2 % of room11.906.42R19FloorPlan-DWGResidentialBedroomArea m2 % of room11.9057%R20FloorPlan-DWGResidentialLDArea m2 % of room16.626.75% of room11%41%41%41%R21FloorPlan-DWGResidentialLDArea m2 % of room645% of room16.626.45% of room41%						% of room		96%
R14FloorPlan-DWGResidentialLKDArea m2 (% of room)28.2326.60 (% of room)R15FloorPlan-DWGResidentialBedroomArea m2 (% of room)8.893.57 (% of room)R16FloorPlan-DWGResidentialBedroomArea m2 (% of room)10.814.48 (% of room)R17FloorPlan-DWGResidentialBedroomArea m2 (% of room)12.375.16 (% of room)R17FloorPlan-DWGResidentialBedroomArea m2 (% of room)11.906.42 (% of room)R18FloorPlan-DWGResidentialBedroomArea m2 (% of room)11.906.42 (% of room)R19FloorPlan-DWGResidentialBedroomArea m2 (% of room)12.607.20 (% of room)R20FloorPlan-DWGResidentialLDArea m2 (% of room)16.626.75 (% of room)R21FloorPlan-DWGResidentialLDArea m2 (% of room)16.626.45 (% of room)R21FloorPlan-DWGResidentialLDArea m2 (% of room)16.626.45 (% of room)		R13	FloorPlan-DWG	Residential	LKD		26.81	
R15FloorPlan-DWGResidentialBedroomArea m2 % of room8.893.57 40%R16FloorPlan-DWGResidentialBedroomArea m2 % of room10.814.48 4.48 % of roomR17FloorPlan-DWGResidentialBedroomArea m2 % of room12.375.16 42%R18FloorPlan-DWGResidentialBedroomArea m2 % of room11.906.42 54%R19FloorPlan-DWGResidentialBedroomArea m2 % of room12.607.20 57%R20FloorPlan-DWGResidentialLDArea m2 % of room16.626.75 % of roomR21FloorPlan-DWGResidentialLDArea m2 % of room16.626.45 % of roomR21FloorPlan-DWGResidentialLDArea m2 % of room16.626.45 % of roomR21FloorPlan-DWGResidentialLDArea m2 % of room16.626.45 % of room						% of room		
R15 FloorPlan-DWG Residential Bedroom Area m2 8.89 3.57 R16 FloorPlan-DWG Residential Bedroom Area m2 10.81 4.48 R17 FloorPlan-DWG Residential Bedroom Area m2 12.37 5.16 R17 FloorPlan-DWG Residential Bedroom Area m2 11.90 6.42 R18 FloorPlan-DWG Residential Bedroom Area m2 11.90 6.42 R19 FloorPlan-DWG Residential Bedroom Area m2 12.60 7.20 R20 FloorPlan-DWG Residential Bedroom Area m2 16.62 6.75 % of room 6.41 LD Area m2 16.62 6.75 % of room 41% 11.90 41% 11.90 41% R20 FloorPlan-DWG Residential LD Area m2 16.62 6.75 % of room 41% 16.62 6.45 % of room 39% 39%		R14	FloorPlan-DWG	Residential	LKD	Area m2	28.23	26.60
R16FloorPlan-DWGResidentialBedroomArea m2 Area m210.814.48 4.48 % of roomR17FloorPlan-DWGResidentialBedroomArea m2 % of room12.375.16 42%R18FloorPlan-DWGResidentialBedroomArea m2 % of room11.906.42 54%R19FloorPlan-DWGResidentialBedroomArea m2 % of room12.607.20 57%R20FloorPlan-DWGResidentialLDArea m2 % of room16.626.75 6.75 % of room41%R21FloorPlan-DWGResidentialLDArea m2 % of room16.626.45 39%						% of room		94%
R16FloorPlan-DWGResidentialBedroomArea m210.814.48R17FloorPlan-DWGResidentialBedroomArea m212.375.16% of room12.375.16% of room42%R18FloorPlan-DWGResidentialBedroomArea m211.906.42R19FloorPlan-DWGResidentialBedroomArea m212.607.20% of room54%57%57%57%R20FloorPlan-DWGResidentialLDArea m216.626.75% of room41%41%41%41%R21FloorPlan-DWGResidentialLDArea m216.626.45% of room39%39%39%39%39%		R15	FloorPlan-DWG	Residential	Bedroom	Area m2	8.89	3.57
R17FloorPlan-DWGResidentialBedroomArea m2 (Mof room)12.375.16 (Mof room)R18FloorPlan-DWGResidentialBedroomArea m2 (Mof room)11.906.42 (Mof room)R19FloorPlan-DWGResidentialBedroomArea m2 (Mof room)12.607.20 (Mof room)R20FloorPlan-DWGResidentialLDArea m2 (Mof room)16.626.75 (Mof room)R20FloorPlan-DWGResidentialLDArea m2 (Mof room)16.626.75 (Mof room)R21FloorPlan-DWGResidentialLDArea m2 (Mof room)16.626.45 (Mof room)R21FloorPlan-DWGResidentialLDArea m2 (Mof room)16.62 <td></td> <td></td> <td></td> <td></td> <td></td> <td>% of room</td> <td></td> <td>40%</td>						% of room		40%
R17 FloorPlan-DWG Residential Bedroom Area m2 12.37 5.16 % of room 42% R18 FloorPlan-DWG Residential Bedroom Area m2 11.90 6.42 % of room % of room 54% 54% 54% 54% R19 FloorPlan-DWG Residential Bedroom Area m2 12.60 7.20 % of room % of room 57% 57% 57% 57% R20 FloorPlan-DWG Residential LD Area m2 16.62 6.75 % of room 41% 41% 11% 11% 11% 11% R21 FloorPlan-DWG Residential LD Area m2 16.62 6.45 % of room 39% 39% 39% 39% 39%		R16	FloorPlan-DWG	Residential	Bedroom	Area m2	10.81	
R18FloorPlan-DWGResidentialBedroomArea m2 % of room11.906.42 6.42 % of roomR19FloorPlan-DWGResidentialBedroomArea m2 % of room12.607.20 57%R20FloorPlan-DWGResidentialLDArea m2 % of room16.626.75 41%R21FloorPlan-DWGResidentialLDArea m2 % of room16.626.45 39%						% of room		41%
R18 FloorPlan-DWG Residential Bedroom Area m2 11.90 6.42 R19 FloorPlan-DWG Residential Bedroom Area m2 12.60 7.20 % of room % of room % of room 57% 57% R20 FloorPlan-DWG Residential LD Area m2 16.62 6.75 % of room 16.62 6.45 % of room 41% R21 FloorPlan-DWG Residential LD Area m2 16.62 6.45 % of room 39% 39% 39% 39% 39%		R17	FloorPlan-DWG	Residential	Bedroom	Area m2	12.37	5.16
R19FloorPlan-DWGResidentialBedroomArea m2 % of room12.607.20 57%R20FloorPlan-DWGResidentialLDArea m2 % of room16.626.75 41%R21FloorPlan-DWGResidentialLDArea m2 % of room16.626.45 39%						% of room		42%
R19FloorPlan-DWGResidentialBedroomArea m212.607.20% of room% of room57%R20FloorPlan-DWGResidentialLDArea m216.626.75% of room41%R21FloorPlan-DWGResidentialLDArea m216.626.45% of room39%		R18	FloorPlan-DWG	Residential	Bedroom	Area m2	11.90	6.42
R20FloorPlan-DWGResidentialLDArea m216.626.75% of room41%R21FloorPlan-DWGResidentialLDArea m216.626.45% of room39%						% of room		54%
R20FloorPlan-DWGResidentialLDArea m216.626.75% of room41%R21FloorPlan-DWGResidentialLDArea m216.626.45% of room39%		R19	FloorPlan-DWG	Residential	Bedroom	Area m2	12.60	7.20
% of room41%R21FloorPlan-DWGResidentialLDArea m216.626.45% of room39%						% of room		57%
R21 FloorPlan-DWG Residential LD Area m2 16.62 6.45 % of room 39%		R20	FloorPlan-DWG	Residential	LD	Area m2	16.62	6.75
% of room 39%						% of room		41%
		R21	FloorPlan-DWG	Residential	LD	Area m2	16.62	6.45
R22 FloorPlan-DWG Residential Bedroom Area m2 12.60 7.38						% of room		39%
		R22	FloorPlan-DWG	Residential	Bedroom	Area m2	12.60	7.38
% of room 59%						% of room		59%
R23 FloorPlan-DWG Residential Bedroom Area m2 11.90 7.18		R23	FloorPlan-DWG	Residential	Bedroom	Area m2	11.90	7.18
% of room 60%						% of room		60%



Floor Ref.	Room Ref.	Room Attribute	Property Type	Room Use.		Room Area	Lit Area Proposed
	R24	FloorPlan-DWG	Residential	Bedroom	Area m2	12.37	6.00
				Dearoom	% of room	12107	48%
	R25	FloorPlan-DWG	Residential	Bedroom	Area m2	10.81	5.62
					% of room		52%
	R26	FloorPlan-DWG	Residential	Bedroom	Area m2	8.89	4.52
					% of room		51%
Fourth	R1	FloorPlan-DWG	Residential	LKD	Area m2	28.23	27.44
					% of room		97%
	R2	FloorPlan-DWG	Residential	LKD	Area m2	26.75	26.47
					% of room		99%
	R3	FloorPlan-DWG	Residential	Bedroom	Area m2	11.16	10.69
					% of room		96%
	R4	FloorPlan-DWG	Residential	Bedroom	Area m2	12.31	12.26
					% of room		100%
	R5	FloorPlan-DWG	Residential	Bedroom	Area m2	10.38	10.29
	_				% of room		99%
	R6	FloorPlan-DWG	Residential	Bedroom	Area m2	7.74	7.56
					% of room		98%
	R7	FloorPlan-DWG	Residential	LD	Area m2	17.40	17.22
					% of room	27110	99%
	R8	FloorPlan-DWG	Residential	LD	Area m2	17.40	17.23
	No		Residential	20	% of room	17.10	99%
	R9	FloorPlan-DWG	Residential	Bedroom	Area m2	7.74	7.55
	N.S		Residential	Bedroom	% of room	7.74	98%
	R10	FloorPlan-DWG	Residential	Bedroom	Area m2	10.38	10.29
	NIU		Residential	beuroom	% of room	10.50	99%
	R11	FloorPlan-DWG	Residential	Bedroom	Area m2	12.31	12.26
	NII	11001Flail-DWO	Residential	Bedroom	% of room	12.51	100%
	R12	FloorPlan-DWG	Residential	Bedroom	Area m2	11.16	10.72
	N12	11001Flail-DWO	Residential	Bedroom	% of room	11.10	96%
	R13	FloorPlan-DWG	Residential	LKD	Area m2	26.81	26.61
	K12	FIOU FIAII-DWG	Residential	LKD	% of room	20.81	99%
	R14	FloorPlan-DWG	Residential	LKD	Area m2	28.23	27.31
	K14	FIOULFIAII-DWG	Residential	LKD	% of room	20.25	97%
	R15	FloorPlan-DWG	Residential	Bedroom	Area m2	8.89	4.60
	K13	FIOULFIAII-DWG	Residential	Beuroom	% of room	0.05	52%
	R16	FloorPlan-DWG	Residential	Padraam	Area m2	10.81	5.73
	KIO	FIOOI Plan-DWG	Residential	Bedroom	% of room	10.81	
	R17	FloorPlan-DWG	Residential	Bedroom	Area m2	12.37	53% 6.43
	K17	FIOU FIAII-DWG	Residential	Beuroom		12.57	52%
	R18	FloorPlan-DWG	Residential	Bedroom	% of room Area m2	11.90	8.11
	N10		NESIUEIILIAI	Deuroom	% of room	11.90	68%
	R19	FloorPlan-DWG	Residential	Bedroom	Area m2	12.60	9.18
	N13		NESIUEIILIAI	Deuroom	% of room	12.00	9.18 73%
	000	FloorPlan-DWG	Peridontial			16.62	
	R20	FIOU PIdII-DWG	Residential	LD	Area m2 % of room	16.62	8.84
	R21	FloorPlan-DWG	Residential	LD	% of room Area m2	16.62	53% 8.53
	1121		NESIUEIILIAI	LD	% of room	10.02	8.55 51%
	R22	FloorPlan-DWG	Residential	Bedroom	Area m2	12.60	9.46
	πZZ		Residential	Bedroom	% of room	12.00	9.46 75%
	R23	FloorPlan-DWG	Peridontial	Bodroom		11.00	
	κζ	FIOU PIdII-DWG	Residential	Bedroom	Area m2 % of room	11.90	9.18
	034		Docidon+!-!	Dedue	% of room	10.07	77%
	R24	FloorPlan-DWG	Residential	Bedroom	Area m2	12.37	7.51
	D25		Desidential	Deductor	% of room	10.01	61% 7.10
	R25	FloorPlan-DWG	Residential	Bedroom	Area m2	10.81	7.16
	826		Devid vid	D. 1	% of room	0.00	66%
	R26	FloorPlan-DWG	Residential	Bedroom	Area m2	8.89	5.73



loor Ref.	Room Ref.	Room Attribute	Property Type	Room Use.	0/ -f	Room Area	Lit Area Proposed
C: £+1-	54		Desident		% of room	20.22	64%
Fifth	R1	FloorPlan-DWG	Residential	LKD	Area m2	28.23	27.47
	52		Desident		% of room	26 75	97%
	R2	FloorPlan-DWG	Residential	LKD	Area m2	26.75	26.61
	50				% of room		99%
	R3	FloorPlan-DWG	Residential	Bedroom	Area m2	11.16	10.69
	5.4				% of room		96%
	R4	FloorPlan-DWG	Residential	Bedroom	Area m2	12.31	12.26
					% of room		100%
	R5	FloorPlan-DWG	Residential	Bedroom	Area m2	10.38	10.29
	5.0				% of room		99%
	R6	FloorPlan-DWG	Residential	Bedroom	Area m2	7.74	7.56
					% of room		98%
	R7	FloorPlan-DWG	Residential	LD	Area m2	17.40	17.22
					% of room		99%
	R8	FloorPlan-DWG	Residential	LD	Area m2	17.40	17.23
			_	<u> </u>	% of room	-	99%
	R9	FloorPlan-DWG	Residential	Bedroom	Area m2	7.74	7.55
				_ ·	% of room		98%
	R10	FloorPlan-DWG	Residential	Bedroom	Area m2	10.38	10.29
		_			% of room		99%
	R11	FloorPlan-DWG	Residential	Bedroom	Area m2	12.31	12.26
					% of room		100%
	R12	FloorPlan-DWG	Residential	Bedroom	Area m2	11.16	10.72
					% of room		96%
	R13	FloorPlan-DWG	Residential	LKD	Area m2	26.81	26.75
					% of room		100%
	R14	FloorPlan-DWG	Residential	LKD	Area m2	28.23	27.38
					% of room		97%
	R15	FloorPlan-DWG	Residential	Bedroom	Area m2	8.89	6.46
					% of room		73%
	R16	FloorPlan-DWG	Residential	Bedroom	Area m2	10.81	8.10
					% of room		75%
	R17	FloorPlan-DWG	Residential	Bedroom	Area m2	12.37	8.63
					% of room		70%
	R18	FloorPlan-DWG	Residential	Bedroom	Area m2	11.90	10.86
					% of room		91%
	R19	FloorPlan-DWG	Residential	Bedroom	Area m2	12.60	12.13
					% of room		96%
	R20	FloorPlan-DWG	Residential	LD	Area m2	16.62	12.21
					% of room		73%
	R21	FloorPlan-DWG	Residential	LD	Area m2	16.62	11.90
					% of room		72%
	R22	FloorPlan-DWG	Residential	Bedroom	Area m2	12.60	12.40
					% of room		98%
	R23	FloorPlan-DWG	Residential	Bedroom	Area m2	11.90	11.79
					% of room		99%
	R24	FloorPlan-DWG	Residential	Bedroom	Area m2	12.37	10.33
					% of room		83%
	R25	FloorPlan-DWG	Residential	Bedroom	Area m2	10.81	9.25
					% of room		86%
	R26	FloorPlan-DWG	Residential	Bedroom	Area m2	8.89	7.59
					% of room		85%
Sixth	R1	FloorPlan-DWG	Residential	LD	Area m2	28.72	28.50
					% of room		99%
	R2	FloorPlan-DWG	Residential	LKD	Area m2	26.53	26.46
					% of room		100%

Project Name: Hillingdon Gateway Project No.: Release 05 Report Title: Daylight Distribution Analysis -

Report Title: Daylight Distribution Analysis - Proposed Scheme (25th September 2019) Date of Analysis: 30/09/2019

Floor Ref.	Room Ref.	Room Attribute	Property Type	Room Use.		Room Area	Lit Area Proposed
	R3	FloorPlan-DWG	Residential	Bedroom	Area m2	12.60	12.34
					% of room		98%
	R4	FloorPlan-DWG	Residential	Bedroom	Area m2	11.90	11.66
					% of room		98%
	R5	FloorPlan-DWG	Residential	Bedroom	Area m2	11.90	11.66
					% of room		98%
	R6	FloorPlan-DWG	Residential	Bedroom	Area m2	12.60	12.33
					% of room		98%
	R7	FloorPlan-DWG	Residential	LKD	Area m2	26.52	26.41
					% of room		100%
	R8	FloorPlan-DWG	Residential	LD	Area m2	28.67	28.46
					% of room		99%
	R9	FloorPlan-DWG	Residential	Bedroom	Area m2	10.95	10.72
					% of room		98%
	R10	FloorPlan-DWG	Residential	Bedroom	Area m2	10.50	10.47
					% of room		100%
	R11	FloorPlan-DWG	Residential	Bedroom	Area m2	12.79	12.72
					% of room		99%
	R12	FloorPlan-DWG	Residential	Bedroom	Area m2	12.79	12.72
					% of room		99%
	R13	FloorPlan-DWG	Residential	Bedroom	Area m2	10.50	10.47
					% of room		100%
	R14	FloorPlan-DWG	Residential	Bedroom	Area m2	10.95	10.72
					% of room		98%
			Buile	ding 5			

First R1 FloorPlan-DWG Area m2 Residential Bedroom 10.35 9.50 % of room 92% R2 FloorPlan-DWG LD 19.01 Residential Area m2 19.04 % of room 100% R3 FloorPlan-DWG Residential LD 20.84 Area m2 20.90 100% % of room R4 FloorPlan-DWG Residential Bedroom Area m2 11.49 10.65 % of room 93% R5 FloorPlan-DWG Residential Bedroom Area m2 11.45 10.93 % of room 96% R6 FloorPlan-DWG Residential Bedroom Area m2 8.74 8.56 % of room 98% R7 FloorPlan-DWG Residential LKD 28.22 Area m2 28.73 % of room 98% R8 FloorPlan-DWG Residential Bedroom Area m2 8.06 7.46 % of room 93% R9 FloorPlan-DWG Residential LKD Area m2 22.14 21.20 % of room 96% R10 FloorPlan-DWG Residential Bedroom Area m2 11.87 5.60 % of room 47% R11 FloorPlan-DWG Residential Bedroom Area m2 13.95 6.58 % of room 47% R12 FloorPlan-DWG Residential LD Area m2 22.03 16.16 % of room 73% R13 FloorPlan-DWG Residential LD Area m2 14.15 6.02 % of room 43% R14 FloorPlan-DWG Residential Bedroom Area m2 10.05 3.08 % of room 31% R15 FloorPlan-DWG Residential Bedroom Area m2 11.13 5.85 52% % of room

robinsons Robinsons Surveyors Limited



Floor Ref.	Room Ref.	Room Attribute	Property Type	Room Use.		Room Area	Lit Area Proposed
	R16	FloorPlan-DWG	Residential	LKD	Area m2	24.38	24.28
					% of room		100%
Second	R1	FloorPlan-DWG	Residential	Bedroom	Area m2	10.35	9.49
					% of room		92%
	R2	FloorPlan-DWG	Residential	LD	Area m2	19.04	19.01
					% of room		100%
	R3	FloorPlan-DWG	Residential	LD	Area m2	20.90	20.84
	D 4		Desidential	Deducers	% of room	11 10	100%
	R4	FloorPlan-DWG	Residential	Bedroom	Area m2 % of room	11.49	10.63 93%
	R5	FloorPlan-DWG	Residential	Bedroom	Area m2	11.45	10.93
	113	11001Flail-DWG	Residential	Bedroom	% of room	11.45	95%
	R6	FloorPlan-DWG	Residential	Bedroom	Area m2	8.74	8.57
	no		Residentia	Dedroom	% of room	0.7 1	98%
	R7	FloorPlan-DWG	Residential	LKD	Area m2	28.73	28.21
					% of room		98%
	R8	FloorPlan-DWG	Residential	Bedroom	Area m2	8.06	7.49
					% of room		93%
	R9	FloorPlan-DWG	Residential	LKD	Area m2	22.14	21.63
					% of room		98%
	R10	FloorPlan-DWG	Residential	Bedroom	Area m2	11.87	7.25
					% of room		61%
	R11	FloorPlan-DWG	Residential	Bedroom	Area m2	13.95	8.29
		el el -···-			% of room	00.6-	59%
	R12	FloorPlan-DWG	Residential	LD	Area m2	22.03	17.55
	D12		Desidential	15	% of room	1415	80%
	R13	FloorPlan-DWG	Residential	LD	Area m2 % of room	14.15	7.26
	R14	FloorPlan-DWG	Residential	Bedroom	% of room Area m2	10.05	51% 3.56
	114		Nesidential	Bearoon	% of room	10.05	35%
	R15	FloorPlan-DWG	Residential	Bedroom	Area m2	10.89	9.18
					% of room		84%
	R16	FloorPlan-DWG	Residential	Bedroom	Area m2	10.80	5.39
		-			% of room		50%
	R17	FloorPlan-DWG	Residential	LKD	Area m2	26.99	26.71
					% of room		99%
Third	R1	FloorPlan-DWG	Residential	Bedroom	Area m2	10.35	9.49
					% of room		92%
	R2	FloorPlan-DWG	Residential	LD	Area m2	19.04	19.01
					% of room		100%
	R3	FloorPlan-DWG	Residential	LD	Area m2	20.90	20.84
	54		Desident	Detwe	% of room	11 40	100%
	R4	FloorPlan-DWG	Residential	Bedroom	Area m2	11.49	10.65
	DE	Electron DWC	Peridontial	Bedroom	% of room	11 / 5	93% 10.92
	R5	FloorPlan-DWG	Residential	Bedroom	Area m2 % of room	11.45	10.92 95%
	R6	FloorPlan-DWG	Residential	Bedroom	% of room Area m2	8.74	95% 8.55
	NO NO		Residential	Dearoon	% of room	0.7 4	98%
	R7	FloorPlan-DWG	Residential	LKD	Area m2	28.73	28.24
				22	% of room		98%
	R8	FloorPlan-DWG	Residential	Bedroom	Area m2	8.06	7.48
					% of room		93%
	R9	FloorPlan-DWG	Residential	LKD	Area m2	22.14	21.92
					% of room		99%
	R10	FloorPlan-DWG	Residential	Bedroom	Area m2	11.87	8.31
					% of room		70%
	R11	FloorPlan-DWG	Residential	Bedroom	Area m2	13.95	9.84



Floor Ref.	Room Ref.	Room Attribute	Property Type	Room Use.		Room Area	Lit Area Proposed
					% of room		71%
	R12	FloorPlan-DWG	Residential	LD	Area m2	22.03	19.40
					% of room		88%
	R13	FloorPlan-DWG	Residential	LD	Area m2	14.15	8.68
					% of room		61%
	R14	FloorPlan-DWG	Residential	Bedroom	Area m2	10.05	4.26
					% of room		42%
	R15	FloorPlan-DWG	Residential	Bedroom	Area m2	10.89	9.27
					% of room		85%
	R16	FloorPlan-DWG	Residential	Bedroom	Area m2	10.80	5.53
					% of room		51%
	R17	FloorPlan-DWG	Residential	LKD	Area m2	26.99	26.73
					% of room		99%
Fourth	R1	FloorPlan-DWG	Residential	Bedroom	Area m2	10.35	9.49
					% of room		92%
	R2	FloorPlan-DWG	Residential	LD	Area m2	19.04	19.01
					% of room		100%
	R3	FloorPlan-DWG	Residential	LD	Area m2	20.90	20.84
					% of room		100%
	R4	FloorPlan-DWG	Residential	Bedroom	Area m2	11.49	10.65
					% of room		93%
	R5	FloorPlan-DWG	Residential	Bedroom	Area m2	11.45	10.92
					% of room		95%
	R6	FloorPlan-DWG	Residential	Bedroom	Area m2	8.74	8.55
					% of room		98%
	R7	FloorPlan-DWG	Residential	LKD	Area m2	28.73	28.33
					% of room		99%
	R8	FloorPlan-DWG	Residential	Bedroom	Area m2	8.06	7.48
					% of room		93%
	R9	FloorPlan-DWG	Residential	LKD	Area m2	22.14	21.92
					% of room		99%
	R10	FloorPlan-DWG	Residential	Bedroom	Area m2	11.87	8.95
					% of room		75%
	R11	FloorPlan-DWG	Residential	Bedroom	Area m2	13.95	10.46
					% of room		75%
	R12	FloorPlan-DWG	Residential	LD	Area m2	22.03	20.68
					% of room		94%
	R13	FloorPlan-DWG	Residential	LD	Area m2	14.15	10.38
					% of room		73%
	R14	FloorPlan-DWG	Residential	Bedroom	Area m2	10.05	5.87
					% of room		58%
	R15	FloorPlan-DWG	Residential	Bedroom	Area m2	10.89	9.60
					% of room		88%
	R16	FloorPlan-DWG	Residential	Bedroom	Area m2	10.80	5.61
					% of room		52%
	R17	FloorPlan-DWG	Residential	LKD	Area m2	26.99	26.96
					% of room		100%
Fifth	R1	FloorPlan-DWG	Residential	Bedroom	Area m2	10.35	10.19
					% of room		98%
	R2	FloorPlan-DWG	Residential	LD	Area m2	19.04	18.59
					% of room		98%
	R3	FloorPlan-DWG	Residential	Bedroom	Area m2	11.49	11.30
					% of room		98%
	R4	FloorPlan-DWG	Residential	LD	Area m2	20.90	20.34
					% of room		97%
	R5	FloorPlan-DWG	Residential	Bedroom	Area m2	11.45	11.40
	-				% of room	-	100%



Floor Ref.	Room Ref.	Room Attribute	Property Type	Room Use.		Room Area	Lit Area Proposed
	R6	FloorPlan-DWG	Residential	Bedroom	Area m2	8.74	8.41
		-			% of room		96%
	R7	FloorPlan-DWG	Residential	LKD	Area m2	28.73	28.44
		. –			% of room	-	99%
	R8	FloorPlan-DWG	Residential	Bedroom	Area m2	8.06	7.81
	ne			Dearbonn	% of room	0.00	97%
	R9	FloorPlan-DWG	Residential	LD	Area m2	16.16	15.71
	10		Residential	LD	% of room	10.10	97%
	R10	FloorPlan-DWG	Residential	Bedroom	Area m2	11.86	9.19
	K10	FIDULFIAII-DWG	Residential	Beuroom	% of room	11.00	77%
	D11		Di-lti-l	D a dua a un		12.05	
	R11	FloorPlan-DWG	Residential	Bedroom	Area m2	13.95	13.04
	540				% of room		94%
	R12	FloorPlan-DWG	Residential	LD	Area m2	22.03	21.81
					% of room		99%
	R13	FloorPlan-DWG	Residential	LD	Area m2	16.81	15.35
					% of room		91%
	R14	FloorPlan-DWG	Residential	Bedroom	Area m2	10.35	10.21
					% of room		99%
Sixth	R1	FloorPlan-DWG	Residential	Bedroom	Area m2	10.35	10.19
					% of room		98%
	R2	FloorPlan-DWG	Residential	LD	Area m2	19.04	18.59
					% of room		98%
	R3	FloorPlan-DWG	Residential	Bedroom	Area m2	11.49	11.30
	NO		Residentia	Bedroom	% of room	11.45	98%
	R4	FloorPlan-DWG	Residential	LD	Area m2	20.94	20.35
	Ν4	FIOULFIAII-DWG	Residential	LD		20.94	
	55		D · · · · · ·		% of room	44.45	97%
	R5	FloorPlan-DWG	Residential	Bedroom	Area m2	11.45	11.41
					% of room		100%
	R6	FloorPlan-DWG	Residential	Bedroom	Area m2	8.74	8.41
					% of room		96%
	R7	FloorPlan-DWG	Residential	LKD	Area m2	28.73	28.65
					% of room		100%
	R8	FloorPlan-DWG	Residential	Bedroom	Area m2	8.06	7.93
					% of room		98%
	R9	FloorPlan-DWG	Residential	LD	Area m2	16.16	16.04
					% of room		99%
	R10	FloorPlan-DWG	Residential	Bedroom	Area m2	11.86	11.11
					% of room		94%
	R11	FloorPlan-DWG	Residential	Bedroom	Area m2	13.95	13.65
				20010011	% of room	_0.00	98%
	R12	FloorPlan-DWG	Residential	LD	Area m2	22.03	21.81
	N12		NESIGEIILIDI	LD		22.03	99%
	04.2		Docidontial		% of room	16.94	
	R13	FloorPlan-DWG	Residential	LD	Area m2	16.81	16.56
					% of room		99%
	R14	FloorPlan-DWG	Residential	Bedroom	Area m2	10.35	10.21
					% of room		99%
Seventh	R1	FloorPlan-DWG	Residential	Bedroom	Area m2	10.35	10.19
					% of room		98%
	R2	FloorPlan-DWG	Residential	LD	Area m2	19.04	18.59
					% of room		98%
	R3	FloorPlan-DWG	Residential	Bedroom	Area m2	11.49	11.30
		-			% of room		98%
	R4	FloorPlan-DWG	Residential	LD	Area m2	20.90	20.34
			Residential	20	% of room	20.00	97%
	R5	FloorPlan-DWG	Peridontial	Bedroom		11 / 5	
	сл	FIOU PIdII-DWG	Residential	Bedroom	Area m2	11.45	11.41
	R6	FloorPlan-DWG	Residential	Bedroom	% of room Area m2	8.74	100% 8.41



Floor Ref.	Room Ref.	Room Attribute	Property Type	Room Use.		Room Area	Lit Area Proposed
					% of room		96%
	R7	FloorPlan-DWG	Residential	LKD	Area m2	28.73	28.65
					% of room		100%
	R8	FloorPlan-DWG	Residential	Bedroom	Area m2	8.06	7.93
	-				% of room		98%
	R9	FloorPlan-DWG	Residential	LD	Area m2	16.16	16.04
	113		Residentia	20	% of room	10.10	99%
	R10	FloorDian DWC	Posidontial	Badraam		11 96	
	RIU	FloorPlan-DWG	Residential	Bedroom	Area m2	11.86	11.12
					% of room		94%
	R11	FloorPlan-DWG	Residential	Bedroom	Area m2	13.95	13.65
					% of room		98%
	R12	FloorPlan-DWG	Residential	LD	Area m2	22.03	21.81
					% of room		99%
	R13	FloorPlan-DWG	Residential	LD	Area m2	16.81	16.56
					% of room		99%
	R14	FloorPlan-DWG	Residential	Bedroom	Area m2	10.35	10.21
					% of room		99%
Eighth	R1	FloorPlan-DWG	Residential	Bedroom	Area m2	10.35	10.19
Eightii	ΝI	FIDULFIAII-DWG	Residential	Beuroom		10.55	
					% of room		98%
	R2	FloorPlan-DWG	Residential	LD	Area m2	19.04	18.59
					% of room		98%
	R3	FloorPlan-DWG	Residential	Bedroom	Area m2	11.49	11.30
					% of room		98%
	R4	FloorPlan-DWG	Residential	LD	Area m2	20.90	20.34
					% of room		97%
	R5	FloorPlan-DWG	Residential	Bedroom	Area m2	11.45	11.41
	NJ		Residential	Bedroom		11.45	
					% of room		100%
	R6	FloorPlan-DWG	Residential	Bedroom	Area m2	8.74	8.41
					% of room		96%
	R7	FloorPlan-DWG	Residential	LKD	Area m2	28.73	28.65
					% of room		100%
	R8	FloorPlan-DWG	Residential	Bedroom	Area m2	8.06	7.93
					% of room		98%
	R9	FloorPlan-DWG	Residential	LD	Area m2	16.16	16.04
					% of room		99%
	R10	FloorPlan-DWG	Residential	Bedroom	Area m2	11.86	11.12
	NIO		Residential	Deuroonn		11.80	
					% of room	10.05	94%
	R11	FloorPlan-DWG	Residential	Bedroom	Area m2	13.95	13.65
					% of room		98%
	R12	FloorPlan-DWG	Residential	LD	Area m2	22.03	21.81
					% of room		99%
	R13	FloorPlan-DWG	Residential	LD	Area m2	16.81	16.56
					% of room		99%
	R14	FloorPlan-DWG	Residential	Bedroom	Area m2	10.35	10.21
					% of room		99%
Ninth	R1	FloorPlan-DWG	Residential	Bedroom	Area m2	10.35	10.19
INITUTI	I) T		nesidential	Deuroom	% of room	10.00	
	53		Desid 11	15		10.04	98%
	R2	FloorPlan-DWG	Residential	LD	Area m2	19.04	18.59
					% of room		98%
	R3	FloorPlan-DWG	Residential	Bedroom	Area m2	11.49	11.30
					% of room		98%
	R4	FloorPlan-DWG	Residential	LD	Area m2	20.90	20.34
		-			% of room		97%
	R5	FloorPlan-DWG	Residential	Bedroom	Area m2	11.45	11.41
			nesidentiai	bearbonn	% of room	11.45	100%
	DC		Decidential	D a d		0 74	
	R6	FloorPlan-DWG	Residential	Bedroom	Area m2	8.74	8.41
					% of room		96%



Floor Ref.	Room Ref.	Room Attribute	Property Type	Room Use.		Room Area	Lit Area Proposed
	R7	FloorPlan-DWG	Residential	LKD	Area m2	28.73	28.65
	R8	FloorPlan-DWG	Residential	Bedroom	% of room Area m2	8.06	100% 7.93
	R9	FloorPlan-DWG	Residential	LD	% of room Area m2	16.16	98% 16.04
	R10	FloorPlan-DWG	Residential	Bedroom	% of room Area m2	11.86	99% 11.12
	R11	FloorPlan-DWG	Residential	Bedroom	% of room Area m2	13.95	94% 13.65
					% of room		98%
	R12	FloorPlan-DWG	Residential	LD	Area m2 % of room	22.03	21.81 99%
	R13	FloorPlan-DWG	Residential	LD	Area m2 % of room	16.81	16.56 99%
	R14	FloorPlan-DWG	Residential	Bedroom	Area m2 % of room	10.35	10.21 99%
Tenth	R1	FloorPlan-DWG	Residential	Bedroom	Area m2 % of room	10.35	10.19 98%
	R2	FloorPlan-DWG	Residential	LD	Area m2	19.04	18.59
	R3	FloorPlan-DWG	Residential	Bedroom	% of room Area m2 % of room	11.49	98% 11.30 98%
	R4	FloorPlan-DWG	Residential	LD	Area m2 % of room	20.90	20.34 97%
	R5	FloorPlan-DWG	Residential	Bedroom	Area m2 % of room	11.45	11.41 100%
	R6	FloorPlan-DWG	Residential	Bedroom	Area m2 % of room	8.74	8.41 96%
	R7	FloorPlan-DWG	Residential	LKD	Area m2 % of room	28.73	28.65 100%
	R8	FloorPlan-DWG	Residential	Bedroom	Area m2 % of room	8.06	7.93 98%
	R9	FloorPlan-DWG	Residential	LD	Area m2 % of room	16.16	16.04 99%
	R10	FloorPlan-DWG	Residential	Bedroom	Area m2 % of room	11.86	11.12 94%
	R11	FloorPlan-DWG	Residential	Bedroom	Area m2 % of room	13.95	13.65 98%
	R12	FloorPlan-DWG	Residential	LD	Area m2 % of room	22.03	21.81 99%
	R13	FloorPlan-DWG	Residential	LD	Area m2 % of room	16.81	16.56 99%
	R14	FloorPlan-DWG	Residential	Bedroom	Area m2 % of room	10.35	10.21 99%
			Buil	ding 6			
Ground	R1	FloorPlan-DWG	Residential	Bedroom	Area m2	14.85	13.82
	R2	FloorPlan-DWG	Residential	Bedroom	% of room Area m2	13.25	<mark>93%</mark> 12.14
	R3	FloorPlan-DWG	Residential	Bedroom	% of room Area m2	13.25	<mark>92%</mark> 12.83
	R4	FloorPlan-DWG	Residential	LD	% of room Area m2	21.66	97% 18.06
First	R1	FloorPlan-DWG	Residential	LKD	% of room Area m2	24.39	83% 24.08
					% of room		99%



Floor Ref.	Room Ref.	Room Attribute	Property Type	Room Use.		Room Area	Lit Area Proposed
	R2	FloorPlan-DWG	Residential	Bedroom	Area m2	11.13	6.11
					% of room		55%
	R3	FloorPlan-DWG	Residential	Bedroom	Area m2	10.05	1.37
					% of room		14%
	R4	FloorPlan-DWG	Residential	LD	Area m2	14.15	3.01
					% of room		21%
	R5	FloorPlan-DWG	Residential	LD	Area m2	22.01	7.35
					% of room		33%
	R6	FloorPlan-DWG	Residential	Bedroom	Area m2	13.95	5.48
					% of room		39%
	R7	FloorPlan-DWG	Residential	Bedroom	Area m2	11.87	5.70
			S		% of room		48%
	R8	FloorPlan-DWG	Residential	LKD	Area m2	22.14	17.89
	50		D		% of room	0.00	81%
	R9	FloorPlan-DWG	Residential	Bedroom	Area m2 % of room	8.06	6.21 77%
	R10	FloorPlan-DWG	Residential	Bedroom	Area m2	8.06	5.95
	K10	FIOUFIAII-DWG	Residential	Beuroom	% of room	8.00	74%
	R11	FloorPlan-DWG	Residential	LKD	Area m2	22.14	19.61
	NTT		Residential		% of room	22.14	89%
	R12	FloorPlan-DWG	Residential	Bedroom	Area m2	11.86	7.49
				200.0011	% of room	1100	63%
	R13	FloorPlan-DWG	Residential	Bedroom	Area m2	13.95	7.29
	-				% of room		52%
	R14	FloorPlan-DWG	Residential	LD	Area m2	22.02	13.72
					% of room		62%
	R15	FloorPlan-DWG	Residential	LD	Area m2	14.15	6.08
					% of room		43%
	R16	FloorPlan-DWG	Residential	Bedroom	Area m2	10.05	2.42
					% of room		24%
	R17	FloorPlan-DWG	Residential	Bedroom	Area m2	10.87	9.06
					% of room		83%
	R18	FloorPlan-DWG	Residential	Bedroom	Area m2	10.80	4.52
					% of room		42%
	R19	FloorPlan-DWG	Residential	LKD	Area m2	27.00	26.96
	54		D		% of room	26.00	100%
Second	R1	FloorPlan-DWG	Residential	LKD	Area m2	26.99	26.66
	R2	FloorPlan-DWG	Residential	Bedroom	% of room Area m2	10.80	99% 5.89
	ΠZ		NESIUEIILIdi	Deuroom	% of room	10.00	5.89
	R3	FloorPlan-DWG	Residential	Bedroom	Area m2	10.89	7.48
	1.5		Residentia	bearoom	% of room	10.05	69%
	R4	FloorPlan-DWG	Residential	Bedroom	Area m2	10.05	1.33
					% of room	0	13%
	R5	FloorPlan-DWG	Residential	LD	Area m2	14.15	3.61
		-			% of room		26%
	R6	FloorPlan-DWG	Residential	LD	Area m2	22.01	8.14
					% of room		37%
	R7	FloorPlan-DWG	Residential	Bedroom	Area m2	13.95	5.56
					% of room		40%
	R8	FloorPlan-DWG	Residential	Bedroom	Area m2	11.87	5.80
					% of room		49%
	R9	FloorPlan-DWG	Residential	LKD	Area m2	22.14	18.32
		5 1 5 1 - ···-	- • • • •		% of room		83%
	R10	FloorPlan-DWG	Residential	Bedroom	Area m2	8.06	6.34
	D11		Desidential	Deductor	% of room	0.00	79% C 10
ļ	R11	FloorPlan-DWG	Residential	Bedroom	Area m2	8.06	6.19



Floor Ref.	Room Ref.	Room Attribute	Property Type	Room Use.		Room Area	Lit Area Proposed
					% of room		77%
	R12	FloorPlan-DWG	Residential	LKD	Area m2	22.14	19.70
					% of room		89%
	R13	FloorPlan-DWG	Residential	Bedroom	Area m2	11.86	8.56
					% of room		72%
	R14	FloorPlan-DWG	Residential	Bedroom	Area m2	13.95	8.55
					% of room		61%
	R15	FloorPlan-DWG	Residential	LD	Area m2	22.02	16.42
					% of room		75%
	R16	FloorPlan-DWG	Residential	LD	Area m2	14.15	7.62
					% of room		54%
	R17	FloorPlan-DWG	Residential	Bedroom	Area m2	10.05	2.54
					% of room		25%
	R18	FloorPlan-DWG	Residential	Bedroom	Area m2	10.87	9.18
					% of room		85%
	R19	FloorPlan-DWG	Residential	Bedroom	Area m2	10.80	5.91
					% of room		55%
	R20	FloorPlan-DWG	Residential	LKD	Area m2	27.00	26.98
					% of room		100%
Third	R1	FloorPlan-DWG	Residential	LKD	Area m2	26.99	26.74
					% of room		99%
	R2	FloorPlan-DWG	Residential	Bedroom	Area m2	10.80	6.11
					% of room		57%
	R3	FloorPlan-DWG	Residential	Bedroom	Area m2	10.89	8.03
					% of room		74%
	R4	FloorPlan-DWG	Residential	Bedroom	Area m2	10.05	1.77
					% of room		18%
	R5	FloorPlan-DWG	Residential	LD	Area m2	14.15	4.73
					% of room		33%
	R6	FloorPlan-DWG	Residential	LD	Area m2	22.01	10.92
					% of room		50%
	R7	FloorPlan-DWG	Residential	Bedroom	Area m2	13.95	6.05
					% of room		43%
	R8	FloorPlan-DWG	Residential	Bedroom	Area m2	11.87	6.37
					% of room		54%
	R9	FloorPlan-DWG	Residential	LKD	Area m2	22.14	19.01
					% of room		86%
	R10	FloorPlan-DWG	Residential	Bedroom	Area m2	8.06	7.10
					% of room		88%
	R11	FloorPlan-DWG	Residential	Bedroom	Area m2	8.06	7.13
	D 42		Desid 11	1.45	% of room	22.64	88%
	R12	FloorPlan-DWG	Residential	LKD	Area m2	22.14	20.61
	010		Docidential	Deducer	% of room	11.00	93%
	R13	FloorPlan-DWG	Residential	Bedroom	Area m2	11.86	10.11
	D1 /	Electron DMC	Posidontial	Dodroom	% of room	12.05	85% 10.45
	R14	FloorPlan-DWG	Residential	Bedroom	Area m2 % of room	13.95	10.45 75%
	R15	FloorPlan-DWG	Residential	LD	% of room Area m2	22.02	19.10
	CTN		NESIUEIILIdi	LU	% of room	22.02	87%
	R16	FloorPlan-DWG	Residential	LD	% of room Area m2	14.15	9.08
	V10		RESIDEIILIAI	LD	% of room	14.10	9.08 64%
	R17	FloorPlan-DWG	Residential	Bedroom	% of room Area m2	10.05	3.43
	N1/		NESIUEIILIdi	Beuroom	% of room	10.03	3.43 34%
	R18	FloorPlan-DWG	Residential	Bedroom	Area m2	10.87	9.25
	N10		NESIUEIILIdi	Deuroom	% of room	10.07	9.25 85%
	R19	FloorPlan-DWG	Residential	Bedroom	Area m2	10.80	6.13
	113		Residential	Bearoom	% of room	10.00	57%
I					/5 01 100m	I	3770



Floor Ref.	Room Ref.	Room Attribute	Property Type	Room Use.		Room Area	Lit Area Proposed
	R20	FloorPlan-DWG	Residential	LKD	Area m2	27.00	26.99
	1120		Residentia	LIND	% of room	27.00	100%
Fourth	R1	FloorPlan-DWG	Residential	LKD	Area m2	26.99	26.90
. our en				2.12	% of room	20.00	100%
	R2	FloorPlan-DWG	Residential	Bedroom	Area m2	10.80	6.20
	112		Residentia	Dearboin	% of room	10.00	57%
	R3	FloorPlan-DWG	Residential	Bedroom	Area m2	10.89	8.48
	110		Residentia	Dearboin	% of room	10.05	78%
	R4	FloorPlan-DWG	Residential	Bedroom	Area m2	10.05	2.29
			Residentia	Dedroom	% of room	10.05	23%
	R5	FloorPlan-DWG	Residential	LD	Area m2	14.15	7.39
	113		Residential	LD	% of room	14.15	52%
	R6	FloorPlan-DWG	Residential	LD	Area m2	22.01	16.27
	NO		Residential	LD	% of room	22.01	74%
	R7	FloorPlan-DWG	Posidontial	Podroom		13.95	6.33
	K7	FIDUIPIAII-DWG	Residential	Bedroom	Area m2 % of room	15.95	45%
	R8	FloorPlan-DWG	Residential	Badroom		11 07	4 5 % 6.59
	ко	FIDUIPIAII-DWG	Residential	Bedroom	Area m2	11.87	
	DO		Decidential		% of room	22.14	56%
	R9	FloorPlan-DWG	Residential	LKD	Area m2	22.14	19.68
	D10		Desidential	Deducers	% of room	0.00	89%
	R10	FloorPlan-DWG	Residential	Bedroom	Area m2	8.06	7.10
	544				% of room		88%
	R11	FloorPlan-DWG	Residential	Bedroom	Area m2	8.06	7.13
					% of room		88%
	R12	FloorPlan-DWG	Residential	LKD	Area m2	22.14	20.73
					% of room		94%
	R13	FloorPlan-DWG	Residential	Bedroom	Area m2	11.86	10.39
					% of room		88%
	R14	FloorPlan-DWG	Residential	Bedroom	Area m2	13.95	10.96
					% of room		79%
	R15	FloorPlan-DWG	Residential	LD	Area m2	22.02	20.77
					% of room		94%
	R16	FloorPlan-DWG	Residential	LD	Area m2	14.15	10.61
					% of room		75%
	R17	FloorPlan-DWG	Residential	Bedroom	Area m2	10.05	4.86
					% of room		48%
	R18	FloorPlan-DWG	Residential	Bedroom	Area m2	10.87	9.58
					% of room		88%
	R19	FloorPlan-DWG	Residential	Bedroom	Area m2	10.80	6.22
					% of room		58%
	R20	FloorPlan-DWG	Residential	LKD	Area m2	27.00	27.00
					% of room		100%
Fifth	R1	FloorPlan-DWG	Residential	Bedroom	Area m2	10.35	9.03
					% of room		87%
	R2	FloorPlan-DWG	Residential	LD	Area m2	16.81	12.65
					% of room		75%
	R3	FloorPlan-DWG	Residential	Bedroom	Area m2	12.31	3.77
					% of room		31%
	R4	FloorPlan-DWG	Residential	Bedroom	Area m2	11.16	8.15
					% of room		73%
	R5	FloorPlan-DWG	Residential	LKD	Area m2	26.75	26.42
					% of room		99%
	R6	FloorPlan-DWG	Residential	LKD	Area m2	26.75	26.26
	-	. –			% of room	_	98%
	R7	FloorPlan-DWG	Residential	Bedroom	Area m2	11.16	10.81
					% of room		97%



Floor Ref.	Room Ref.	Room Attribute	Property Type	Room Use.		Room Area	Lit Area Proposed
					% of room		69%
	R9	FloorPlan-DWG	Residential	LD	Area m2	16.81	15.14
					% of room		90%
	R10	FloorPlan-DWG	Residential	Bedroom	Area m2	10.35	10.23
					% of room		99%
Sixth	R1	FloorPlan-DWG	Residential	Bedroom	Area m2	10.35	9.06
					% of room		88%
	R2	FloorPlan-DWG	Residential	LD	Area m2	16.81	12.67
					% of room		75%
	R3	FloorPlan-DWG	Residential	Bedroom	Area m2	12.31	4.46
					% of room		36%
	R4	FloorPlan-DWG	Residential	Bedroom	Area m2	11.16	8.15
					% of room		73%
	R5	FloorPlan-DWG	Residential	LKD	Area m2	26.75	26.42
					% of room		99%
	R6	FloorPlan-DWG	Residential	LKD	Area m2	26.75	26.38
					% of room		99%
	R7	FloorPlan-DWG	Residential	Bedroom	Area m2	11.16	11.07
					% of room		99%
	R8	FloorPlan-DWG	Residential	Bedroom	Area m2	12.31	11.81
					% of room		96%
	R9	FloorPlan-DWG	Residential	LD	Area m2	16.81	16.51
					% of room		98%
	R10	FloorPlan-DWG	Residential	Bedroom	Area m2	10.35	10.23
					% of room		99%
Seventh	R1	FloorPlan-DWG	Residential	Bedroom	Area m2	10.35	9.21
					% of room		89%
	R2	FloorPlan-DWG	Residential	LD	Area m2	16.81	12.79
					% of room		76%
	R3	FloorPlan-DWG	Residential	Bedroom	Area m2	12.31	5.27
					% of room		43%
	R4	FloorPlan-DWG	Residential	Bedroom	Area m2	11.16	8.29
					% of room		74%
	R5	FloorPlan-DWG	Residential	LKD	Area m2	26.75	26.42
					% of room		99%
	R6	FloorPlan-DWG	Residential	LKD	Area m2	26.75	26.38
					% of room		99%
	R7	FloorPlan-DWG	Residential	Bedroom	Area m2	11.16	11.07
					% of room		99%
	R8	FloorPlan-DWG	Residential	Bedroom	Area m2	12.31	11.81
					% of room		96%
	R9	FloorPlan-DWG	Residential	LD	Area m2	16.81	16.51
					% of room		98%
	R10	FloorPlan-DWG	Residential	Bedroom	Area m2	10.35	10.23
					% of room		99%
			Buile	ding 7			
Ground	R1	FloorPlan-DWG	Residential	Bedroom	Area m2	14.85	14.66
					% of room		99%
	R2	FloorPlan-DWG	Residential	Bedroom	Area m2	13.25	13.12
					% of room		99%
	R3	FloorPlan-DWG	Residential	Bedroom	Area m2	13.25	13.11
					% of room		99%
	R4	FloorPlan-DWG	Residential	LD	Area m2	21.66	17.28
					% of room		80%
First	R1	FloorPlan-DWG	Residential	LKD	Area m2	24.38	24.30



Floor Ref.	Room Ref.	Room Attribute	Property Type	Room Use.		Room Area	Lit Area Proposed
					% of room	7100	100%
	R2	FloorPlan-DWG	Residential	Bedroom	Area m2	11.13	6.31
	112		Residential	Dearboin	% of room	11.15	57%
	R3	FloorPlan-DWG	Residential	Bedroom	Area m2	10.05	2.52
					% of room		25%
	R4	FloorPlan-DWG	Residential	LD	Area m2	14.15	6.02
					% of room		43%
	R5	FloorPlan-DWG	Residential	LD	Area m2	22.02	12.24
					% of room		56%
	R6	FloorPlan-DWG	Residential	Bedroom	Area m2	13.95	6.32
					% of room		45%
	R7	FloorPlan-DWG	Residential	Bedroom	Area m2	11.87	6.97
					% of room		59%
	R8	FloorPlan-DWG	Residential	LKD	Area m2	22.14	19.31
					% of room		87%
	R9	FloorPlan-DWG	Residential	Bedroom	Area m2	8.06	6.08
		_			% of room	_	75%
	R10	FloorPlan-DWG	Residential	Bedroom	Area m2	8.06	6.79
					% of room		84%
	R11	FloorPlan-DWG	Residential	LKD	Area m2	22.14	20.15
	B 4 2				% of room	44.65	91%
	R12	FloorPlan-DWG	Residential	Bedroom	Area m2	11.86	7.48
	542		D		% of room	42.05	63%
	R13	FloorPlan-DWG	Residential	Bedroom	Area m2	13.95	7.28
	D14	FloorPlan-DWG	Residential	LD	% of room	22.02	52%
	R14	FIOOPPIAN-DWG	Residential	LD	Area m2 % of room	22.02	13.94 63%
	R15	FloorPlan-DWG	Residential	LD	Area m2	14.15	6.08
	K15	11001Flail-DWO	Residential	LD	% of room	14.15	43%
	R16	FloorPlan-DWG	Residential	Bedroom	Area m2	10.05	2.42
				Dearbonn	% of room	20.00	24%
	R17	FloorPlan-DWG	Residential	Bedroom	Area m2	10.89	9.09
					% of room		83%
	R18	FloorPlan-DWG	Residential	Bedroom	Area m2	10.80	4.57
					% of room		42%
	R19	FloorPlan-DWG	Residential	LKD	Area m2	27.00	26.99
					% of room		100%
Second	R1	FloorPlan-DWG	Residential	LKD	Area m2	26.99	26.85
					% of room		99%
	R2	FloorPlan-DWG	Residential	Bedroom	Area m2	10.80	5.91
		_			% of room		55%
	R3	FloorPlan-DWG	Residential	Bedroom	Area m2	10.89	9.22
					% of room	40.05	85%
	R4	FloorPlan-DWG	Residential	Bedroom	Area m2	10.05	2.64
	25		Devid vid	15	% of room	4445	26%
	R5	FloorPlan-DWG	Residential	LD	Area m2	14.15	7.65
	DC	Electron DWC	Posidontial		% of room	22.02	54% 15.25
	R6	FloorPlan-DWG	Residential	LD	Area m2 % of room	22.02	15.35 70%
	R7	FloorPlan-DWG	Residential	Bedroom	% of room Area m2	13.95	7.66
	N7		NESIUEIILIAI	Beuroom	% of room	13.33	55%
	R8	FloorPlan-DWG	Residential	Bedroom	Area m2	11.87	8.07
	110		Residential	bearoom	% of room	11.07	68%
	R9	FloorPlan-DWG	Residential	LKD	Area m2	22.14	19.66
					% of room		89%
	R10	FloorPlan-DWG	Residential	Bedroom	Area m2	8.06	6.62
	-				% of room	-	82%
1							/*



Floor Ref.	Room Ref.	Room Attribute	Property Type	Room Use.		Room Area	Lit Area Proposed
	R11	FloorPlan-DWG	Residential	Bedroom	Area m2	8.06	6.97
					% of room		86%
	R12	FloorPlan-DWG	Residential	LKD	Area m2	22.14	20.25
					% of room		91%
	R13	FloorPlan-DWG	Residential	Bedroom	Area m2	11.86	8.56
					% of room		72%
	R14	FloorPlan-DWG	Residential	Bedroom	Area m2	13.95	8.53
					% of room		61%
	R15	FloorPlan-DWG	Residential	LD	Area m2	22.02	16.99
					% of room		77%
	R16	FloorPlan-DWG	Residential	LD	Area m2	14.15	7.65
					% of room		54%
	R17	FloorPlan-DWG	Residential	Bedroom	Area m2	10.05	2.54
					% of room		25%
	R18	FloorPlan-DWG	Residential	Bedroom	Area m2	10.89	9.21
					% of room		85%
	R19	FloorPlan-DWG	Residential	Bedroom	Area m2	10.80	5.92
					% of room		55%
	R20	FloorPlan-DWG	Residential	LKD	Area m2	26.99	26.99
					% of room		100%
Third	R1	FloorPlan-DWG	Residential	LKD	Area m2	26.99	26.93
					% of room		100%
	R2	FloorPlan-DWG	Residential	Bedroom	Area m2	10.80	6.11
					% of room		57%
	R3	FloorPlan-DWG	Residential	Bedroom	Area m2	10.89	9.30
					% of room		85%
	R4	FloorPlan-DWG	Residential	Bedroom	Area m2	10.05	3.53
					% of room		35%
	R5	FloorPlan-DWG	Residential	LD	Area m2	14.15	9.05
					% of room		64%
	R6	FloorPlan-DWG	Residential	LD	Area m2	22.02	19.08
					% of room		87%
	R7	FloorPlan-DWG	Residential	Bedroom	Area m2	13.95	10.07
					% of room		72%
	R8	FloorPlan-DWG	Residential	Bedroom	Area m2	11.87	9.19
					% of room		77%
	R9	FloorPlan-DWG	Residential	LKD	Area m2	22.14	20.18
	B 40		Desid 11	Ded	% of room	0.00	91%
	R10	FloorPlan-DWG	Residential	Bedroom	Area m2	8.06	7.12
	D11		Decidential	Dodroom	% of room	8.00	88%
	R11	FloorPlan-DWG	Residential	Bedroom	Area m2 % of room	8.06	7.13
	R12	FloorPlan-DWG	Residential	LKD	% of room Area m2	22.14	88% 21.20
	N1Z		NESILEIILIAI	LKU		22.14	96%
	R13	FloorPlan_DWG	Residential	% of room esidential Bedroom Area m2 11.86	10.12		
	112	FloorPlan-DWG Residential Bedroom Area m2 % of room	11.00	85%			
	R14	FloorPlan-DWG	Residential	Bedroom	Area m2	13.95	10.46
			nesiaentiai	bearooni	% of room	10.00	75%
	R15	FloorPlan-DWG		19.08			
			nesiaentia	20	% of room	22.52	87%
	R16	FloorPlan-DWG	Residential	LD	Area m2	14.15	9.09
					% of room		64%
	R17	FloorPlan-DWG	Residential	Bedroom	Area m2	10.05	3.43
					% of room		34%
	R18	FloorPlan-DWG	Residential	Bedroom	Area m2	10.89	9.28
	_	. –			% of room		85%
	R19	FloorPlan-DWG	Residential	Bedroom	Area m2	10.80	6.12
I				200100111		20.00	0.22



loor Ref.	Room Ref.	Room Attribute	Property Type	Room Use.		Room Area	Lit Area Proposed
					% of room		57%
	R20	FloorPlan-DWG	Residential	LKD	Area m2	26.99	26.99
					% of room		100%
Fourth	R1	FloorPlan-DWG	Residential	LKD	Area m2	26.99	26.99
					% of room		100%
	R2	FloorPlan-DWG	Residential	Bedroom	Area m2	10.80	6.21
					% of room		57%
	R3	FloorPlan-DWG	Residential	Bedroom	Area m2	10.89	9.60
					% of room		88%
	R4	FloorPlan-DWG	Residential	Bedroom	Area m2	10.05	4.99
					% of room		50%
	R5	FloorPlan-DWG	Residential	LD	Area m2	14.15	10.57
	113		Residential	LD	% of room	14.15	75%
	R6	FloorPlan-DWG	Posidontial	LD		22.02	20.73
	ко	FIOOPPIAN-DWG	Residential	LD	Area m2	22.02	
	57		D · · · · · ·		% of room	42.05	94%
	R7	FloorPlan-DWG	Residential	Bedroom	Area m2	13.95	10.68
					% of room		77%
	R8	FloorPlan-DWG	Residential	Bedroom	Area m2	11.87	9.70
					% of room		82%
	R9	FloorPlan-DWG	Residential	LKD	Area m2	22.14	20.45
					% of room		92%
	R10	FloorPlan-DWG	Residential	Bedroom	Area m2	8.06	7.13
					% of room		88%
	R11	FloorPlan-DWG	Residential	Bedroom	Area m2	8.06	7.13
					% of room		88%
	R12	FloorPlan-DWG	Residential	LKD	Area m2	22.14	21.28
				2.12	% of room		96%
	R13	FloorPlan-DWG	Residential	Bedroom	Area m2	11.86	10.42
	N15		Residential	Bedroom	% of room	11.00	88%
	D14		Desidential	Dedreem		12.05	
	R14	FloorPlan-DWG	Residential	Bedroom	Area m2	13.95	10.98
					% of room		79%
	R15	FloorPlan-DWG	Residential	LD	Area m2	22.02	20.76
					% of room		94%
	R16	FloorPlan-DWG	Residential	LD	Area m2	14.15	10.63
					% of room		75%
	R17	FloorPlan-DWG	Residential	Bedroom	Area m2	10.05	4.88
					% of room		49%
	R18	FloorPlan-DWG	Residential	Bedroom	Area m2	10.89	9.61
					% of room		88%
	R19	FloorPlan-DWG	Residential	Bedroom	Area m2	10.80	6.22
					% of room		58%
	R20	FloorPlan-DWG	Residential	LKD	Area m2	26.99	26.99
	1120		Residentia	LND	% of room	20.00	100%
Fifth	R1	FloorPlan-DWG	Residential	Bedroom	Area m2	10.35	10.23
11111	1/1		NESIGEIILIAI	Bearboin	% of room	10.33	99%
	60		Docidont'-			16.94	
	R2	FloorPlan-DWG	Residential	LD	Area m2	16.81	15.17
			_	. .	% of room	40.51	90%
	R3	FloorPlan-DWG	Residential	Bedroom	Area m2	12.31	8.53
					% of room		69%
	R4	FloorPlan-DWG	Residential	Bedroom	Area m2	11.16	10.85
					% of room		97%
	R5	FloorPlan-DWG	Residential	LKD	Area m2	26.75	26.42
					% of room		99%
	R6	FloorPlan-DWG	Residential	LKD	Area m2	26.75	26.24
					% of room		98%
	R7	FloorPlan-DWG	Residential	Bedroom	Area m2	11.16	10.84
			neonachtua	Bearbonn	/ 1 Cu 11/2	0	10.04



Floor Ref.	Room Ref.	Room Attribute	Property Type	Room Use.		Room Area	Lit Area Proposed
	R8	FloorPlan-DWG	Residential	Bedroom	Area m2	12.31	8.47
					% of room		69%
	R9	FloorPlan-DWG	Residential	LD	Area m2	16.81	15.15
					% of room		90%
	R10	FloorPlan-DWG	Residential	Bedroom	Area m2	10.35	10.22
					% of room		99%
Sixth	R1	FloorPlan-DWG	Residential	Bedroom	Area m2	10.35	10.23
					% of room		99%
	R2	FloorPlan-DWG	Residential	LD	Area m2	16.81	16.52
					% of room		98%
	R3	FloorPlan-DWG	Residential	Bedroom	Area m2	12.31	11.66
					% of room		95%
	R4	FloorPlan-DWG	Residential	Bedroom	Area m2	11.16	11.09
					% of room		99%
	R5	FloorPlan-DWG	Residential	LKD	Area m2	26.75	26.57
	-				% of room		99%
	R6	FloorPlan-DWG	Residential	LKD	Area m2	26.75	26.37
					% of room		99%
	R7	FloorPlan-DWG	Residential	Bedroom	Area m2	11.16	11.09
				200,000	% of room		99%
	R8	FloorPlan-DWG	Residential	Bedroom	Area m2	12.31	11.82
	no		Residential	Dearoonn	% of room	12.51	96%
	R9	FloorPlan-DWG	Residential	LD	Area m2	16.81	16.50
	113		Residential	LD	% of room	10.01	98%
	R10	FloorPlan-DWG	Residential	Bedroom	Area m2	10.35	10.22
	NIO		Residential	Bearbonn	% of room	10.55	99%
Seventh	R1	FloorPlan-DWG	Residential	Bedroom	Area m2	10.35	10.23
Seventin	N1		Residential	Bearbonn	% of room	10.55	99%
	R2	FloorPlan-DWG	Residential	LD	Area m2	16.81	16.52
	112		Residential	LD	% of room	10.01	98%
	R3	FloorPlan-DWG	Residential	Bedroom	Area m2	12.31	11.66
	113		Residential	Bearbonn	% of room	12.51	95%
	R4	FloorPlan-DWG	Residential	Bedroom	Area m2	11.16	11.09
	N4	FIOUFIAII-DWG	Residential	Beuroom	% of room	11.10	99%
	R5	FloorPlan-DWG	Residential	LKD	Area m2	26.75	26.69
	КJ	FIOUFIAII-DWG	Residential	LKD	% of room	20.75	100%
	DC		Decidential			26.75	
	R6	FloorPlan-DWG	Residential	LKD	Area m2	26.75	26.36
	R7	FloorPlan-DWG	Residential	Rodroom	% of room	11 16	99% 11.09
	κ <i>ι</i>		RESIDEIILIAI	Bedroom	Area m2 % of room	11.16	11.09
	R8	FloorPlan-DWG	Posidontial	Bedroom	% of room Area m2	12 21	99%
	по	FIOU PIAII-DWG	Residential	Beuroom	Area m2 % of room	12.31	11.83 96%
	R9	FloorPlan-DWG	Peridontial	LD		16.81	
	КЭ		Residential	LD	Area m2 % of room	10.01	16.50 98%
	D10	ElearDian DMC	Posidontial	Dodrogen		10.25	
	R10	FloorPlan-DWG	Residential	Bedroom	Area m2	10.35	10.22
					% of room		99%
			Buil	ding 8			
Ground	R1	FloorPlan-DWG	Residential	Bedroom	Area m2	14.85	14.37
		_			% of room		97%
	R2	FloorPlan-DWG	Residential	Bedroom	Area m2	13.25	13.10
					% of room		99%
	R3	FloorPlan-DWG	Residential	Bedroom	Area m2	13.25	12.43
					% of room		94%
	R4	FloorPlan-DWG	Residential	LD	Area m2	21.66	16.00
					% of room		74%



Floor Ref.	Room Ref.	Room Attribute	Property Type	Room Use.		Room Area	Lit Area Proposed
	R5	FloorPlan-DWG	Residential	LD	Area m2	27.95	27.56
					% of room		99%
	R6	FloorPlan-DWG	Residential	Bedroom	Area m2	10.94	9.76
					% of room		89%
	R7	FloorPlan-DWG	Residential	Bedroom	Area m2	10.50	9.27
					% of room		88%
	R8	FloorPlan-DWG	Residential	Bedroom	Area m2	12.79	11.54
					% of room		90%
First	R1	FloorPlan-DWG	Residential	LKD	Area m2	24.38	24.14
					% of room		99%
	R2	FloorPlan-DWG	Residential	Bedroom	Area m2	10.38	6.25
					% of room		60%
	R3	FloorPlan-DWG	Residential	Bedroom	Area m2	10.05	2.40
					% of room		24%
	R4	FloorPlan-DWG	Residential	LD	Area m2	14.11	6.01
					% of room		43%
	R5	FloorPlan-DWG	Residential	LD	Area m2	17.34	6.11
					% of room		35%
	R6	FloorPlan-DWG	Residential	Bedroom	Area m2	11.49	6.04
					% of room		53%
	R7	FloorPlan-DWG	Residential	Bedroom	Area m2	12.31	5.48
					% of room		45%
	R8	FloorPlan-DWG	Residential	Bedroom	Area m2	11.16	8.47
					% of room		76%
	R9	FloorPlan-DWG	Residential	LKD	Area m2	26.75	24.82
					% of room		93%
	R10	FloorPlan-DWG	Residential	LKD	Area m2	26.75	26.21
					% of room		98%
	R11	FloorPlan-DWG	Residential	Bedroom	Area m2	11.16	10.33
					% of room		93%
	R12	FloorPlan-DWG	Residential	Bedroom	Area m2	12.31	10.22
					% of room		83%
	R13	FloorPlan-DWG	Residential	Bedroom	Area m2	11.49	8.48
					% of room		74%
	R14	FloorPlan-DWG	Residential	LD	Area m2	17.34	11.12
					% of room		64%
	R15	FloorPlan-DWG	Residential	LD	Area m2	14.11	7.86
					% of room		56%
	R16	FloorPlan-DWG	Residential	Bedroom	Area m2	10.05	1.91
					% of room		19%
	R17	FloorPlan-DWG	Residential	Bedroom	Area m2	10.89	8.14
					% of room		75%
	R18	FloorPlan-DWG	Residential	Bedroom	Area m2	10.80	5.74
					% of room		53%
	R19	FloorPlan-DWG	Residential	LKD	Area m2	27.00	25.72
					% of room		95%
Second	R1	FloorPlan-DWG	Residential	LKD	Area m2	26.99	26.97
					% of room		100%
	R2	FloorPlan-DWG	Residential	Bedroom	Area m2	10.80	6.61
					% of room		61%
	R3	FloorPlan-DWG	Residential	Bedroom	Area m2	10.89	9.20
					% of room		84%
	R4	FloorPlan-DWG	Residential	Bedroom	Area m2	10.05	2.50
					% of room		25%
	R5	FloorPlan-DWG	Residential	LD	Area m2	14.11	7.53
					% of room		53%
	R6	FloorPlan-DWG	Residential	LD	Area m2	17.34	7.94



Floor Ref.	Room Ref.	Room Attribute	Property Type	Room Use.		Room Area	Lit Area Proposed
					% of room		46%
	R7	FloorPlan-DWG	Residential	Bedroom	Area m2	11.49	7.35
					% of room		64%
	R8	FloorPlan-DWG	Residential	Bedroom	Area m2	12.31	6.72
					% of room		55%
	R9	FloorPlan-DWG	Residential	Bedroom	Area m2	11.16	9.17
					% of room		82%
	R10	FloorPlan-DWG	Residential	LKD	Area m2	26.75	25.44
					% of room		95%
	R11	FloorPlan-DWG	Residential	LKD	Area m2	26.75	26.55
					% of room		99%
	R12	FloorPlan-DWG	Residential	Bedroom	Area m2	11.16	10.35
					% of room		93%
	R13	FloorPlan-DWG	Residential	Bedroom	Area m2	12.31	10.58
					% of room		86%
	R14	FloorPlan-DWG	Residential	Bedroom	Area m2	11.49	8.81
					% of room		77%
	R15	FloorPlan-DWG	Residential	LD	Area m2	17.34	11.76
					% of room		68%
	R16	FloorPlan-DWG	Residential	LD	Area m2	14.11	8.32
					% of room		59%
	R17	FloorPlan-DWG	Residential	Bedroom	Area m2	10.05	2.67
					% of room		27%
	R18	FloorPlan-DWG	Residential	Bedroom	Area m2	10.89	8.31
					% of room		76%
	R19	FloorPlan-DWG	Residential	Bedroom	Area m2	10.80	5.95
					% of room		55%
	R20	FloorPlan-DWG	Residential	LKD	Area m2	26.99	25.87
					% of room		96%
Third	R1	FloorPlan-DWG	Residential	LKD	Area m2	26.99	26.99
					% of room		100%
	R2	FloorPlan-DWG	Residential	Bedroom	Area m2	10.80	6.87
					% of room		64%
	R3	FloorPlan-DWG	Residential	Bedroom	Area m2	10.89	9.30
					% of room		85%
	R4	FloorPlan-DWG	Residential	Bedroom	Area m2	10.05	3.43
					% of room		34%
	R5	FloorPlan-DWG	Residential	LD	Area m2	14.11	8.99
					% of room		64%
	R6	FloorPlan-DWG	Residential	LD	Area m2	17.34	10.34
					% of room		60%
	R7	FloorPlan-DWG	Residential	Bedroom	Area m2	11.49	8.36
					% of room		73%
	R8	FloorPlan-DWG	Residential	Bedroom	Area m2	12.31	8.71
					% of room		71%
	R9	FloorPlan-DWG	Residential	Bedroom	Area m2	11.16	9.73
					% of room		87%
	R10	FloorPlan-DWG	Residential	LKD	Area m2	26.75	25.68
					% of room		96%
	R11	FloorPlan-DWG	Residential	LKD	Area m2	26.75	26.55
					% of room		99%
	R12	FloorPlan-DWG	Residential	Bedroom	Area m2	11.16	10.36
					% of room		93%
	R13	FloorPlan-DWG	Residential	Bedroom	Area m2	12.31	11.71
					% of room		95%
	R14	FloorPlan-DWG	Residential	Bedroom	Area m2	11.49	10.03



Floor Ref.	Room Ref.	Room Attribute	Property Type	Room Use.		Room Area	Lit Area Proposed
	R15	FloorPlan-DWG	Residential	LD	Area m2	17.34	13.06
					% of room		75%
	R16	FloorPlan-DWG	Residential	LD	Area m2	14.11	9.76
					% of room		69%
	R17	FloorPlan-DWG	Residential	Bedroom	Area m2	10.05	5.16
					% of room		51%
	R18	FloorPlan-DWG	Residential	Bedroom	Area m2	10.89	9.17
					% of room		84%
	R19	FloorPlan-DWG	Residential	Bedroom	Area m2	10.80	6.16
					% of room		57%
	R20	FloorPlan-DWG	Residential	LKD	Area m2	26.99	26.84
					% of room		99%
Fourth	R1	FloorPlan-DWG	Residential	LKD	Area m2	26.99	27.00
					% of room		100%
	R2	FloorPlan-DWG	Residential	Bedroom	Area m2	10.80	7.05
					% of room		65%
	R3	FloorPlan-DWG	Residential	Bedroom	Area m2	10.89	9.59
					% of room		88%
	R4	FloorPlan-DWG	Residential	Bedroom	Area m2	10.05	4.87
	25		S		% of room		48%
	R5	FloorPlan-DWG	Residential	LD	Area m2	14.11	10.55
	D.C.		D	15	% of room	47.04	75%
	R6	FloorPlan-DWG	Residential	LD	Area m2	17.34	12.31
	07		Decidential	Dedreere	% of room	11 40	71%
	R7	FloorPlan-DWG	Residential	Bedroom	Area m2	11.49	9.13
	DO		Decidential	Dedreem	% of room	12.21	79%
	R8	FloorPlan-DWG	Residential	Bedroom	Area m2 % of room	12.31	9.29 75%
	R9	FloorPlan-DWG	Residential	Bedroom	Area m2	11.16	10.03
	13		Residential	Beuroom	% of room	11.10	90%
	R10	FloorPlan-DWG	Residential	LKD	Area m2	26.75	25.80
	NIO		Residential	LKD	% of room	20.75	96%
	R11	FloorPlan-DWG	Residential	LKD	Area m2	26.75	26.58
	NII -		Residential	ERD	% of room	20.75	99%
	R12	FloorPlan-DWG	Residential	Bedroom	Area m2	11.16	10.35
				200.0011	% of room	11110	93%
	R13	FloorPlan-DWG	Residential	Bedroom	Area m2	12.31	11.75
	_				% of room		95%
	R14	FloorPlan-DWG	Residential	Bedroom	Area m2	11.49	10.44
					% of room		91%
	R15	FloorPlan-DWG	Residential	LD	Area m2	17.34	17.22
					% of room		99%
	R16	FloorPlan-DWG	Residential	LD	Area m2	14.11	13.96
					% of room		99%
	R17	FloorPlan-DWG	Residential	Bedroom	Area m2	10.05	7.16
					% of room		71%
	R18	FloorPlan-DWG	Residential	Bedroom	Area m2	10.89	10.05
					% of room		92%
	R19	FloorPlan-DWG	Residential	Bedroom	Area m2	10.80	6.23
					% of room		58%
	R20	FloorPlan-DWG	Residential	LKD	Area m2	26.99	26.91
					% of room		100%
Fifth	R1	FloorPlan-DWG	Residential	Bedroom	Area m2	10.35	10.21
					% of room		99%
	R2	FloorPlan-DWG	Residential	LD	Area m2	16.81	15.14
					% of room		90%
	R3	FloorPlan-DWG	Residential	Bedroom	Area m2	12.31	8.53



Floor Ref.	Room Ref.	Room Attribute	Property Type	Room Use.		Room Area	Lit Area Proposed
					% of room	71100	69%
	R4	FloorPlan-DWG	Residential	Bedroom	Area m2	11.16	10.85
			Residential	Dearboin	% of room	11.10	97%
	R5	FloorPlan-DWG	Residential	LKD	Area m2	26.75	26.41
	No		Residential	LILD	% of room	20.75	99%
	R6	FloorPlan-DWG	Residential	LKD	Area m2	26.75	26.37
	no		Residential	LILD	% of room	20.75	99%
	R7	FloorPlan-DWG	Residential	Bedroom	Area m2	11.16	11.08
					% of room		99%
	R8	FloorPlan-DWG	Residential	Bedroom	Area m2	12.31	11.82
					% of room		96%
	R9	FloorPlan-DWG	Residential	LD	Area m2	16.81	16.50
					% of room		98%
	R10	FloorPlan-DWG	Residential	Bedroom	Area m2	10.35	10.22
					% of room		99%
Sixth	R1	FloorPlan-DWG	Residential	Bedroom	Area m2	10.35	10.21
					% of room		99%
	R2	FloorPlan-DWG	Residential	LD	Area m2	16.81	16.51
					% of room		98%
	R3	FloorPlan-DWG	Residential	Bedroom	Area m2	12.31	11.66
					% of room		95%
	R4	FloorPlan-DWG	Residential	Bedroom	Area m2	11.16	11.09
					% of room		99%
	R5	FloorPlan-DWG	Residential	LKD	Area m2	26.75	26.56
					% of room		99%
	R6	FloorPlan-DWG	Residential	LKD	Area m2	26.75	26.38
					% of room		99%
	R7	FloorPlan-DWG	Residential	Bedroom	Area m2	11.16	11.08
					% of room		99%
	R8	FloorPlan-DWG	Residential	Bedroom	Area m2	12.31	11.82
					% of room		96%
	R9	FloorPlan-DWG	Residential	LD	Area m2	16.81	16.50
					% of room		98%
	R10	FloorPlan-DWG	Residential	Bedroom	Area m2	10.35	10.22
					% of room		99%
Seventh	R1	FloorPlan-DWG	Residential	Bedroom	Area m2	10.35	10.21
					% of room		99%
	R2	FloorPlan-DWG	Residential	LD	Area m2	16.81	16.51
					% of room		98%
	R3	FloorPlan-DWG	Residential	Bedroom	Area m2	12.31	11.66
					% of room		95%
	R4	FloorPlan-DWG	Residential	Bedroom	Area m2	11.16	11.09
					% of room		99%
	R5	FloorPlan-DWG	Residential	LKD	Area m2	26.75	26.69
					% of room		100%
	R6	FloorPlan-DWG	Residential	LKD	Area m2	26.75	26.37
	67		Desid 11	Ded	% of room	11 10	99%
	R7	FloorPlan-DWG	Residential	Bedroom	Area m2	11.16	11.07
	50		Decidential	Destre	% of room	12.24	99%
	R8	FloorPlan-DWG	Residential	Bedroom	Area m2	12.31	11.82
	D 0		Desidential	15	% of room	16.94	96%
	R9	FloorPlan-DWG	Residential	LD	Area m2	16.81	16.50
	D 40		Desidential	D a d	% of room	10.25	98%
	R10	FloorPlan-DWG	Residential	Bedroom	Area m2	10.35	10.22
					% of room		99%

Building 9



Floor Ref.	Room Ref.	Room Attribute	Property Type	Room Use.		Room Area	Lit Area Proposed
Ground	R1	FloorPlan-DWG	Residential	LKD	Area m2	22.03	24.97
					% of room		113%
	R2	FloorPlan-DWG	Residential	Bedroom	Area m2	13.95	10.04
					% of room		72%
	R3	FloorPlan-DWG	Residential	LKD	Area m2	24.78	24.60
					% of room		99%
	R4	FloorPlan-DWG	Residential	Bedroom	Area m2	7.20	6.79
					% of room		94%
	R5	FloorPlan-DWG	Residential	Bedroom	Area m2	10.38	9.72
					% of room		94%
	R6	FloorPlan-DWG	Residential	LD	Area m2	22.36	22.35
					% of room		100%
	R7	FloorPlan-DWG	Residential	Bedroom	Area m2	7.29	6.79
					% of room		93%
	R8	FloorPlan-DWG	Residential	Bedroom	Area m2	10.50	9.93
					% of room		95%
	R9	FloorPlan-DWG	Residential	Bedroom	Area m2	12.79	12.05
					% of room		94%
First	R1	FloorPlan-DWG	Residential	LD	Area m2	22.03	20.83
					% of room		95%
	R2	FloorPlan-DWG	Residential	Bedroom	Area m2	13.95	11.46
					% of room		82%
	R3	FloorPlan-DWG	Residential	Bedroom	Area m2	24.77	24.74
					% of room		100%
	R4	FloorPlan-DWG	Residential	Bedroom	Area m2	7.20	6.79
					% of room		94%
	R5	FloorPlan-DWG	Residential	Bedroom	Area m2	10.38	9.71
					% of room		94%
	R6	FloorPlan-DWG	Residential	LD	Area m2	22.36	22.35
					% of room		100%
	R7	FloorPlan-DWG	Residential	Bedroom	Area m2	7.29	6.79
					% of room		93%
	R8	FloorPlan-DWG	Residential	Bedroom	Area m2	10.50	9.92
					% of room		94%
	R9	FloorPlan-DWG	Residential	Bedroom	Area m2	12.79	12.02
					% of room		94%
Second	R1	FloorPlan-DWG	Residential	LD	Area m2	22.03	21.84
					% of room		99%
	R2	FloorPlan-DWG	Residential	Bedroom	Area m2	13.95	12.61
					% of room		90%
	R3	FloorPlan-DWG	Residential	LKD	Area m2	24.78	24.77
					% of room		100%
	R4	FloorPlan-DWG	Residential	Bedroom	Area m2	7.20	6.77
					% of room		94%
	R5	FloorPlan-DWG	Residential	Bedroom	Area m2	10.38	9.71
					% of room		94%
	R6	FloorPlan-DWG	Residential	LD	Area m2	22.36	22.35
					% of room		100%
	R7	FloorPlan-DWG	Residential	Bedroom	Area m2	7.29	6.79
					% of room		93%
	R8	FloorPlan-DWG	Residential	Bedroom	Area m2	10.50	9.92
					% of room		94%
	R9	FloorPlan-DWG	Residential	Bedroom	Area m2	12.79	12.05
					% of room		94%
Third	R1	FloorPlan-DWG	Residential	LD	Area m2	22.03	21.85
					% of room		99%

Project Name: Hillingdon Gateway

Room Ref.

Floor Ref.

Project No.: Release 05 Report Title: Daylight Distribution Analysis - Proposed Scheme (25th September 2019) Date of Analysis: 30/09/2019



	R2	FloorPlan-DWG	Residential	Bedroom	Area m2	13.95	13.04
					% of room		94%
	R3	FloorPlan-DWG	Residential	LKD	Area m2	24.78	24.77
					% of room		100%
	R4	FloorPlan-DWG	Residential	Bedroom	Area m2	7.20	6.78
					% of room		94%
	R5	FloorPlan-DWG	Residential	Bedroom	Area m2	10.38	9.71
					% of room		94%
	R6	FloorPlan-DWG	Residential	LD	Area m2	22.36	22.35
					% of room		100%
	R7	FloorPlan-DWG	Residential	Bedroom	Area m2	7.29	6.79
					% of room		93%
	R8	FloorPlan-DWG	Residential	Bedroom	Area m2	10.50	9.92
	-				% of room		94%
	R9	FloorPlan-DWG	Residential	Bedroom	Area m2	12.79	12.05
					% of room		94%
Fourth	R1	FloorPlan-DWG	Residential	LD	Area m2	22.03	21.85
					% of room		99%
	R2	FloorPlan-DWG	Residential	Bedroom	Area m2	13.95	13.03
				200.00	% of room	20.00	93%
	R3	FloorPlan-DWG	Residential	LKD	Area m2	24.78	24.77
	113		Residential	ERB	% of room	21.70	100%
	R4	FloorPlan-DWG	Residential	Bedroom	Area m2	7.20	6.78
	114		Residentia	Bearboin	% of room	7.20	94%
	R5	FloorPlan-DWG	Residential	Bedroom	Area m2	10.38	9.71
	113		Residential	Bearboin	% of room	10.50	94%
	R6	FloorPlan-DWG	Residential	LD	Area m2	22.36	22.35
	ΝŬ	FIOUFIAII-DWG	Residential	LD	% of room	22.50	100%
	R7	FloorPlan-DWG	Residential	Bedroom	Area m2	7.29	6.79
	117		Residential	Bearboin	% of room	1.25	93%
	R8	FloorPlan-DWG	Residential	Bedroom	Area m2	10.50	9.92
	no	FIOUFIAII-DWG	Residential	Beuroom	% of room	10.50	94%
	R9	FloorPlan-DWG	Decidential	Podroom	Area m2	12.79	
	К9	FIOOIPIdII-DWG	Residential	Bedroom	% of room	12.79	12.05 94%
					76 0T T00TT		5470
			Build	ling 10			
Ground	R1	FloorPlan-DWG	Residential	LKD	Area m2	28.23	27.46
					% of room		97%
	R2	FloorPlan-DWG	Residential	LKD	Area m2	28.23	27.93
					% of room		99%
	R3	FloorPlan-DWG	Residential	Bedroom	Area m2	8.89	5.08
					% of room		57%
	R4	FloorPlan-DWG	Residential	Bedroom	Area m2	10.81	7.40
				200.00	% of room	10.01	68%
	R5	FloorPlan-DWG	Residential	Bedroom	Area m2	12.37	10.69
	113		Residential	Bearboin	% of room	12.57	86%
	R6	FloorPlan-DWG	Residential	Bedroom	Area m2	12.37	10.51
				200100111	% of room	,	85%
	R7	FloorPlan-DWG	Residential	Bedroom	Area m2	10.81	5.95
			neonaennun	Dearboin	% of room	10.01	55%
	R8	FloorPlan-DWG	Residential	Bedroom	Area m2	8.89	3.32
	10		nesiaentiai	Dearoon	% of room	0.05	37%
	R9	FloorPlan-DWG	Residential	LKD	Area m2	28.23	25.40
	1.5		Residential		% of room	20.20	90%
	R10	FloorPlan-DWG	Residential	LKD	Area m2	28.23	26.02
	N10		Residential		% of room	20.20	92%
I					/0 01100111		J Z /0



Lit Area

Proposed

Project Name: Hillingdon Gateway

Room Ref.

Floor Ref.

Project No.: Release 05 Report Title: Daylight Distribution Analysis - Proposed Scheme (25th September 2019) Date of Analysis: 30/09/2019



	R11	FloorPlan-DWG	Residential	Bedroom	Area m2	8.89	5.48
					% of room		62%
	R12	FloorPlan-DWG	Residential	Bedroom	Area m2	10.81	6.50
					% of room		60%
	R13	FloorPlan-DWG	Residential	Bedroom	Area m2	12.37	8.51
					% of room		69%
	R14	FloorPlan-DWG	Residential	Bedroom	Area m2	11.05	8.65
					% of room		78%
	R15	FloorPlan-DWG	Residential	LD	Area m2	17.40	8.40
					% of room		48%
	R16	FloorPlan-DWG	Residential	LD	Area m2	17.40	10.37
					% of room		60%
	R17	FloorPlan-DWG	Residential	Bedroom	Area m2	11.05	8.93
					% of room		81%
	R18	FloorPlan-DWG	Residential	Bedroom	Area m2	12.37	8.45
					% of room		68%
	R19	FloorPlan-DWG	Residential	Bedroom	Area m2	10.81	6.50
					% of room		60%
	R20	FloorPlan-DWG	Residential	Bedroom	Area m2	8.89	5.48
					% of room		62%
First	R1	FloorPlan-DWG	Residential	LKD	Area m2	28.23	27.46
					% of room		97%
	R2	FloorPlan-DWG	Residential	LKD	Area m2	28.23	27.93
					% of room		99%
	R3	FloorPlan-DWG	Residential	Bedroom	Area m2	8.89	5.43
					% of room		61%
	R4	FloorPlan-DWG	Residential	Bedroom	Area m2	10.81	7.92
					% of room		73%
	R5	FloorPlan-DWG	Residential	Bedroom	Area m2	12.37	11.18
					% of room		90%
	R6	FloorPlan-DWG	Residential	Bedroom	Area m2	13.03	12.10
					% of room		93%
	R7	FloorPlan-DWG	Residential	Bedroom	Area m2	9.17	8.03
					% of room		88%
	R8	FloorPlan-DWG	Residential	LD	Area m2	23.01	22.89
					% of room		99%
	R9	FloorPlan-DWG	Residential	LD	Area m2	23.01	22.88
					% of room		99%
	R10	FloorPlan-DWG	Residential	Bedroom	Area m2	9.17	7.64
					% of room		83%
	R11	FloorPlan-DWG	Residential	Bedroom	Area m2	13.03	11.84
					% of room		91%
	R12	FloorPlan-DWG	Residential	Bedroom	Area m2	12.37	10.51
					% of room		85%
	R13	FloorPlan-DWG	Residential	Bedroom	Area m2	10.81	6.32
					% of room		58%
	R14	FloorPlan-DWG	Residential	Bedroom	Area m2	8.89	3.67
					% of room		41%
	R15	FloorPlan-DWG	Residential	LKD	Area m2	28.23	26.06
					% of room		92%
	R16	FloorPlan-DWG	Residential	LKD	Area m2	28.23	26.44
					% of room		94%
	R17	FloorPlan-DWG	Residential	Bedroom	Area m2	8.89	5.98
					% of room		67%
	R18	FloorPlan-DWG	Residential	Bedroom	Area m2	10.81	7.07
					% of room		65%
	R19	FloorPlan-DWG	Residential	Bedroom	Area m2	12.37	8.99



Lit Area

Proposed



Hoor HeinHoor HeinHoor HeinHoor HeinHoor HeinAreaProposR20FloorPlan-DWGResidentialBedroomArea m211.059.25% of room% of room84%R21FloorPlan-DWGResidentialLDArea m217.409.65% of room% of room55%% of room55%R22FloorPlan-DWGResidentialLDArea m217.4011.46% of room66%823FloorPlan-DWGResidentialBedroomArea m211.4910.28% of room% of room89%824FloorPlan-DWGResidentialBedroomArea m212.378.92% of room% of room72%% of room72%66%72%R25FloorPlan-DWGResidentialBedroomArea m210.817.11% of room% of room66%66%66%66%66%R26FloorPlan-DWGResidentialBedroomArea m28.896.02% of room66%826FloorPlan-DWGResidentialBedroomArea m28.896.02% of room66%826% of room68%68%67%67%67%SecondR1FloorPlan-DWGResidentialLKDArea m228.2327.44% of room97%% of room97%7%7%7%	5
R20FloorPlan-DWGResidentialBedroomArea m211.059.25% of room% of room84%R21FloorPlan-DWGResidentialLDArea m217.409.65% of room% of room55%% of room55%R22FloorPlan-DWGResidentialLDArea m217.4011.46% of room% of room66%66%66%66%R23FloorPlan-DWGResidentialBedroomArea m211.4910.28% of room% of room89%89%89%89%89%89%R24FloorPlan-DWGResidentialBedroomArea m212.378.92% of room72%% of room72%66%66%R25FloorPlan-DWGResidentialBedroomArea m210.817.11% of room66%826FloorPlan-DWGResidentialBedroomArea m28.896.02% of room68%826FloorPlan-DWGResidentialBedroomArea m28.896.02% of room68%602% of room68%68%68%68%SecondR1FloorPlan-DWGResidentialLKDArea m228.2327.46	5
R21FloorPlan-DWGResidentialLDArea m217.409.65% of room% of room55%R22FloorPlan-DWGResidentialLDArea m217.4011.46% of room66%823FloorPlan-DWGResidentialBedroomArea m211.4910.28R23FloorPlan-DWGResidentialBedroomArea m211.4910.28% of room% of room% of room89%R24FloorPlan-DWGResidentialBedroomArea m212.378.92% of room72%% of room72%66%66%R25FloorPlan-DWGResidentialBedroomArea m210.817.11% of room66%66%66%66%66%66%R26FloorPlan-DWGResidentialBedroomArea m28.896.02% of room% of room66%66%66%66%66%SecondR1FloorPlan-DWGResidentialLKDArea m228.2327.46	5
R21FloorPlan-DWGResidentialLDArea m217.409.65% of room% of room55%R22FloorPlan-DWGResidentialLDArea m217.4011.46% of room% of room66%R23FloorPlan-DWGResidentialBedroomArea m211.4910.28% of room% of room% of room89%R24FloorPlan-DWGResidentialBedroomArea m212.378.92% of room% of room72%72%66%72%R25FloorPlan-DWGResidentialBedroomArea m210.817.11% of room% of room66%66%66%66%R26FloorPlan-DWGResidentialBedroomArea m28.896.02% of room% of room66%66%66%66%66%SecondR1FloorPlan-DWGResidentialLKDArea m228.2327.46	5
R22FloorPlan-DWGResidentialLDArea m2 % of room17.4011.46 % % of roomR23FloorPlan-DWGResidentialBedroomArea m2 % of room11.4910.28 % % of roomR24FloorPlan-DWGResidentialBedroomArea m2 % of room12.378.92 % of roomR25FloorPlan-DWGResidentialBedroomArea m2 % of room10.817.11 % of roomR25FloorPlan-DWGResidentialBedroomArea m2 % of room10.817.11 % of roomR26FloorPlan-DWGResidentialBedroomArea m2 % of room8.896.02 % of roomSecondR1FloorPlan-DWGResidentialLKDArea m2 % 28.2327.46	5
R22FloorPlan-DWGResidentialLDArea m217.4011.46% of room% of room66%R23FloorPlan-DWGResidentialBedroomArea m211.4910.22% of room% of room% of room89%R24FloorPlan-DWGResidentialBedroomArea m212.378.92R25FloorPlan-DWGResidentialBedroomArea m210.817.11R25FloorPlan-DWGResidentialBedroomArea m210.817.11% of room66%Area m210.817.1166%R26FloorPlan-DWGResidentialBedroomArea m28.896.02% of room68%60066%66%66%66%SecondR1FloorPlan-DWGResidentialLKDArea m228.2327.46	5
% of room66%R23FloorPlan-DWGResidentialBedroomArea m211.4910.22% of room% of room89%R24FloorPlan-DWGResidentialBedroomArea m212.378.92% of room% of room72%R25FloorPlan-DWGResidentialBedroomArea m210.817.11% of room% of room66%66%66%66%R26FloorPlan-DWGResidentialBedroomArea m28.896.02% of room68%8806.0268%68%68%SecondR1FloorPlan-DWGResidentialLKDArea m228.2327.46	
R24FloorPlan-DWGResidentialBedroomArea m2 % of room12.378.92 % 07 roomR25FloorPlan-DWGResidentialBedroomArea m2 % of room10.817.11 % of roomR26FloorPlan-DWGResidentialBedroomArea m2 % of room8.89 % of room66% 68%SecondR1FloorPlan-DWGResidentialLKDArea m2 % of room28.2327.46	
R24FloorPlan-DWGResidentialBedroomArea m212.378.92% of room72%R25FloorPlan-DWGResidentialBedroomArea m210.817.11% of room% of room66%66%66%66%R26FloorPlan-DWGResidentialBedroomArea m28.896.02% of room68%60068%68%68%SecondR1FloorPlan-DWGResidentialLKDArea m228.2327.46	3
R25FloorPlan-DWGResidentialBedroom% of room72%R25FloorPlan-DWGResidentialBedroomArea m210.817.11% of room% of room66%R26FloorPlan-DWGResidentialBedroomArea m28.896.02% of room% of room68%SecondR1FloorPlan-DWGResidentialLKDArea m228.2327.46	
R25 FloorPlan-DWG Residential Bedroom Area m2 10.81 7.11 % of room % of room 66% R26 FloorPlan-DWG Residential Bedroom Area m2 8.89 6.02 % of room % of room 68% Second R1 FloorPlan-DWG Residential LKD Area m2 28.23 27.46	
R26 FloorPlan-DWG Residential Bedroom % of room 66% R26 FloorPlan-DWG Residential Bedroom Area m2 8.89 6.02 % of room % of room 68% Second R1 FloorPlan-DWG Residential LKD Area m2 28.23 27.46	
R26 FloorPlan-DWG Residential Bedroom Area m2 8.89 6.02 % of room % of room 68% Second R1 FloorPlan-DWG Residential LKD Area m2 28.23 27.46	
Second R1 FloorPlan-DWG Residential LKD Area m2 28.23 27.46	
Second R1 FloorPlan-DWG Residential LKD Area m2 28.23 27.46	
% of room 97%	5
R2 FloorPlan-DWG Residential LKD Area m2 28.23 27.93	3
% of room 99%	
R3 FloorPlan-DWG Residential Bedroom Area m2 8.89 6.23	
% of room 70%	
R4 FloorPlan-DWG Residential Bedroom Area m2 10.81 9.06	
% of room 84%	
R5 FloorPlan-DWG Residential Bedroom Area m2 12.37 11.78	3
% of room 95%	
R6 FloorPlan-DWG Residential Bedroom Area m2 13.03 12.37	7
% of room 95%	
R7 FloorPlan-DWG Residential Bedroom Area m2 9.17 8.86	
% of room 97%	
R8 FloorPlan-DWG Residential LD Area m2 23.01 22.89)
% of room 100%	6
R9 FloorPlan-DWG Residential LD Area m2 23.01 22.88	3
% of room 99%	
R10 FloorPlan-DWG Residential Bedroom Area m2 9.17 8.34	
% of room 91%	
R11 FloorPlan-DWG Residential Bedroom Area m2 13.03 12.07	7
% of room 93%	
R12 FloorPlan-DWG Residential Bedroom Area m2 12.37 10.83	3
% of room 87%	
R13 FloorPlan-DWG Residential Bedroom Area m2 10.81 7.38	
% of room 68%	
R14 FloorPlan-DWG Residential Bedroom Area m2 8.89 4.78	
% of room 54%	
R15 FloorPlan-DWG Residential LKD Area m2 28.23 27.24	
% of room 96%	
R16 FloorPlan-DWG Residential LKD Area m2 28.23 26.68	
% of room 94%	
R17 FloorPlan-DWG Residential Bedroom Area m2 8.89 6.76	
% of room 76%	
R18 FloorPlan-DWG Residential Bedroom Area m2 10.81 7.96	
% of room 74%	
R19 FloorPlan-DWG Residential Bedroom Area m2 12.37 9.78	
% of room 79%	
R20 FloorPlan-DWG Residential Bedroom Area m2 11.05 10.08	
% of room 91%	
R21 FloorPlan-DWG Residential LD Area m2 17.40 11.34	
% of room 65%	



Floor Ref.	Room Ref.	Room Attribute	Property Type	Room Use.		Room Area	Lit Area Proposed
	R22	FloorPlan-DWG	Residential	LD	Area m2	17.40	12.62
					% of room		73%
	R23	FloorPlan-DWG	Residential	Bedroom	Area m2	11.49	11.03
					% of room		96%
	R24	FloorPlan-DWG	Residential	Bedroom	Area m2	12.37	9.67
					% of room		78%
	R25	FloorPlan-DWG	Residential	Bedroom	Area m2	10.81	8.00
					% of room		74%
	R26	FloorPlan-DWG	Residential	Bedroom	Area m2	8.89	6.77
					% of room		76%
Third	R1	FloorPlan-DWG	Residential	LKD	Area m2	28.23	27.47
					% of room		97%
	R2	FloorPlan-DWG	Residential	LKD	Area m2	28.23	27.94
	50		A 11 11	. .	% of room		99%
	R3	FloorPlan-DWG	Residential	Bedroom	Area m2	8.89	8.09
	R4	FloorPlan-DWG	Residential	Bedroom	% of room Area m2	10.81	91% 10.42
	N4	FIOU FIAIT-DWG	Residential	Bediooni	% of room	10.01	96%
	R5	FloorPlan-DWG	Residential	Bedroom	Area m2	12.37	12.35
	113		Residential	bearbonn	% of room	12.57	100%
	R6	FloorPlan-DWG	Residential	Bedroom	Area m2	13.03	12.70
					% of room		97%
	R7	FloorPlan-DWG	Residential	Bedroom	Area m2	9.17	8.93
					% of room		97%
	R8	FloorPlan-DWG	Residential	LD	Area m2	23.01	22.89
					% of room		100%
	R9	FloorPlan-DWG	Residential	LD	Area m2	23.01	22.88
					% of room		99%
	R10	FloorPlan-DWG	Residential	Bedroom	Area m2	9.17	8.93
					% of room		97%
	R11	FloorPlan-DWG	Residential	Bedroom	Area m2	13.03	12.71
	542		D		% of room	40.07	98%
	R12	FloorPlan-DWG	Residential	Bedroom	Area m2 % of room	12.37	11.89 96%
	R13	FloorPlan-DWG	Residential	Bedroom	Area m2	10.81	9.79
	N15		Residential	Bedroom	% of room	10.81	91%
	R14	FloorPlan-DWG	Residential	Bedroom	Area m2	8.89	7.76
			nesidential	bearbonn	% of room	0.05	87%
	R15	FloorPlan-DWG	Residential	LKD	Area m2	28.23	27.39
					% of room		97%
	R16	FloorPlan-DWG	Residential	LKD	Area m2	28.23	27.01
					% of room		96%
	R17	FloorPlan-DWG	Residential	Bedroom	Area m2	8.89	8.09
					% of room		91%
	R18	FloorPlan-DWG	Residential	Bedroom	Area m2	10.81	9.22
	B 40				% of room	42.57	85%
	R19	FloorPlan-DWG	Residential	Bedroom	Area m2	12.37	11.24
	020		Decidential	Dodroom	% of room	11.05	91% 10.76
	R20	FloorPlan-DWG	Residential	Bedroom	Area m2 % of room	11.05	10.76 97%
	R21	FloorPlan-DWG	Residential	LD	% of room Area m2	17.40	97% 14.20
	NZI		Nesidellilla	LD	% of room	17.40	82%
	R22	FloorPlan-DWG	Residential	LD	Area m2	17.40	14.44
					% of room	27.10	83%
	R23	FloorPlan-DWG	Residential	Bedroom	Area m2	11.49	11.33
					% of room		99%
	R24	FloorPlan-DWG	Residential	Bedroom	Area m2	12.37	11.24



Floor Ref.	Room Ref.	Room Attribute	Property Type	Room Use.		Room Area	Lit Area Proposed
					% of room		91%
	R25	FloorPlan-DWG	Residential	Bedroom	Area m2	10.81	9.28
	_				% of room		86%
	R26	FloorPlan-DWG	Residential	Bedroom	Area m2	8.89	8.10
					% of room		91%
Fourth	R1	FloorPlan-DWG	Residential	LKD	Area m2	28.23	27.59
					% of room		98%
	R2	FloorPlan-DWG	Residential	LKD	Area m2	28.23	28.15
					% of room		100%
	R3	FloorPlan-DWG	Residential	Bedroom	Area m2	8.89	8.76
					% of room		98%
	R4	FloorPlan-DWG	Residential	Bedroom	Area m2	10.81	10.49
					% of room		97%
	R5	FloorPlan-DWG	Residential	Bedroom	Area m2	12.37	12.36
					% of room		100%
	R6	FloorPlan-DWG	Residential	Bedroom	Area m2	13.03	12.74
		_			% of room	_	98%
	R7	FloorPlan-DWG	Residential	Bedroom	Area m2	9.17	8.93
					% of room		97%
	R8	FloorPlan-DWG	Residential	LD	Area m2	23.01	22.90
	50		Devid 11		% of room	22.04	100%
	R9	FloorPlan-DWG	Residential	LD	Area m2	23.01	22.88
	540		D		% of room	0.47	99%
	R10	FloorPlan-DWG	Residential	Bedroom	Area m2	9.17	8.93
	D11		Decidential	Dedreem	% of room	12.02	97%
	R11	FloorPlan-DWG	Residential	Bedroom	Area m2	13.03	12.74
	D10	FloorDian DWC	Residential	Radroom	% of room	10.07	98%
	R12	FloorPlan-DWG	Residential	Bedroom	Area m2 % of room	12.37	12.33 100%
	R13	FloorPlan-DWG	Residential	Bedroom	Area m2	10.81	10.50
	K12	FIOU FIAII-DWG	Residential	Beuroom	% of room	10.81	97%
	R14	FloorPlan-DWG	Residential	Bedroom	Area m2	8.89	8.75
	1(14	Hoom an Dwo	Residential	Bedroom	% of room	0.05	98%
	R15	FloorPlan-DWG	Residential	LKD	Area m2	28.23	28.12
	N10		Residentia	LIND	% of room	20.20	100%
	R16	FloorPlan-DWG	Residential	LKD	Area m2	28.23	27.58
					% of room		98%
	R17	FloorPlan-DWG	Residential	Bedroom	Area m2	8.89	8.71
					% of room	-	98%
	R18	FloorPlan-DWG	Residential	Bedroom	Area m2	10.81	10.33
					% of room		95%
	R19	FloorPlan-DWG	Residential	Bedroom	Area m2	12.37	12.25
					% of room		99%
	R20	FloorPlan-DWG	Residential	Bedroom	Area m2	11.05	10.89
					% of room		99%
	R21	FloorPlan-DWG	Residential	LD	Area m2	17.40	16.66
					% of room		96%
	R22	FloorPlan-DWG	Residential	LD	Area m2	17.40	16.67
					% of room		96%
	R23	FloorPlan-DWG	Residential	Bedroom	Area m2	11.49	11.36
					% of room		99%
	R24	FloorPlan-DWG	Residential	Bedroom	Area m2	12.37	12.22
					% of room		99%
	R25	FloorPlan-DWG	Residential	Bedroom	Area m2	10.81	10.33
					% of room		96%
	R26	FloorPlan-DWG	Residential	Bedroom	Area m2	8.89	8.70
					% of room		98%



Floor Ref.	Room Ref.	Room Attribute	Property Type	Room Use.		Room Area	Lit Area Proposed
Fifth	R1	FloorPlan-DWG	Residential	LKD	Area m2	28.23	28.03
					% of room		99%
	R2	FloorPlan-DWG	Residential	LKD	Area m2	28.23	28.15
					% of room		100%
	R3	FloorPlan-DWG	Residential	Bedroom	Area m2	8.89	8.76
					% of room		98%
	R4	FloorPlan-DWG	Residential	Bedroom	Area m2	10.81	10.49
					% of room		97%
	R5	FloorPlan-DWG	Residential	Bedroom	Area m2	12.37	12.36
					% of room		100%
	R6	FloorPlan-DWG	Residential	Bedroom	Area m2	13.03	12.74
					% of room		98%
	R7	FloorPlan-DWG	Residential	Bedroom	Area m2	9.17	8.93
					% of room		97%
	R8	FloorPlan-DWG	Residential	LD	Area m2	23.01	22.90
					% of room		100%
	R9	FloorPlan-DWG	Residential	LD	Area m2	23.01	22.88
					% of room		99%
	R10	FloorPlan-DWG	Residential	Bedroom	Area m2	9.17	8.93
					% of room		97%
	R11	FloorPlan-DWG	Residential	Bedroom	Area m2	13.03	12.75
					% of room		98%
	R12	FloorPlan-DWG	Residential	Bedroom	Area m2	12.37	12.33
				Dearoonn	% of room	12107	100%
	R13	FloorPlan-DWG	Residential	Bedroom	Area m2	10.81	10.50
	1110		Residentia	Dearboin	% of room	10.01	97%
	R14	FloorPlan-DWG	Residential	Bedroom	Area m2	8.89	8.75
	1114		Residentia	Dedroom	% of room	0.05	98%
	R15	FloorPlan-DWG	Residential	LKD	Area m2	28.23	28.16
	N15		Residentia	ERD	% of room	20.25	100%
	R16	FloorPlan-DWG	Residential	LKD	Area m2	28.23	27.97
	NIO		Residential	LKD	% of room	20.25	99%
	R17	FloorPlan-DWG	Residential	Bedroom	Area m2	8.89	8.76
			Residential	Bedroom	% of room	8.89	98%
	R18	FloorPlan-DWG	Residential	Bedroom	Area m2	10.81	10.49
	K10	FIOU FIAIT-DWG	Residential	Beuroom	% of room	10.81	97%
	P10	FloorPlan DWC	Posidontial	Badroom		12.27	
	R19	FloorPlan-DWG	Residential	Bedroom	Area m2	12.37	12.36
	R20	ElearDian DWC	Posidontial	Podroom	% of room	11.05	100%
	κzu	FloorPlan-DWG	Residential	Bedroom	Area m2 % of room	11.05	10.89 99%
	D71	FloorPlan-DWG	Posidontial		% of room Area m2	17 40	
	R21	FIOU PIAII-DWG	Residential	LD		17.40	17.21 99%
	R22	FloorPlan-DWG	Posidontial	LD	% of room	17 40	
	πZZ	FIOU FIGH-DWG	Residential	LD	Area m2 % of room	17.40	17.21
	000		Decidential	Dodroom	% of room	11 40	99%
	R23	FloorPlan-DWG	Residential	Bedroom	Area m2	11.49	11.36
	024	ElearDian DWC	Posidontial	Podroom	% of room	12 27	99% 12.22
	R24	FloorPlan-DWG	Residential	Bedroom	Area m2	12.37	12.33
	0.25		Desidential	Deductor	% of room	10.84	100%
	R25	FloorPlan-DWG	Residential	Bedroom	Area m2	10.81	10.50
	D 26			D - d	% of room	0.00	97%
	R26	FloorPlan-DWG	Residential	Bedroom	Area m2	8.89	8.75
					% of room		98%
Sixth	R1	FloorPlan-DWG	Residential	LKD	Area m2	26.52	26.41
					% of room		100%
	R2	FloorPlan-DWG	Residential	LD	Area m2	28.67	28.59
					% of room		100%
	R3	FloorPlan-DWG	Residential	Bedroom	Area m2	10.95	10.73



Floor Ref.	Room Ref.	Room Attribute	Property Type	Room Use.		Room Area	Lit Area Proposed
					% of room		98%
	R4	FloorPlan-DWG	Residential	Bedroom	Area m2	10.50	10.46
					% of room		100%
	R5	FloorPlan-DWG	Residential	Bedroom	Area m2	12.79	12.72
					% of room		99%
	R6	FloorPlan-DWG	Residential	Bedroom	Area m2	12.79	12.72
					% of room		99%
	R7	FloorPlan-DWG	Residential	Bedroom	Area m2	10.50	10.46
					% of room		100%
	R8	FloorPlan-DWG	Residential	Bedroom	Area m2	10.94	10.71
					% of room		98%
	R9	FloorPlan-DWG	Residential	LD	Area m2	28.72	28.63
					% of room		100%
	R10	FloorPlan-DWG	Residential	LKD	Area m2	26.52	26.42
					% of room		100%
	R11	FloorPlan-DWG	Residential	Bedroom	Area m2	12.60	12.34
					% of room		98%
	R12	FloorPlan-DWG	Residential	Bedroom	Area m2	11.90	11.49
					% of room		97%
	R13	FloorPlan-DWG	Residential	Bedroom	Area m2	11.90	11.44
					% of room		96%
	R14	FloorPlan-DWG	Residential	Bedroom	Area m2	12.60	12.33
					% of room		98%
Casuad	D 1			ling 11	A	11.40	0.27
Ground	R1	FloorPlan-DWG	Residential	Bedroom	Area m2	11.49	9.37
	50		Desidential		% of room	17 55	82%
	R2	FloorPlan-DWG	Residential	LD	Area m2	17.55	13.38
	52		Desidential	10	% of room	47 55	76%
	R3	FloorPlan-DWG	Residential	LD	Area m2	17.55	13.41
	5.4		D		% of room	44.40	76%
	R4	FloorPlan-DWG	Residential	Bedroom	Area m2	11.49	9.80
	55				% of room	12.24	85%
	R5	FloorPlan-DWG	Residential	Bedroom	Area m2	12.31	6.65
					o/ f		
					% of room		54%
	R6	FloorPlan-DWG	Residential	Bedroom	Area m2	11.16	9.37
	R6				Area m2 % of room		9.37 84%
		FloorPlan-DWG FloorPlan-DWG	Residential Residential	Bedroom LD	Area m2 % of room Area m2	11.16 26.75	9.37 84% 26.15
	R6 R7	FloorPlan-DWG	Residential	LD	Area m2 % of room Area m2 % of room	26.75	9.37 84% 26.15 98%
	R6				Area m2 % of room Area m2 % of room Area m2		9.37 84% 26.15 98% 26.30
	R6 R7 R8	FloorPlan-DWG FloorPlan-DWG	Residential Residential	LD LD	Area m2 % of room Area m2 % of room Area m2 % of room	26.75 26.75	9.37 84% 26.15 98% 26.30 98%
	R6 R7	FloorPlan-DWG	Residential	LD	Area m2 % of room Area m2 % of room Area m2 % of room Area m2	26.75	9.37 84% 26.15 98% 26.30 98% 10.00
	R6 R7 R8 R9	FloorPlan-DWG FloorPlan-DWG FloorPlan-DWG	Residential Residential Residential	LD LD Bedroom	Area m2 % of room Area m2 % of room Area m2 % of room Area m2 % of room	26.75 26.75 11.16	9.37 84% 26.15 98% 26.30 98% 10.00 90%
	R6 R7 R8	FloorPlan-DWG FloorPlan-DWG	Residential Residential	LD LD	Area m2 % of room Area m2 % of room Area m2 % of room Area m2 % of room Area m2	26.75 26.75	9.37 84% 26.15 98% 26.30 98% 10.00 90% 9.92
	R6 R7 R8 R9 R10	FloorPlan-DWG FloorPlan-DWG FloorPlan-DWG FloorPlan-DWG	Residential Residential Residential Residential	LD LD Bedroom Bedroom	Area m2 % of room Area m2 % of room Area m2 % of room Area m2 % of room Area m2 % of room	26.75 26.75 11.16 12.31	9.37 84% 26.15 98% 26.30 98% 10.00 90% 9.92 81%
	R6 R7 R8 R9	FloorPlan-DWG FloorPlan-DWG FloorPlan-DWG	Residential Residential Residential	LD LD Bedroom	Area m2 % of room Area m2	26.75 26.75 11.16	9.37 84% 26.15 98% 26.30 98% 10.00 90% 9.92 81% 13.79
	R6 R7 R8 R9 R10	FloorPlan-DWG FloorPlan-DWG FloorPlan-DWG FloorPlan-DWG	Residential Residential Residential Residential	LD LD Bedroom Bedroom	Area m2 % of room Area m2 % of room Area m2 % of room Area m2 % of room Area m2 % of room	26.75 26.75 11.16 12.31	9.37 84% 26.15 98% 26.30 98% 10.00 90% 9.92 81%
	R6 R7 R8 R9 R10	FloorPlan-DWG FloorPlan-DWG FloorPlan-DWG FloorPlan-DWG	Residential Residential Residential Residential	LD LD Bedroom Bedroom	Area m2 % of room Area m2	26.75 26.75 11.16 12.31	9.37 84% 26.15 98% 26.30 98% 10.00 90% 9.92 81% 13.79
	R6 R7 R8 R9 R10 R11 R12	FloorPlan-DWG FloorPlan-DWG FloorPlan-DWG FloorPlan-DWG FloorPlan-DWG	Residential Residential Residential Residential Residential	LD LD Bedroom LD Bedroom	Area m2 % of room Area m2 % of room	26.75 26.75 11.16 12.31 14.87	9.37 84% 26.15 98% 26.30 98% 10.00 90% 9.92 81% 13.79 93%
First	R6 R7 R8 R9 R10 R11	FloorPlan-DWG FloorPlan-DWG FloorPlan-DWG FloorPlan-DWG FloorPlan-DWG	Residential Residential Residential Residential Residential	LD LD Bedroom Bedroom LD	Area m2 % of room Area m2	26.75 26.75 11.16 12.31 14.87	9.37 84% 26.15 98% 26.30 98% 10.00 90% 9.92 81% 13.79 93% 11.51
First	R6 R7 R8 R9 R10 R11 R12	FloorPlan-DWG FloorPlan-DWG FloorPlan-DWG FloorPlan-DWG FloorPlan-DWG FloorPlan-DWG	Residential Residential Residential Residential Residential	LD LD Bedroom LD Bedroom	Area m2 % of room Area m2 % of room	26.75 26.75 11.16 12.31 14.87 11.61	9.37 84% 26.15 98% 26.30 98% 10.00 90% 9.92 81% 13.79 93% 11.51 99%
First	R6 R7 R8 R9 R10 R11 R12	FloorPlan-DWG FloorPlan-DWG FloorPlan-DWG FloorPlan-DWG FloorPlan-DWG FloorPlan-DWG	Residential Residential Residential Residential Residential	LD LD Bedroom LD Bedroom	Area m2 % of room Area m2 % of room	26.75 26.75 11.16 12.31 14.87 11.61	9.37 84% 26.15 98% 26.30 98% 10.00 90% 9.92 81% 13.79 93% 11.51 99% 20.20
First	R6 R7 R8 R9 R10 R11 R12 R1	FloorPlan-DWG FloorPlan-DWG FloorPlan-DWG FloorPlan-DWG FloorPlan-DWG FloorPlan-DWG	Residential Residential Residential Residential Residential Residential	LD LD Bedroom LD Bedroom LD	Area m2 % of room Area m2 % of room	26.75 26.75 11.16 12.31 14.87 11.61 20.43	9.37 84% 26.15 98% 26.30 98% 10.00 90% 9.92 81% 13.79 93% 11.51 99% 20.20 99%
First	R6 R7 R8 R9 R10 R11 R12 R1	FloorPlan-DWG FloorPlan-DWG FloorPlan-DWG FloorPlan-DWG FloorPlan-DWG FloorPlan-DWG	Residential Residential Residential Residential Residential Residential	LD LD Bedroom LD Bedroom LD	Area m2 % of room Area m2	26.75 26.75 11.16 12.31 14.87 11.61 20.43	9.37 84% 26.15 98% 26.30 98% 10.00 90% 9.92 81% 13.79 93% 11.51 99% 20.20 99% 9.67
First	R6 R7 R8 R9 R10 R11 R12 R1 R1 R2	FloorPlan-DWG FloorPlan-DWG FloorPlan-DWG FloorPlan-DWG FloorPlan-DWG FloorPlan-DWG FloorPlan-DWG	Residential Residential Residential Residential Residential Residential Residential	LD LD Bedroom LD Bedroom LD Bedroom	Area m2 % of room Area m2 % of room	26.75 26.75 11.16 12.31 14.87 11.61 20.43 11.16	9.37 84% 26.15 98% 26.30 98% 10.00 90% 9.92 81% 13.79 93% 11.51 99% 20.20 99% 9.67 87%



Floor Ref.	Room Ref.	Room Attribute	Property Type	Room Use.		Room Area	Lit Area Proposed
					% of room		90%
	R5	FloorPlan-DWG	Residential	LD	Area m2	17.34	13.16
					% of room		76%
	R6	FloorPlan-DWG	Residential	LD	Area m2	17.34	11.33
					% of room		65%
	R7	FloorPlan-DWG	Residential	Bedroom	Area m2	11.49	11.05
					% of room		96%
	R8	FloorPlan-DWG	Residential	Bedroom	Area m2	12.31	10.20
					% of room		83%
	R9	FloorPlan-DWG	Residential	Bedroom	Area m2	11.16	10.17
					% of room		91%
	R10	FloorPlan-DWG	Residential	LD	Area m2	20.43	20.43
					% of room		100%
	R11	FloorPlan-DWG	Residential	LD	Area m2	20.43	20.43
					% of room		100%
	R12	FloorPlan-DWG	Residential	Bedroom	Area m2	11.16	10.45
					% of room		94%
	R13	FloorPlan-DWG	Residential	Bedroom	Area m2	12.31	11.36
					% of room		92%
	R14	FloorPlan-DWG	Residential	LD	Area m2	14.87	14.86
					% of room		100%
	R15	FloorPlan-DWG	Residential	Bedroom	Area m2	11.61	11.61
					% of room		100%
	R16	FloorPlan-DWG	Residential	Bedroom	Area m2	11.62	10.84
					% of room		93%
	R17	FloorPlan-DWG	Residential	LD	Area m2	14.88	13.77
					% of room		93%
	R18	FloorPlan-DWG	Residential	Bedroom	Area m2	12.31	10.80
					% of room		88%
	R19	FloorPlan-DWG	Residential	Bedroom	Area m2	11.16	7.12
					% of room		64%
	R20	FloorPlan-DWG	Residential	LD	Area m2	20.43	20.26
					% of room		99%
Second	R1	FloorPlan-DWG	Residential	LD	Area m2	20.43	20.33
					% of room		100%
	R2	FloorPlan-DWG	Residential	Bedroom	Area m2	11.16	10.68
					% of room		96%
	R3	FloorPlan-DWG	Residential	Bedroom	Area m2	12.31	11.14
					% of room		91%
	R4	FloorPlan-DWG	Residential	Bedroom	Area m2	11.49	11.41
					% of room		99%
	R5	FloorPlan-DWG	Residential	LD	Area m2	17.34	13.57
					% of room		78%
	R6	FloorPlan-DWG	Residential	LD	Area m2	17.34	15.36
					% of room		89%
	R7	FloorPlan-DWG	Residential	Bedroom	Area m2	11.49	11.34
					% of room		99%
	R8	FloorPlan-DWG	Residential	Bedroom	Area m2	12.31	11.55
					% of room		94%
	R9	FloorPlan-DWG	Residential	Bedroom	Area m2	11.16	10.86
					% of room		97%
	R10	FloorPlan-DWG	Residential	LD	Area m2	20.43	20.43
					% of room		100%
	R11	FloorPlan-DWG	Residential	LD	Area m2	20.43	20.43
					% of room		100%
	R12	FloorPlan-DWG	Residential	Bedroom	Area m2	11.16	10.82
					% of room		97%



Floor Ref.	Room Ref.	Room Attribute	Property Type	Room Use.		Room Area	Lit Area Proposed
	R13	FloorPlan-DWG	Residential	Bedroom	Area m2	12.31	12.14
					% of room		99%
	R14	FloorPlan-DWG	Residential	LD	Area m2	14.87	14.86
					% of room		100%
	R15	FloorPlan-DWG	Residential	Bedroom	Area m2	11.61	11.61
					% of room		100%
	R16	FloorPlan-DWG	Residential	Bedroom	Area m2	11.62	11.50
					% of room		99%
	R17	FloorPlan-DWG	Residential	LD	Area m2	14.88	14.16
					% of room		95%
	R18	FloorPlan-DWG	Residential	Bedroom	Area m2	12.31	11.57
					% of room		94%
	R19	FloorPlan-DWG	Residential	Bedroom	Area m2	11.16	7.82
				200.000	% of room		70%
	R20	FloorPlan-DWG	Residential	LD	Area m2	20.43	20.25
	1120		Residential	LD	% of room	20.45	99%
Third	R1	FloorPlan-DWG	Residential	LD	Area m2	20.43	20.32
mu	1/1		Residential	LD	% of room	20.45	99%
	R2	FloorPlan-DWG	Residential	Bedroom	Area m2	11.16	10.86
	κz	FIOOI Plati-DWG	Residential	Beuroom		11.10	
	R3	FloorPlan-DWG	Posidontial	Dodroom	% of room	17 71	97% 12.20
	К3	FIOOPPian-DWG	Residential	Bedroom	Area m2	12.31	12.20
	5.4		B		% of room	11.10	99%
	R4	FloorPlan-DWG	Residential	Bedroom	Area m2	11.49	11.36
					% of room		99%
	R5	FloorPlan-DWG	Residential	LD	Area m2	17.34	17.32
					% of room		100%
	R6	FloorPlan-DWG	Residential	LD	Area m2	17.34	17.32
					% of room		100%
	R7	FloorPlan-DWG	Residential	Bedroom	Area m2	11.49	11.37
					% of room		99%
	R8	FloorPlan-DWG	Residential	Bedroom	Area m2	12.31	12.26
					% of room		100%
	R9	FloorPlan-DWG	Residential	Bedroom	Area m2	11.16	10.87
					% of room		97%
	R10	FloorPlan-DWG	Residential	LD	Area m2	20.43	20.43
					% of room		100%
	R11	FloorPlan-DWG	Residential	LD	Area m2	20.43	20.43
					% of room		100%
	R12	FloorPlan-DWG	Residential	Bedroom	Area m2	11.16	10.83
					% of room		97%
	R13	FloorPlan-DWG	Residential	Bedroom	Area m2	12.31	12.14
					% of room		99%
	R14	FloorPlan-DWG	Residential	LD	Area m2	14.87	14.86
					% of room		100%
	R15	FloorPlan-DWG	Residential	Bedroom	Area m2	11.61	11.61
					% of room		100%
	R16	FloorPlan-DWG	Residential	Bedroom	Area m2	11.62	11.52
					% of room		99%
	R17	FloorPlan-DWG	Residential	LD	Area m2	14.88	14.64
					% of room		98%
	R18	FloorPlan-DWG	Residential	Bedroom	Area m2	12.31	11.74
	0			_ 20. 0011	% of room		95%
	R19	FloorPlan-DWG	Residential	Bedroom	Area m2	11.16	8.44
	11.1		Residential	bearooni	% of room	11.10	76%
	R20	FloorPlan-DWG	Residential	LD	Area m2	20.43	20.41
	1120		Residential	LU	% of room	20.43	100%
Fourth	D1	ElearDian DWC	Posidontial	10		20.42	
Fourth	R1	FloorPlan-DWG	Residential	LD	Area m2	20.43	20.43



Floor Ref.	Room Ref.	Room Attribute	Property Type	Room Use.		Room Area	Lit Area Proposed
					% of room		100%
	R2	FloorPlan-DWG	Residential	Bedroom	Area m2	11.16	10.87
					% of room		97%
	R3	FloorPlan-DWG	Residential	Bedroom	Area m2	12.31	12.17
					% of room		99%
	R4	FloorPlan-DWG	Residential	Bedroom	Area m2	11.49	11.46
					% of room		100%
	R5	FloorPlan-DWG	Residential	LD	Area m2	17.34	17.19
					% of room		99%
	R6	FloorPlan-DWG	Residential	Bedroom	Area m2	12.79	12.79
					% of room		100%
	R7	FloorPlan-DWG	Residential	Bedroom	Area m2	10.85	10.68
					% of room		98%
	R8	FloorPlan-DWG	Residential	LKD	Area m2	26.57	26.55
					% of room		100%
	R9	FloorPlan-DWG	Residential	LD	Area m2	18.14	18.11
					% of room		100%
	R10	FloorPlan-DWG	Residential	Bedroom	Area m2	10.51	10.40
					% of room		99%
	R11	FloorPlan-DWG	Residential	Bedroom	Area m2	10.92	10.92
					% of room		100%
	R12	FloorPlan-DWG	Residential	Bedroom	Area m2	11.61	11.59
					% of room		100%
	R13	FloorPlan-DWG	Residential	LD	Area m2	14.87	14.73
					% of room		99%
	R14	FloorPlan-DWG	Residential	Bedroom	Area m2	12.31	11.85
					% of room		96%
	R15	FloorPlan-DWG	Residential	Bedroom	Area m2	11.16	8.97
					% of room		80%
	R16	FloorPlan-DWG	Residential	LD	Area m2	20.43	20.41
					% of room		100%
			Build	ing 12			
Cround	D1			_	Area m2	11.40	11 27
Ground	R1	FloorPlan-DWG	Residential	Bedroom	Area m2	11.49	11.37
	50		Desident 1	15	% of room	47 55	99%
	R2	FloorPlan-DWG	Residential	LD	Area m2	17.55	17.55
	50		Desident 1	15	% of room	47 55	100%
	R3	FloorPlan-DWG	Recidential	LD		17.55	17.55
			Residential	LD	Area m2	17.55	
					% of room		100%
	R4	FloorPlan-DWG	Residential	Bedroom	% of room Area m2	11.49	100% 11.36
	R4	FloorPlan-DWG	Residential	Bedroom	% of room Area m2 % of room	11.49	100% 11.36 99%
					% of room Area m2 % of room Area m2		100% 11.36 99% 12.02
	R4 R5	FloorPlan-DWG FloorPlan-DWG	Residential Residential	Bedroom Bedroom	% of room Area m2 % of room Area m2 % of room	11.49 12.31	100% 11.36 99% 12.02 98%
	R4	FloorPlan-DWG	Residential	Bedroom	% of room Area m2 % of room Area m2 % of room Area m2	11.49	100% 11.36 99% 12.02 98% 10.87
	R4 R5 R6	FloorPlan-DWG FloorPlan-DWG FloorPlan-DWG	Residential Residential Residential	Bedroom Bedroom Bedroom	% of room Area m2 % of room Area m2 % of room Area m2 % of room	11.49 12.31 11.16	100% 11.36 99% 12.02 98% 10.87 97%
	R4 R5	FloorPlan-DWG FloorPlan-DWG	Residential Residential	Bedroom Bedroom	% of room Area m2 % of room Area m2 % of room Area m2 % of room Area m2	11.49 12.31	100% 11.36 99% 12.02 98% 10.87 97% 26.16
	R4 R5 R6 R7	FloorPlan-DWG FloorPlan-DWG FloorPlan-DWG	Residential Residential Residential Residential	Bedroom Bedroom Bedroom	% of room Area m2 % of room Area m2 % of room Area m2 % of room Area m2 % of room	11.49 12.31 11.16	100% 11.36 99% 12.02 98% 10.87 97% 26.16 98%
	R4 R5 R6	FloorPlan-DWG FloorPlan-DWG FloorPlan-DWG	Residential Residential Residential	Bedroom Bedroom Bedroom	% of room Area m2 % of room Area m2 % of room Area m2 % of room Area m2 % of room Area m2	11.49 12.31 11.16	100% 11.36 99% 12.02 98% 10.87 97% 26.16 98% 26.31
	R4 R5 R6 R7	FloorPlan-DWG FloorPlan-DWG FloorPlan-DWG FloorPlan-DWG	Residential Residential Residential Residential	Bedroom Bedroom Bedroom LD	% of room Area m2 % of room Area m2 % of room Area m2 % of room Area m2 % of room	11.49 12.31 11.16 26.75	100% 11.36 99% 12.02 98% 10.87 97% 26.16 98%
	R4 R5 R6 R7	FloorPlan-DWG FloorPlan-DWG FloorPlan-DWG FloorPlan-DWG	Residential Residential Residential Residential	Bedroom Bedroom Bedroom LD	% of room Area m2 % of room Area m2 % of room Area m2 % of room Area m2 % of room Area m2	11.49 12.31 11.16 26.75	100% 11.36 99% 12.02 98% 10.87 97% 26.16 98% 26.31
	R4 R5 R6 R7 R8	FloorPlan-DWG FloorPlan-DWG FloorPlan-DWG FloorPlan-DWG FloorPlan-DWG	Residential Residential Residential Residential Residential	Bedroom Bedroom Bedroom LD LD	% of room Area m2 % of room	11.49 12.31 11.16 26.75 26.75	100% 11.36 99% 12.02 98% 10.87 97% 26.16 98% 26.31 98%
	R4 R5 R6 R7 R8	FloorPlan-DWG FloorPlan-DWG FloorPlan-DWG FloorPlan-DWG FloorPlan-DWG	Residential Residential Residential Residential Residential	Bedroom Bedroom Bedroom LD LD	% of room Area m2 % of room Area m2	11.49 12.31 11.16 26.75 26.75	100% 11.36 99% 12.02 98% 10.87 97% 26.16 98% 26.31 98% 9.44
	R4 R5 R6 R7 R8 R9	FloorPlan-DWG FloorPlan-DWG FloorPlan-DWG FloorPlan-DWG FloorPlan-DWG FloorPlan-DWG	Residential Residential Residential Residential Residential Residential	Bedroom Bedroom LD LD Bedroom	% of room Area m2 % of room	11.49 12.31 11.16 26.75 26.75 11.16	100% 11.36 99% 12.02 98% 10.87 97% 26.16 98% 26.31 98% 9.44 85%
	R4 R5 R6 R7 R8 R9	FloorPlan-DWG FloorPlan-DWG FloorPlan-DWG FloorPlan-DWG FloorPlan-DWG FloorPlan-DWG	Residential Residential Residential Residential Residential Residential	Bedroom Bedroom LD LD Bedroom	% of room Area m2 % of room Area m2	11.49 12.31 11.16 26.75 26.75 11.16	100% 11.36 99% 12.02 98% 10.87 97% 26.16 98% 26.31 98% 9.44 85% 8.25
	R4 R5 R6 R7 R8 R9 R10	FloorPlan-DWG FloorPlan-DWG FloorPlan-DWG FloorPlan-DWG FloorPlan-DWG FloorPlan-DWG	Residential Residential Residential Residential Residential Residential	Bedroom Bedroom LD LD Bedroom Bedroom	% of room Area m2 % of room	11.49 12.31 11.16 26.75 26.75 11.16 12.31	100% 11.36 99% 12.02 98% 10.87 97% 26.16 98% 26.31 98% 9.44 85% 8.25 67%



Floor Ref.	Room Ref.	Room Attribute	Property Type	Room Use.		Room Area	Lit Area Proposed
					% of room		92%
First	R1	FloorPlan-DWG	Residential	LD	Area m2	20.43	20.43
					% of room		100%
	R2	FloorPlan-DWG	Residential	Bedroom	Area m2	11.16	10.87
					% of room		97%
	R3	FloorPlan-DWG	Residential	Bedroom	Area m2	12.31	12.20
					% of room		99%
	R4	FloorPlan-DWG	Residential	Bedroom	Area m2	11.49	11.35
					% of room		99%
	R5	FloorPlan-DWG	Residential	LD	Area m2	17.34	17.34
					% of room		100%
	R6	FloorPlan-DWG	Residential	LD	Area m2	17.34	17.19
					% of room		99%
	R7	FloorPlan-DWG	Residential	Bedroom	Area m2	11.49	11.44
					% of room		100%
	R8	FloorPlan-DWG	Residential	Bedroom	Area m2	12.31	12.25
					% of room		100%
	R9	FloorPlan-DWG	Residential	Bedroom	Area m2	11.16	10.87
					% of room		97%
	R10	FloorPlan-DWG	Residential	LD	Area m2	20.43	20.43
					% of room		100%
	R11	FloorPlan-DWG	Residential	LD	Area m2	20.43	20.43
					% of room		100%
	R12	FloorPlan-DWG	Residential	Bedroom	Area m2	11.16	10.37
					% of room		93%
	R13	FloorPlan-DWG	Residential	Bedroom	Area m2	12.31	9.92
					% of room		81%
	R14	FloorPlan-DWG	Residential	LD	Area m2	14.87	13.16
					% of room		88%
	R15	FloorPlan-DWG	Residential	Bedroom	Area m2	11.61	10.88
					% of room		94%
	R16	FloorPlan-DWG	Residential	Bedroom	Area m2	11.62	10.05
					% of room		87%
	R17	FloorPlan-DWG	Residential	LD	Area m2	14.87	10.88
					% of room		73%
	R18	FloorPlan-DWG	Residential	Bedroom	Area m2	12.31	8.64
					% of room		70%
	R19	FloorPlan-DWG	Residential	Bedroom	Area m2	11.16	9.88
					% of room		89%
	R20	FloorPlan-DWG	Residential	LD	Area m2	20.43	20.15
					% of room		99%
Second	R1	FloorPlan-DWG	Residential	LD	Area m2	20.43	20.43
					% of room		100%
	R2	FloorPlan-DWG	Residential	Bedroom	Area m2	11.16	10.87
					% of room		97%
	R3	FloorPlan-DWG	Residential	Bedroom	Area m2	12.31	12.18
					% of room		99%
	R4	FloorPlan-DWG	Residential	Bedroom	Area m2	11.49	11.44
					% of room		100%
	R5	FloorPlan-DWG	Residential	LD	Area m2	17.34	17.20
					% of room		99%
	R6	FloorPlan-DWG	Residential	LD	Area m2	17.34	17.31
					% of room		100%
	R7	FloorPlan-DWG	Residential	Bedroom	Area m2	11.49	11.37
					% of room		99%
	R8	FloorPlan-DWG	Residential	Bedroom	Area m2	12.31	12.25
					% of room		100%



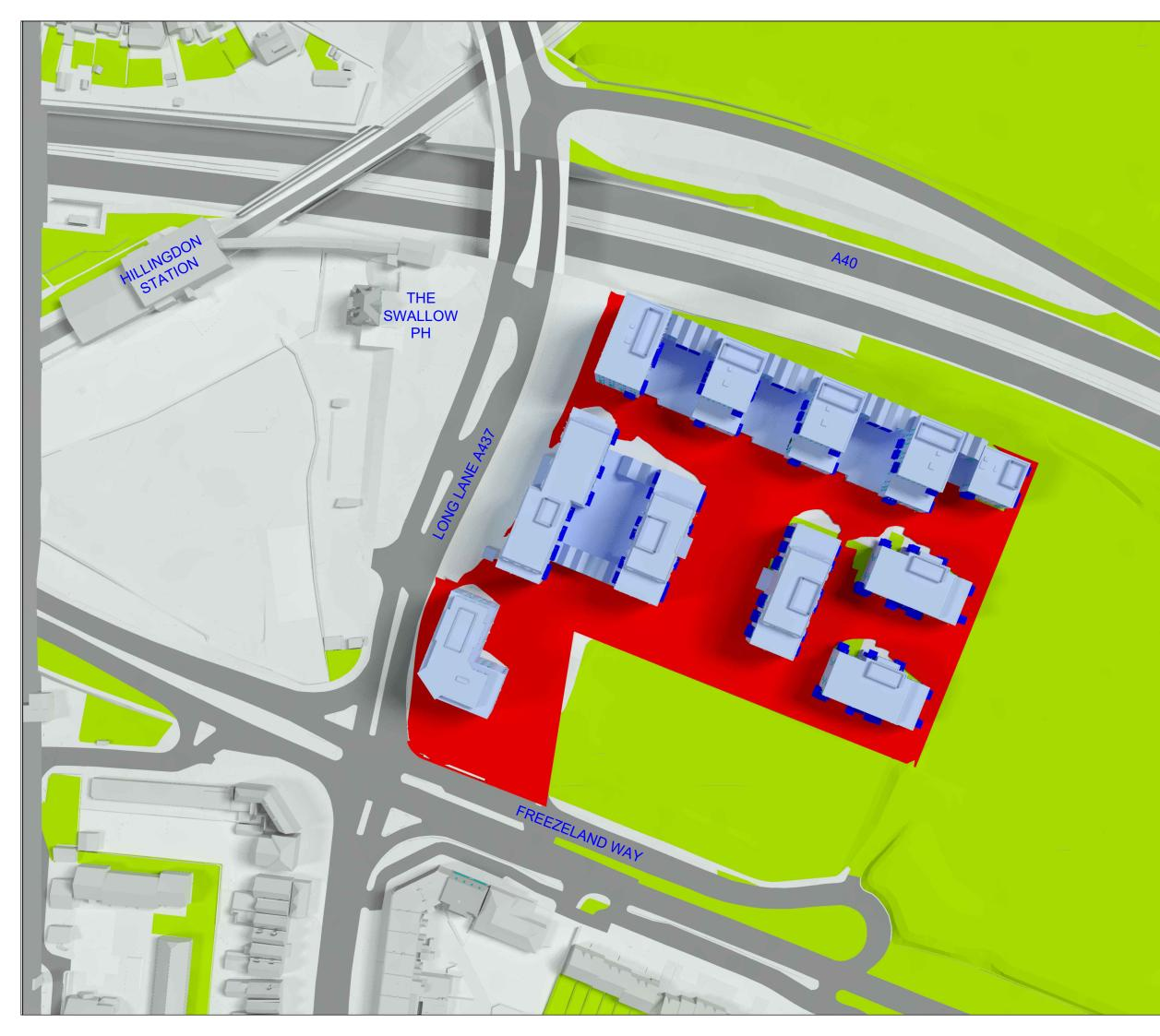
Floor Ref.	Room Ref.	Room Attribute	Property Type	Room Use.		Room Area	Lit Area Proposed
	R9	FloorPlan-DWG	Residential	Bedroom	Area m2	11.16	10.87
					% of room		97%
	R10	FloorPlan-DWG	Residential	LD	Area m2	20.43	20.43
					% of room		100%
	R11	FloorPlan-DWG	Residential	LD	Area m2	20.43	20.43
					% of room		100%
	R12	FloorPlan-DWG	Residential	Bedroom	Area m2	11.16	10.82
					% of room		97%
	R13	FloorPlan-DWG	Residential	Bedroom	Area m2	12.31	11.61
					% of room		94%
	R14	FloorPlan-DWG	Residential	LD	Area m2	14.87	14.16
					% of room		95%
	R15	FloorPlan-DWG	Residential	Bedroom	Area m2	11.61	11.51
					% of room		99%
	R16	FloorPlan-DWG	Residential	Bedroom	Area m2	11.62	11.41
					% of room		98%
	R17	FloorPlan-DWG	Residential	LD	Area m2	14.87	13.26
					% of room		89%
	R18	FloorPlan-DWG	Residential	Bedroom	Area m2	12.31	10.80
					% of room		88%
	R19	FloorPlan-DWG	Residential	Bedroom	Area m2	11.16	10.66
					% of room		96%
	R20	FloorPlan-DWG	Residential	LD	Area m2	20.43	20.41
					% of room		100%
Third	R1	FloorPlan-DWG	Residential	LD	Area m2	20.43	20.43
					% of room		100%
	R2	FloorPlan-DWG	Residential	Bedroom	Area m2	11.16	10.87
					% of room		97%
	R3	FloorPlan-DWG	Residential	Bedroom	Area m2	12.31	12.20
					% of room		99%
	R4	FloorPlan-DWG	Residential	Bedroom	Area m2	11.49	11.35
					% of room		99%
	R5	FloorPlan-DWG	Residential	LD	Area m2	17.34	17.32
	P .C		S		% of room	17.04	100%
	R6	FloorPlan-DWG	Residential	LD	Area m2	17.34	17.31
	57		D		% of room	11.10	100%
	R7	FloorPlan-DWG	Residential	Bedroom	Area m2	11.49	11.37
	DO		Decidential	Dodroom	% of room	10.04	99%
	R8	FloorPlan-DWG	Residential	Bedroom	Area m2 % of room	12.31	12.25
	R9	FloorPlan-DWG	Residential	Podroom	% of room Area m2	11 16	100% 10.87
	КЭ		Residential	Bedroom	% of room	11.16	97%
	R10	FloorPlan-DWG	Residential	LD	Area m2	20.43	20.43
	N10		Residential	20	% of room	20.73	100%
	R11	FloorPlan-DWG	Residential	LD	Area m2	20.43	20.43
	1111		Residentia		% of room	20.70	100%
	R12	FloorPlan-DWG	Residential	Bedroom	Area m2	11.16	10.83
				200.000	% of room		97%
	R13	FloorPlan-DWG	Residential	Bedroom	Area m2	12.31	12.15
				202100111	% of room		99%
	R14	FloorPlan-DWG	Residential	LD	Area m2	14.87	18.67
					% of room		125%
	R15	FloorPlan-DWG	Residential	Bedroom	Area m2	11.61	11.61
					% of room		100%
	R16	FloorPlan-DWG	Residential	Bedroom	Area m2	11.62	11.52
	-				% of room	-	99%
	R17	FloorPlan-DWG	Residential	LD	Area m2	14.87	18.42
I						,	20.12



Floor Ref.	Room Ref.	Room Attribute	Property Type	Room Use.		Room Area	Lit Area Proposed
					% of room		124%
	R18	FloorPlan-DWG	Residential	Bedroom	Area m2	12.31	12.16
					% of room		99%
	R19	FloorPlan-DWG	Residential	Bedroom	Area m2	11.16	10.84
					% of room		97%
	R20	FloorPlan-DWG	Residential	LD	Area m2	20.43	20.41
					% of room		100%
Fourth	R1	FloorPlan-DWG	Residential	LD	Area m2	20.43	20.43
					% of room		100%
	R2	FloorPlan-DWG	Residential	Bedroom	Area m2	11.16	10.88
					% of room		97%
	R3	FloorPlan-DWG	Residential	Bedroom	Area m2	12.31	12.18
					% of room		99%
	R4	FloorPlan-DWG	Residential	Bedroom	Area m2	11.49	11.45
					% of room		100%
	R5	FloorPlan-DWG	Residential	LD	Area m2	17.34	17.19
					% of room		99%
	R6	FloorPlan-DWG	Residential	Bedroom	Area m2	12.79	12.79
					% of room		100%
	R7	FloorPlan-DWG	Residential	Bedroom	Area m2	10.85	10.68
					% of room		98%
	R8	FloorPlan-DWG	Residential	LKD	Area m2	26.57	26.55
					% of room		100%
	R9	FloorPlan-DWG	Residential	LD	Area m2	18.14	18.11
					% of room		100%
	R10	FloorPlan-DWG	Residential	Bedroom	Area m2	10.51	10.40
					% of room		99%
	R11	FloorPlan-DWG	Residential	Bedroom	Area m2	10.92	10.92
					% of room		100%
	R12	FloorPlan-DWG	Residential	Bedroom	Area m2	11.61	11.59
					% of room		100%
	R13	FloorPlan-DWG	Residential	LD	Area m2	14.87	14.85
					% of room		100%
	R14	FloorPlan-DWG	Residential	Bedroom	Area m2	12.31	12.21
					% of room		99%
	R15	FloorPlan-DWG	Residential	Bedroom	Area m2	11.16	10.87
					% of room		97%
	R16	FloorPlan-DWG	Residential	LD	Area m2	20.43	20.42
					% of room		100%



Appendix B





COLLADOCOLLINS ARCHITECTS PROPOSED SCHEME DRAWINGS RECEIVED 25TH SEPTEMBER 2019.

ZMAPPING 3D MASSING MODEL.

ORDNANCE SURVEY SITE PLAN.

SITE PHOTOGRAPHY 23.06.2017.

Key:

Α



Rev: Date: Details:

Address: HILLINGDON GATEWAY FREEZELAND WAY HILLINGDON, UB10 9NX

Title: SUNLIGHT AMENITY ANALYSIS 21ST MARCH

Client:		
Drawn by:	Sc	ale:
GF	1	NTS
Date:	Issue	No:
24/01/2020	01	
Drawing No: 58	Model Relea	ase:

